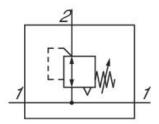
Pressure regulator, Series AS1-RGS-...-DS R412014636

General series information Series AS1

The AVENTICS Series AS1 is a modular, versatile maintenance unit for universal application. This Series offers compact dimensions, is highly efficient, lightweight and easy-to-use. The AVENTICS Series AS guarantees reliability, safety, and efficiency with a simplified assembly and maintenance efforts.





Technical data

Industry Function Parts

Pressure gauge Mounting orientation Regulator type Port Nominal flow Qn Regulation range min. Regulation range max. Working pressure min. Working pressure max Min. ambient temperature Industrial Standard pressure regulator Pressure regulator with continuous pressure supply without pressure gauge Any Diaphragm-type pressure regulator G 1/4 1000 l/min 0.2 bar 4 bar 0.2 bar 12 bar -10 °C



Max. ambient temperature	50 °C
Air supply	left
Activation	Manual
Regulator function	with relieving air exhaust
Regulator type	Can be assembled into blocks
Pressure supply	double
Lock type	not lockable
with continuous pressure supply	with continuous pressure supply
Max. pressure gauge Ø in blocked state	40 mm
Medium	Compressed air
	Neutral gases
Weight	0.206 kg

Material

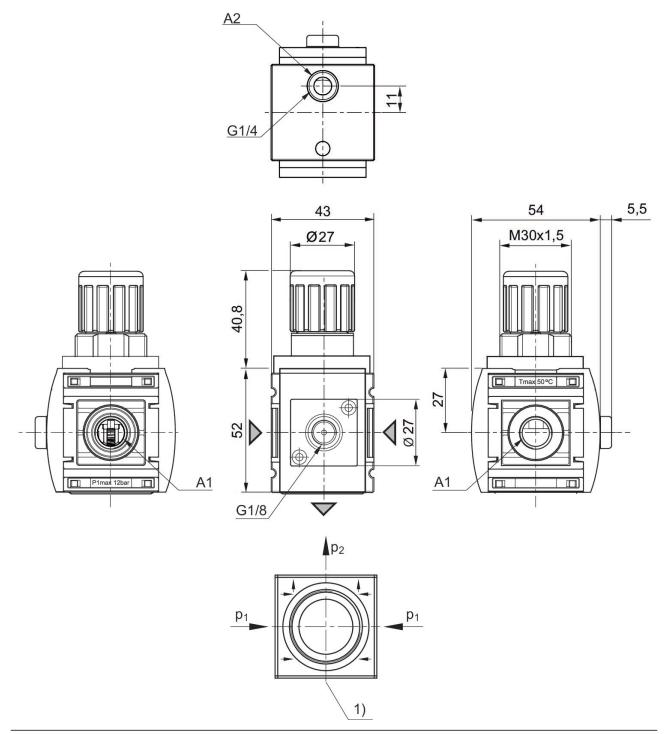
Housing material Material front plate Seal material Part No. Polyamide Acrylonitrile butadiene styrene Acrylonitrile butadiene rubber R412014636

Technical information

The pressure dew point must be at least 15 °C less than ambient and medium temperature and may not exceed 3 °C. Relieving exhaust (≤ 0.3 bar over set pressure) With rear exhaust (>3 bar) Nominal flow Qn with secondary pressure p2 = 6 bar at Δp = 1 bar Order pressure gauge separately



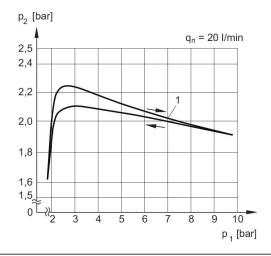
Dimensions in mm



A1 = input A2 = output 1) Pressure gauge connection



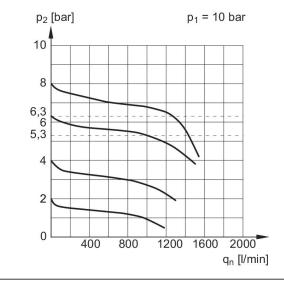
Pressure characteristics curve



p1 = Working pressure p2 = Secondary pressure qn = Nominal flow

1) = Starting point

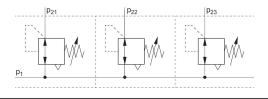
Flow rate characteristic, p2 = 0,05 - 7 bar



p1 = Working pressure p2 = Secondary pressure

qn = Nominal flow

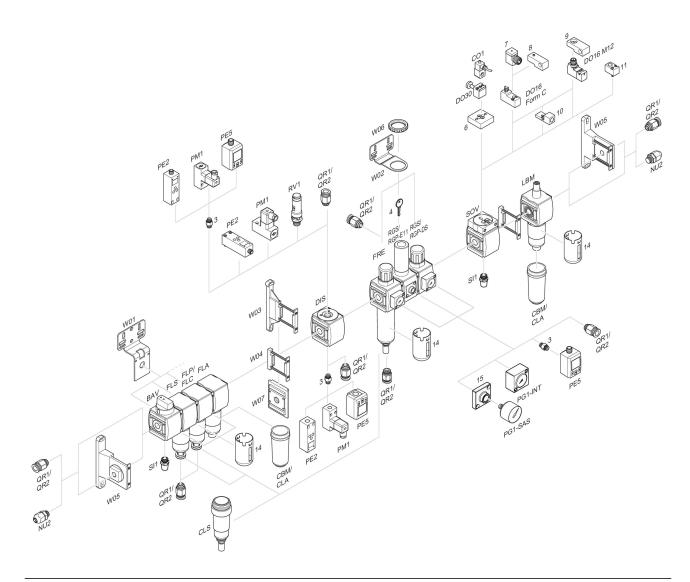
Application example



p1 = Working pressure



Accessories overview



3 = Double nipple 4 = Key for E11 locking 6 = Transition plate DO30 7 = Adapter, Series CON-VP 8 = Mounting aid DO16, form C 9 = Mounting aid DO16, M12 10 = Adapter for external pilot air 11 = Adapter pneumatic operation 14 = Protective guard 15 = Transition plate for assembling a pressure gauge with connection thread G 1/8

