R412006152

Series AS2

The AVENTICS Series AS2 is a modular, versatile maintenance unit for universal application. This Series offers compact dimensions, is highly efficient, lightweight and easy-to-use. The AVENTICS Series AS guarantees reliability, safety, and efficiency with a simplified assembly and maintenance efforts.





Technical data

Industry Industrial

Function Precision pressure regulator
Parts Precision pressure regulator

Mounting orientation Any

Regulator type Diaphragm-type pressure regulator

Port G 3/8

Nominal flow Qn

Z700 I/min

Min. regulation range

Max. regulation range

4 bar

Min. working pressure

Max. working pressure

16 bar

Min. ambient temperature

-10 °C

Max. ambient temperature 50 °C

Activation Mechanical

Regulator function with relieving air exhaust
Regulator type Can be assembled into blocks

Pressure supply single

Lock type for padlocks Max. internal air consumption q_v 2.6 l/min

Precision pressure regulator, Series AS2-RGP

2024-03-19

R412006152

Medium Compressed air

Neutral gases

Weight 0.248 kg

Material

Housing material Polyamide

Material front plate Acrylonitrile butadiene styrene Seal material Acrylonitrile butadiene rubber

Material threaded bushing Die cast zinc Part No. R412006152

Technical information

The pressure dew point must be at least 15 °C less than ambient and medium temperature and may not exceed 3 °C.

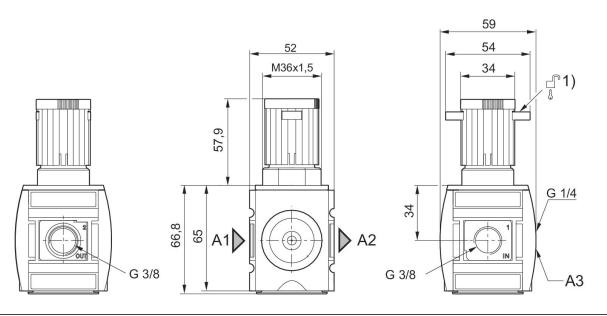
The rear pressure gauge connection on the pressure regulator is closed with a blanking plug, the front connection is open. Depending on the customer application, a second blanking plug may be necessary. Please order separately (see accessories).

Nominal flow Qn with secondary pressure p2 = 6 bar at $\Delta p = 1$ bar

A change in the flow direction (from air supply on the left to air supply on the right) occurs by rotating installation by 180° about the vertical axis. Please see the operating instructions for further details.

Recommended pre-filter: 5 µm Order pressure gauge separately

Dimensions in mm



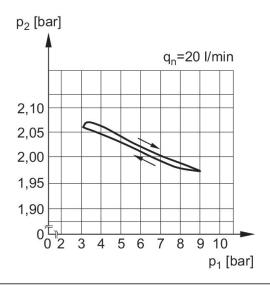
A1 = input

R412006152

A2 = output

A3 = pressure gauge connection

Pressure characteristics curve

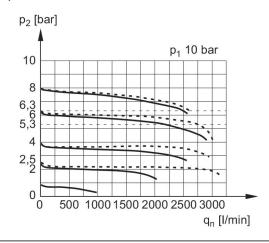


p1 = Working pressure

p2 = Secondary pressure

q = flow rate

Flow rate characteristic (p2: 0,5 - 8 bar)



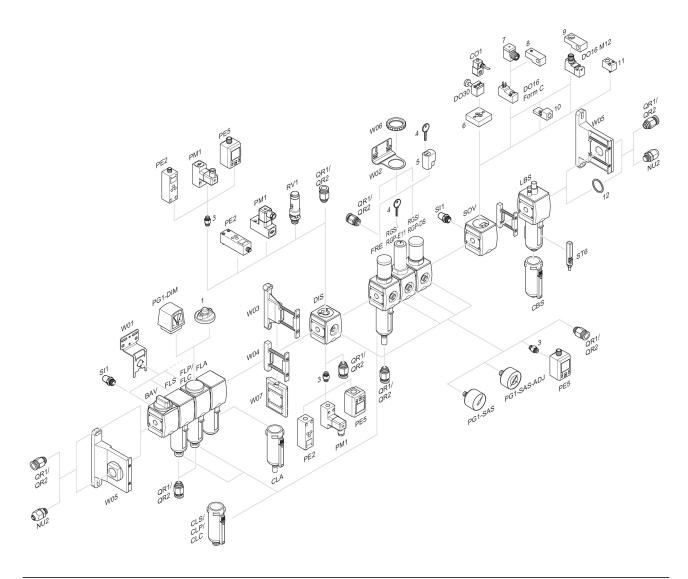
p1 = Working pressure

p2 = Secondary pressure

qn = Nominal flow

¹⁾ Mounting option for padlocks, max. shackle Ø 8

Accessories overview



^{1 =} contamination display 3 = Double nipple 4 = Key for E11 locking 5 = mortise lock 6 = Transition plate DO30 7 = Adapter, Series CON-VP 8 = Mounting aid DO16, form C 9 = Mounting aid DO16, M12 10 = Adapter for external pilot air 11 = Adapter pneumatic operation 12 = Sealing ring