#### R412006115

#### **Series AS2**

The AVENTICS Series AS2 is a modular, versatile maintenance unit for universal application. This Series offers compact dimensions, is highly efficient, lightweight and easy-to-use. The AVENTICS Series AS guarantees reliability, safety, and efficiency with a simplified assembly and maintenance efforts.





#### Technical data

Industry Industrial

**Function** Standard pressure regulator

**Parts** Pressure regulator

Pressure gauge with pressure gauge

Mounting orientation Any

Diaphragm-type pressure regulator Regulator type

Port G 3/8

Nominal flow Qn 2700 I/min Min. regulation range 0.1 bar 2 bar Max. regulation range

0.1 bar Min. working pressure 16 bar Max. working pressure -10 °C Min. ambient temperature

Max. ambient temperature Activation Mechanical

Regulator function with relieving air exhaust

Regulator type Can be assembled into blocks

50 °C

Pressure supply single

for padlocks Lock type

# Pressure regulator, Series AS2-RGS

2024-03-19

R412006115

Medium Compressed air

Neutral gases

Weight 0.32 kg

Material

Housing material Polyamide

Material front plate Acrylonitrile butadiene styrene Seal material Acrylonitrile butadiene rubber

Material threaded bushing Die cast zinc Part No. R412006115

#### Technical information

The pressure dew point must be at least 15 °C less than ambient and medium temperature and may not exceed 3 °C.

The rear pressure gauge connection on the pressure regulator is closed with a blanking plug, the front connection is open. Depending on the customer application, a second blanking plug may be necessary. Please order separately (see accessories).

Nominal flow Qn with secondary pressure p2 = 6 bar at  $\Delta p$  = 1 bar

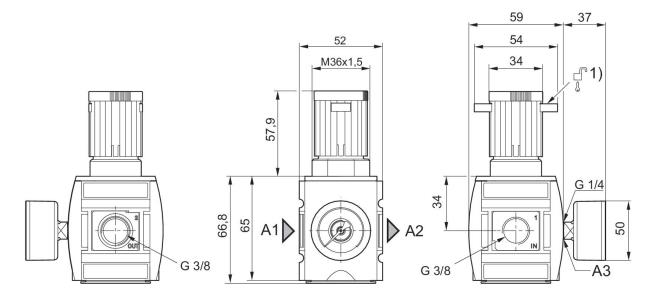
A change in the flow direction (from air supply on the left to air supply on the right) occurs by rotating installation by 180° about the vertical axis. Please see the operating instructions for further details.

Relieving exhaust (≤ 0.3 bar over set pressure)

With rear exhaust (>3 bar)

Pressure gauge enclosed separately

#### Dimensions in mm



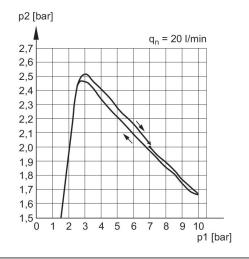
A1 = input

A2 = output

A3 = pressure gauge connection

1) Mounting option for padlocks, max. shackle Ø 8

## Pressure characteristics curve Version with safe rear exhaust in case of drop (removal) of pilot pressure

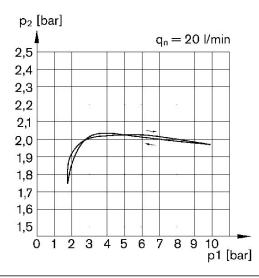


p1 = Working pressure

p2 = Secondary pressure

qn = Nominal flow

# Pressure characteristics curve Standard version

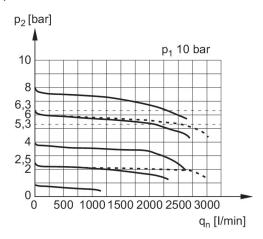


p1 = Working pressure

p2 = Secondary pressure

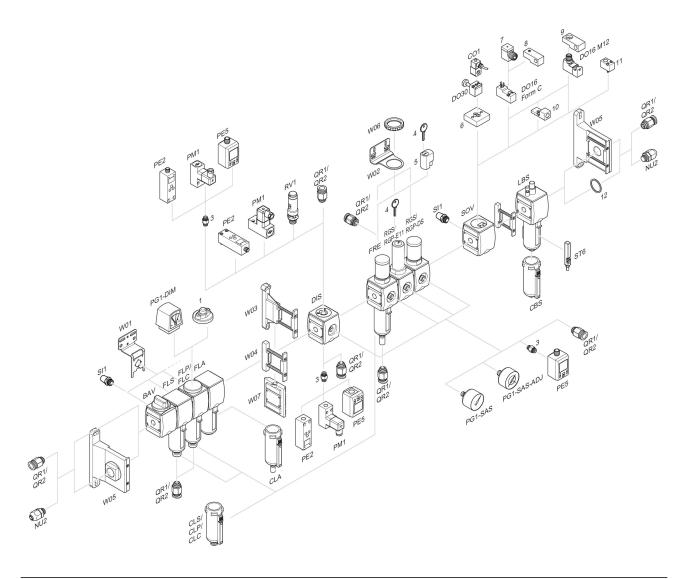
qn = Nominal flow

## Flow rate characteristic (p2: 0,5 - 8 bar)



p1 = Working pressure p2 = Secondary pressure qn = Nominal flow

### Accessories overview



<sup>1 =</sup> contamination display 3 = Double nipple 4 = Key for E11 locking 5 = mortise lock 6 = Transition plate DO30 7 = Adapter, Series CON-VP 8 = Mounting aid DO16, form C 9 = Mounting aid DO16, M12 10 = Adapter for external pilot air 11 = Adapter pneumatic operation 12 = Sealing ring