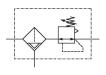
**R412007192** 2024-05-15

## **AVENTICS Series AS3 Air Preparation Units**

The AVENTICS Series AS3 is a modular, versatile maintenance unit for universal application. This Series offers compact dimensions, is highly efficient, lightweight and easy-to-use. The AVENTICS Series AS guarantees reliability, safety, and efficiency with a simplified assembly and maintenance efforts.





#### Technical data

Industry Industrial

Parts Filter pressure regulator

Reservoir reservoir, metal, with inspection glass

Port G 1/2

Nominal flow Qn 5100 I/min

Filter porosity 5 µm

Condensate drain fully automatic, closed without pressure

Pressure gauge without pressure gauge

Min. working pressure

Max. working pressure

1.5 bar

1.6 bar

Min. ambient temperature

1.7 °C

Max. ambient temperature

50 °C

Min. regulation range

1.5 bar

Max. regulation range 8 bar
Lock type for padlocks

Type 1-part

Type Can be assembled into blocks

Pressure supply single Mounting orientation vertical

Series AS3

R412007192 2024-05-15

Regulator type Diaphragm-type pressure regulator

Regulator function with relieving air exhaust

Filter element exchangeable

Filter reservoir volume 49 cm<sup>3</sup> Max. achievable compressed air class acc. to 6 : 7 : -

ISO 8573-1:2010

Medium Compressed air

Neutral gases

Weight 0.85 kg

#### Material

Housing material Polyamide

Seal material Acrylonitrile butadiene rubber Material front plate Acrylonitrile butadiene styrene

Material threaded bushing Die cast zinc Material reservoir Die cast zinc Material filter insert Polyethylene Part No. R412007192

#### Technical information

The pressure dew point must be at least 15 °C less than ambient and medium temperature and may not exceed 3 °C.

A change in the flow direction (from air supply on the left to air supply on the right) occurs by rotating installation by 180° about the vertical axis. Please see the operating instructions for further details.

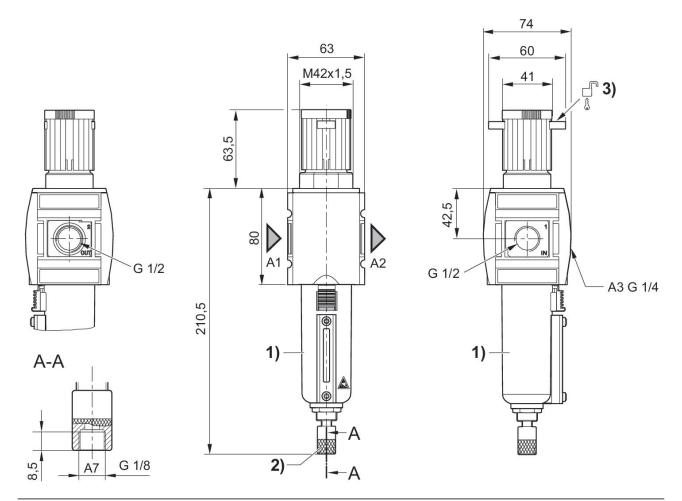
Also suitable for separation of fluid oil or water due to the design.

Nominal flow Qn with secondary pressure p2 = 6 bar at  $\Delta p$  = 1 bar

Order pressure gauge separately

R412007192 2024-05-15

#### Dimensions in mm

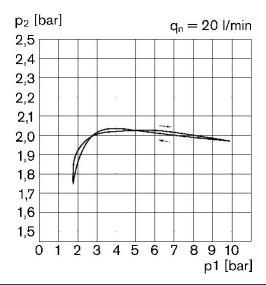


- A1 = input
  A2 = output
  A3 = pressure gauge connection
  A7 = condensate drain

- 1) Metal reservoir with level indicator
  2) Fully automatic condensate drain
  3) Mounting option for padlocks, max. shackle Ø 8

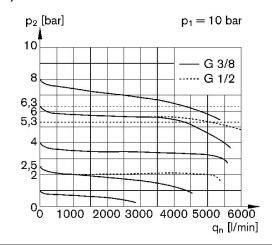
R412007192 2024-05-15

#### Pressure characteristics curve



p1 = Working pressure p2 = Secondary pressure qn = Nominal flow

# Flow rate characteristic (p2: 0,5 - 8 bar)



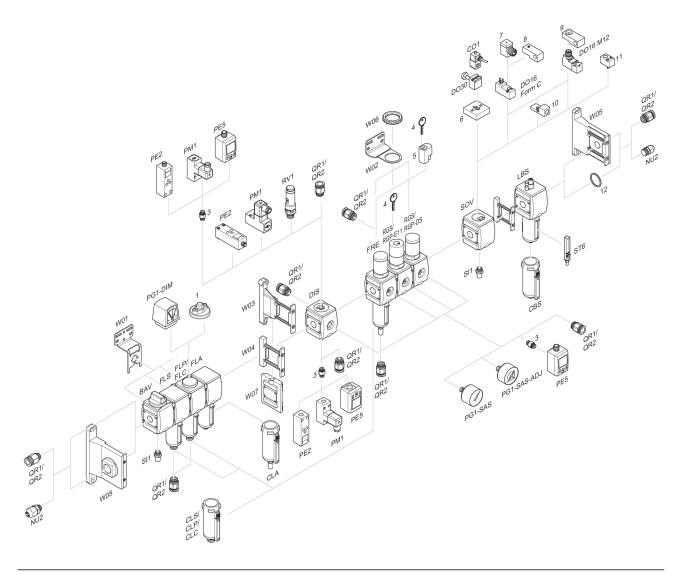
p1 = Working pressure

p2 = Secondary pressure

qn = Nominal flow

R412007192 2024-05-15

#### Accessories overview



1 = contamination display 3 = Double nipple 4 = Key for E11 locking 5 = mortise lock 6 = Transition plate DO30 7 = Adapter, Series CON-VP 8 = Mounting aid DO16, form C 9 = Mounting aid DO16, M12 10 = Adapter for external pilot air 11 = Adapter pneumatic operation 12 = Sealing ring

AVENTICS