Compact cylinder, Series CCI-SC

R452000631

General series information AVENTICS Serie CCI-SC Stopper Compact Cylinders

■ Pneumatic cylinders with reinforced piston rod, featuring high resistance to shocks and radial loads. Typically used in conveyor belts and other special machinery, to allow stopping loads smoothly and safely, up to 90Kg weight. Mounting holes dimensions are compatible with ISO 21287.





Technical data

Industry Industrial

Standards Based on ISO 21287

Piston \varnothing 32 mm Stroke 20 mm Ports G 1/8

Functional principle Single-acting, extended without pressure

Cushioning Elastic cushioning
Magnetic piston Piston with magnet
Cylinder special features Axle pivot version

non-rotating

Pressure for determining piston forces 6,3 bar

Retracting piston force 309 N
Extracting piston force 507 N
Min. ambient temperature -20 °C
Max. ambient temperature 80 °C
Working pressure min. 2 bar
Working pressure max 10 bar



Spring force max. 35 N

Max. permissible radial bearing load 3720 N

Max. permissible radial bearing load F during 570 N

switching operation

Medium Compressed air

Min. medium temperature $-20~^{\circ}\text{C}$ Max. medium temperature $80~^{\circ}\text{C}$ Max. particle size $50~\mu\text{m}$ Oil content of compressed air max. $5~\text{mg/m}^3$

Material

Piston rod Stainless Steel
Material, front cover Aluminum
Cylinder tube Aluminum
End cover Aluminum
Part No. R452000631

Technical information

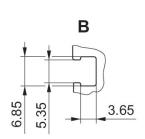
The pressure dew point must be at least 15 °C less than ambient and medium temperature and may not exceed 3 °C.

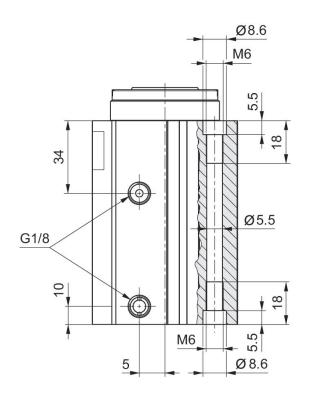
The oil content of compressed air must remain constant during the life cycle.

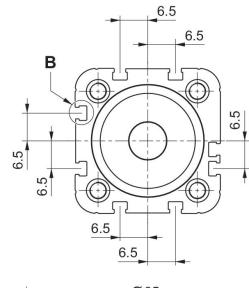
Use only the approved oils from AVENTICS. Further information can be found in the "Technical information" document (available in https://www.emerson.com/en-us/support).

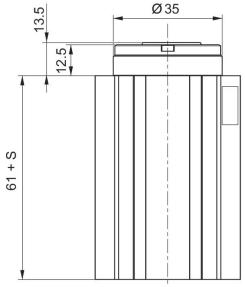


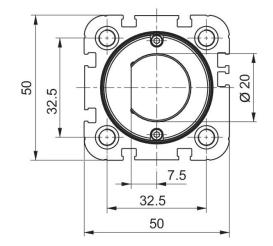
Dimensions in mm







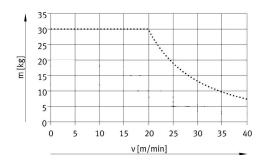




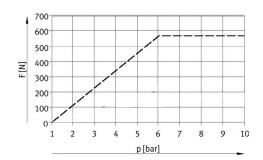
S = stroke



Maximum permissible moving mass depending on the impact speed Ø 32 mm Axle pivot version



Max. permissible radial bearing load F during switching operation Ø 32 mm Axle pivot version





Accessories overview

