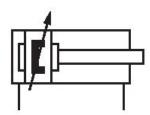
ISO 15552, series CCL-IS

R481609728

General series information AVENTICS Series CCL-IS Standard cylinders (ISO 15552)

- The CCL-IS (Cylinder Clean Line ISO Standard) series cylinders complement the PRA series in the area of hygienic design and meet all requirements for use in the food sector. A special feature is the option to configure the air connections for supply and exhaust on just the base, which increases flexibility when designing the system's tubing concept..
- Optional: through piston rod, dry-run scraper, modular scraper system, lube unit, heat-resistant, especially high corrosion resistance, ATEX





Technical data

Industry Industrial Standards ISO 15552

Type with front lube unit for constant lubrication of the

piston rod 40 mm

200 mm G 1/4

Double-acting

Pneumatic adjustable cushioning

Piston with magnet Industry standard

suitable for use in food processing

High corrosion

single

Front Lube Unit

Piston Ø Stroke Ports

Functional principle

Cushioning

Magnetic piston

Environmental requirements

Piston rod

Cylinder special features



Pressure for determining piston forces 6,3 bar Retracting piston force 665 N 792 N Extracting piston force -20 °C Min. ambient temperature 80 °C Max. ambient temperature 1.5 bar Working pressure min. Working pressure max 10 bar Piston rod thread M12x1,25 19 mm Cushioning length 9 J Cushioning energy 0.99 kg Weight 0 mm stroke Weight +10 mm stroke 0.049 kg Stroke max. 1900 mm

Medium Compressed air

Min. medium temperature $-20~^{\circ}\text{C}$ Max. medium temperature $80~^{\circ}\text{C}$ Max. particle size $50~\mu\text{m}$ Oil content of compressed air min. $0~\text{mg/m}^{3}$ Oil content of compressed air max. $5~\text{mg/m}^{3}$

Material

Piston rod Stainless Steel

Scraper material Polyester

Material tie-rod Stainless Steel
Material, front cover Aluminum
Cylinder tube Aluminum
End cover Aluminum
Part No. R481609728

Technical information

Further options can be generated in the Internet configurator.

The following operating instructions can be found in the Media Center: R412019487

To maximize service life of the lube unit, refill the grease manually at recommended intervals.

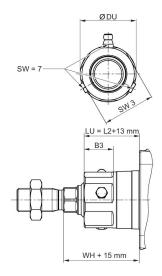
Normal ambient conditions: 2x/year

Weekly cleaning of cylinder/system: 1x/month Daily cleaning of cylinder/system: 1x/week

The pressure dew point must be at least 15 °C less than ambient and medium temperature and may not exceed 3 °C.

Dimensions

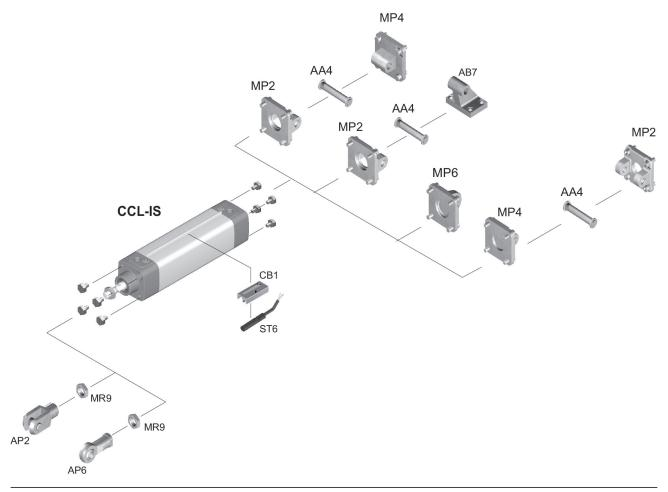




Piston Ø	B3	Ø DU	LU	L2	SW3	WH
32	6	27.5	29.25	16.25	24	26 ±1.4
40	20	34	31.25	18.25	30	30 ±1.4
50	20	38.5	38	25	36	37 ±1.4
63	20	38.5	38	25	36	37 ±1.8
80	21	44	46	33	41	46 ±1.8
100	21	44	49	36	41	51 ±1.8
125	23	57	58	45	50	65 ± 2.2



Overview drawing



NOTE: This overview drawing is only for orientation to indicate where the various accessory parts can be fastened to the cylinder. The illustration has been simplified for this purpose. It is thus not possible to derive the dimensions from this overview.

