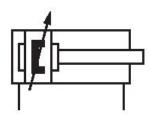
ISO 15552, series CCL-IS

R481609760

General series information **AVENTICS Series CCL-IS Standard cylinders** (ISO 15552)

- The CCL-IS (Cylinder Clean Line ISO Standard) series cylinders complement the PRA series in the area of hygienic design and meet all requirements for use in the food sector. A special feature is the option to configure the air connections for supply and exhaust on just the base, which increases flexibility when designing the system's tubing concept..
- Optional: through piston rod, dry-run scraper, modular scraper system, lube unit, heat-resistant, especially high corrosion resistance, ATEX





Technical data

Industry Industrial Standards ISO 15552

with front lube unit for constant lubrication of the Type

piston rod

80 mm 160 mm G 3/8

Functional principle Double-acting

Cushioning Pneumatic adjustable cushioning

Magnetic piston Piston with magnet **Environmental requirements** Industry standard

suitable for use in food processing

High corrosion

single

Front Lube Unit

Piston rod

Piston Ø Stroke

Ports

Cylinder special features



Pressure for determining piston forces	6,3 bar
Retracting piston force	2857 N
Extracting piston force	3167 N
Min. ambient temperature	-20 °C
Max. ambient temperature	80 °C
Working pressure min.	1.5 bar
Working pressure max	10 bar
Piston rod thread	M20x1,5
Cushioning length	19.5 mm
Cushioning energy	54 J
Weight 0 mm stroke	3.41 kg
Weight +10 mm stroke	0.081 kg
Stroke max.	2800 mm

Medium Compressed air

Min. medium temperature $-20~^{\circ}\text{C}$ Max. medium temperature $80~^{\circ}\text{C}$ Max. particle size $50~\mu\text{m}$ Oil content of compressed air min. $0~\text{mg/m}^{3}$ Oil content of compressed air max. $5~\text{mg/m}^{3}$

Material

Piston rod Stainless Steel

Scraper material Polyester

Material tie-rod Stainless Steel
Material, front cover Aluminum
Cylinder tube Aluminum
End cover Aluminum
Part No. R481609760

Technical information

Further options can be generated in the Internet configurator.

The following operating instructions can be found in the Media Center: R412019487

To maximize service life of the lube unit, refill the grease manually at recommended intervals.

Normal ambient conditions: 2x/year

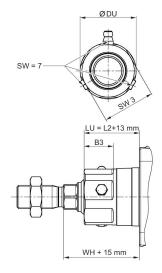
Weekly cleaning of cylinder/system: 1x/month Daily cleaning of cylinder/system: 1x/week

The pressure dew point must be at least 15 °C less than ambient and medium temperature and

may not exceed 3 °C.

Dimensions

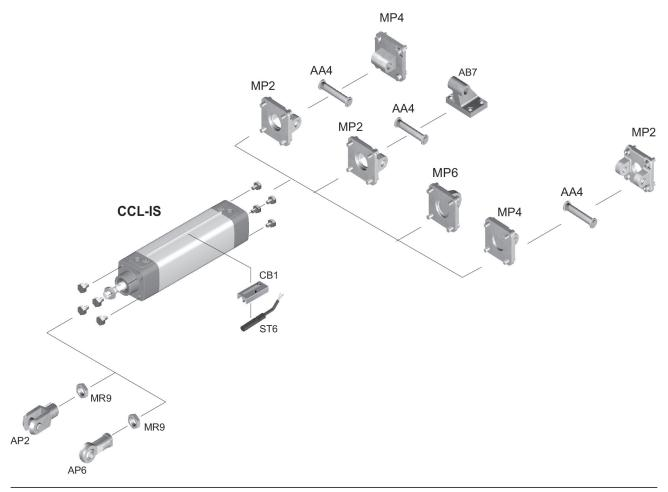




Piston Ø	ВЗ	Ø DU	LU	L2	SW3	WH
32	6	27.5	29.25	16.25	24	26 ±1.4
40	20	34	31.25	18.25	30	30 ±1.4
50	20	38.5	38	25	36	37 ±1.4
63	20	38.5	38	25	36	37 ±1.8
80	21	44	46	33	41	46 ±1.8
100	21	44	49	36	41	51 ±1.8
125	23	57	58	45	50	65 ± 2.2



Overview drawing



NOTE: This overview drawing is only for orientation to indicate where the various accessory parts can be fastened to the cylinder. The illustration has been simplified for this purpose. It is thus not possible to derive the dimensions from this overview.

