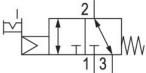
3/2-directional valve, Series CD07

5772025302

General series information
AVENTICS Series CD07 Directional valves

- The AVENTICS Series CD consists of various spool valves with an extremely durable die-cast zinc housing. Its electrical, pneumatic, or mechanical actuating controls (roller, lever, pedal, or plunger) make the Series CD ideal for applications in harsh environments.
- For demanding environments





Technical data

Industry Industrial
Activation Electrically
Frame size CD07

Valve type Spool valve, positive overlapping

basic valve with electrical connector

Switching principle

Valve function

Basic valve without coil
3/2, with spring return
NC/NO

Valve function NC/NO
Actuating control Single Solenoid

Sealing principle Soft seal

Connection type Pipe connection

Manual override with detent

Compressed air connection M14x1,5
Compressed air connection input M14x1,5
Compressed air connection output M14x1,5
Compressed air connection, exhaust M14x1,5

Pilot control exhaust with directional pilot air exhaust

Nominal flow Qn 1400 I/min



Nominal flow Qn 1 to 2 1400 l/min Nominal flow Qn 2 to 3 1400 l/min

Working pressure min. 3 bar
Working pressure max 10 bar
Control pressure min. 3 bar
Control pressure max. 10 bar

Electrical connection type Plug

Electrical connection size EN 175301-803, form A

Electrical connection number of poles 3-pin

Connector standard EN 175301-803:2006

Reverse polarity protection Protected against polarity reversal

Pilot Internal
Pilot valve width 30 mm
Compatibility index 13

14

Duty cycle 100 %

Temperature resistance -25 °C cold-resistant

Certificates ATEX optional ATEX aptional

Min. ambient temperature -25 °C

Max. ambient temperature 50 °C

Min. medium temperature -25 °C

Max. medium temperature 50 °C

Medium Compressed air

Oil content of compressed air min. 0 mg/m³
Oil content of compressed air max. 1 mg/m³
Max. particle size 50 µm

Material

Housing material Die cast zinc

Polyamide fiber-glass reinforced
Seal material Acrylonitrile butadiene rubber

eal material Act you mille butaciene rubbe

Part No. 5772025302



Technical information

ATEX optional: ATEX version can be produced by combining the basic valve without coil with an ATEX coil. ATEX ID: see ATEX coils catalog page.

option valve: The input and output compressed air connections can be exchanged. The valve can thereby be used in the NC or NO operating mode.

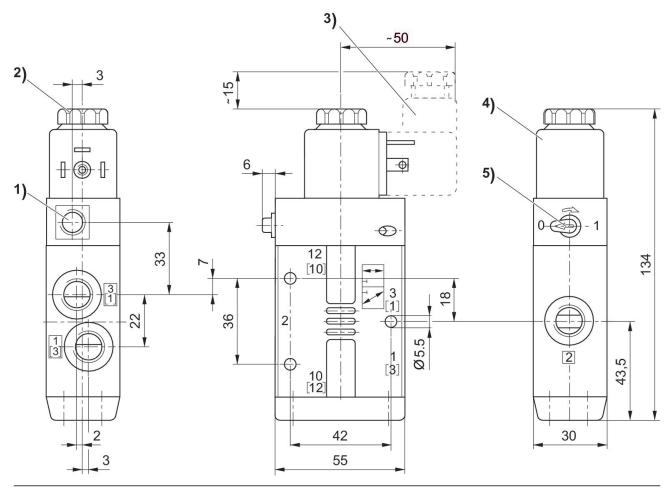
The min. control pressure must be adhered to, since otherwise faulty switching and valve failure may result!

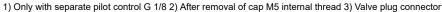
The pressure dew point must be at least 15 °C less than ambient and medium temperature and may not exceed 3 °C.

The oil content of compressed air must remain constant during the life cycle.

Use only the approved oils from AVENTICS. Further information can be found in the "Technical information" document (available in https://www.emerson.com/en-us/support).

Dimensions





4) Coil can be plugged at 45° intervals 5) Manual override

