
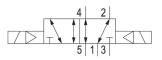
5/2-directional valve, Series CD12-LT

R414013887

General series information Series CD12-LT

AVENTICS series CD12-LT consists of various spool valves with an extremely durable aluminum housing. CD12-LT is designed to operate under extreme ambient temperatures from -40 °C to +70 °C and extended voltage tolerance from -30 % to +25 %. The CD12-LT series is ideal for applications in harsh environments and complies with international standards for railroad applications.





Technical data

Industry Activation Valve type Switching principle Valve function Actuating control Sealing principle Connection type Manual override

Compressed air connection input Compressed air connection output Compressed air connection, exhaust

Nominal flow Qn 1 to 2 Nominal flow Qn 2 to 3

Rail

- Electrically Spool valve, positive overlapping 5/2, double solenoid NC Double Solenoid soft seal Plate connection without
- flange flange flange

3000 l/min 3000 l/min



Working pressure min.	3 bar
Working pressure max	10 bar
Control pressure min.	3 bar
Control pressure max.	10 bar
Electrical connection type	Plug
Electrical connection size	EN 175301-803, form A
Electrical connection number of poles	3-pin
Connector standard	EN 175301-803:2006
Protection class with connection	IP65
Reverse polarity protection	Protected against polarity reversal
Operational voltage	24 V DC
Voltage tolerance DC	-30% / +25%
5	
Pilot	Internal
Pilot valve width	30 mm
Power consumption DC	5.5 W
Duty cycle	100 %
Typ. switch-on time	80 ms
Typ. switch-off time	200 ms
Min. ambient temperature	-40 °C
Max. ambient temperature	70 °C
Min. medium temperature	-40 °C
Max. medium temperature	70 °C
Medium	Compressed air
Oil content of compressed air min.	0 mg/m³
Oil content of compressed air max.	1 mg/m³
Max. particle size	50 µm
Weight	1.5 kg
	-

Material

Housing material

Material Coil

Aluminum, anodized Polyamide fiber-glass reinforced Steel, chrome-plated Polyamide



Seal material

Hydrogenated nitrile butadiene rubber Polyurethane Silicone caoutchouc R414013887

Part No.

Technical information

Nominal flow Qn at 6 bar and $\Delta p = 1$ bar

Typ. switch-on/-off time at 20 °C

The min. control pressure must be adhered to, since otherwise faulty switching and valve failure may result!

The pressure dew point must be at least 15 °C less than ambient and medium temperature and may not exceed 3 °C.

The oil content of compressed air must remain constant during the life cycle.

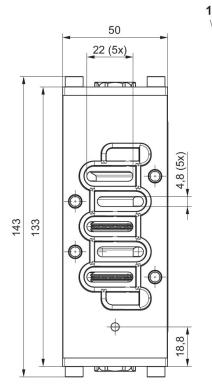
Use only the approved oils from AVENTICS. Further information can be found in the "Technical information" document (available in https://www.emerson.com/en-us/support).

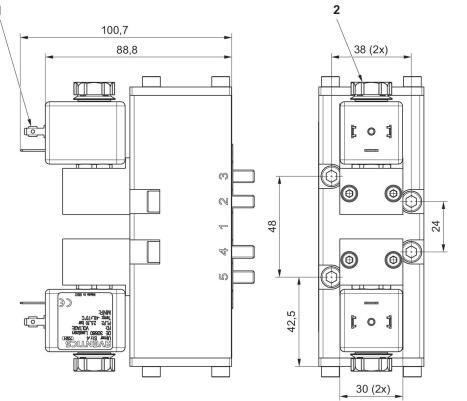
The protection class is only ensured when the plug is mounted properly. For detailed information, see operating instructions.

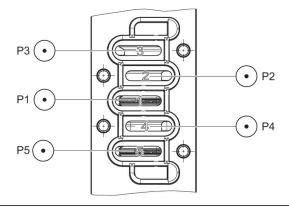


EMERSON

Dimensions in mm







1) plug, form A 2) Silencer

