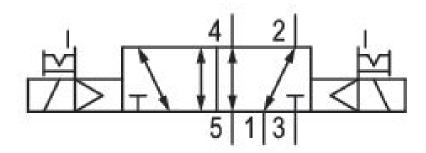
5/2-directional valve, Series CD12-LT

R414013903

General series information Series CD12-LT

■ AVENTICS series CD12-LT consists of various spool valves with an extremely durable aluminum housing. CD12-LT is designed to operate under extreme ambient temperatures from -40 °C to +70 °C and extended voltage tolerance from -30 % to +25 %. The CD12-LT series is ideal for applications in harsh environments and complies with international standards for railroad applications.





Technical data

Industry Rail

Activation Electrically

Valve type Spool valve, positive overlapping

Switching principle 5/2, double solenoid

Valve function NC

Actuating control Double Solenoid

Sealing principle soft seal

Connection type Plate connection

Manual override with detent

Compressed air connection input flange

Compressed air connection output flange



Compressed a	air connection,	exhaust	flange

Nominal flow Qn 1 to 2 3000 l/min Nominal flow Qn 2 to 3 3000 l/min

Working pressure min. 3 bar
Working pressure max 10 bar
Control pressure min. 3 bar
Control pressure max. 10 bar

Electrical connection type Plug

Electrical connection size EN 175301-803, form A

Electrical connection number of poles 3-pin

Connector standard EN 175301-803:2006

Protection class with connection IP65

Reverse polarity protection Protected against polarity reversal

Operational voltage 24 V DC
Voltage tolerance DC -30% / +25%

Pilot Internal
Pilot valve width 30 mm
Power consumption DC 5.5 W

Duty cycle 100 %

Typ. switch-on time 80 ms

Typ. switch-off time 200 ms

Min. ambient temperature -40 °C

Max. ambient temperature 70 °C

Min. medium temperature -40 °C

Max. medium temperature 70 °C

Medium Compressed air

Oil content of compressed air min. 0 mg/m³
Oil content of compressed air max. 1 mg/m³
Max. particle size 50 µm

Weight 1.5 kg



Material

Housing material Aluminum, anodized

Polyamide fiber-glass reinforced

Material Coil Steel, chrome-plated

Polyamide

Seal material Hydrogenated nitrile butadiene rubber

Polyurethane

Silicone caoutchouc

Part No. R414013903

Technical information

Nominal flow Qn at 6 bar and $\Delta p = 1$ bar

Typ. switch-on/-off time at 20 °C

The min. control pressure must be adhered to, since otherwise faulty switching and valve failure may result!

The pressure dew point must be at least 15 °C less than ambient and medium temperature and may not exceed 3 °C.

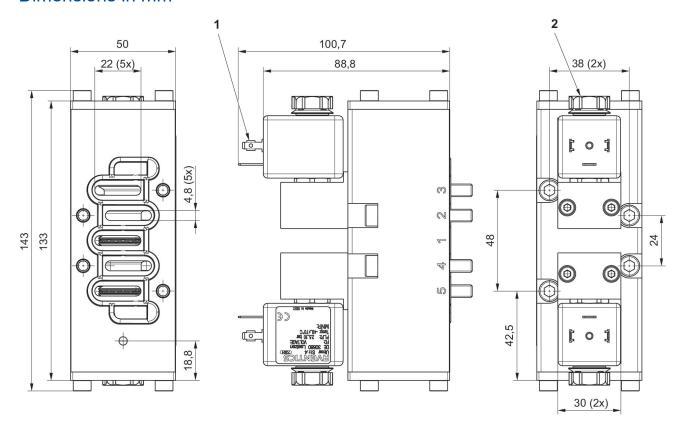
The oil content of compressed air must remain constant during the life cycle.

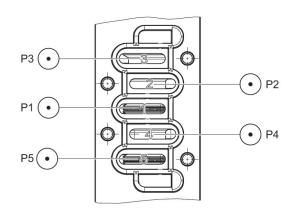
Use only the approved oils from AVENTICS. Further information can be found in the "Technical information" document (available in https://www.emerson.com/en-us/support).

The protection class is only ensured when the plug is mounted properly. For detailed information, see operating instructions.



Dimensions in mm





1) plug, form A 2) Silencer

