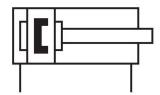
Stainless Steel Round Cylinder, Series CSL-RD

R412021847

General series information AVENTICS Series CSL-RD Stainless Steel Round Cylinders (ISO 6432)

■ The AVENTICS Series CSL-RD (ISO 6432) cylinder is a stainless-steel round cylinder, configurable in three different designs: standard, hygienic and short. The Series CSL-RD (ISO 6432) has a smooth profile and low surface roughness made of stainless steel, NSF-H1 grease and FDA compliant seals it is suitable for food contact. In addition, the cylinders are certified in accordance with regulation (EC) No 1935/2004.





Technical data

 Industry
 Industrial

 Standards
 ISO 6432

 Piston Ø
 16 mm

 Stroke
 50 mm

 Ports
 M5

Functional principle Double-acting
Cushioning Elastic cushioning
Magnetic piston Piston with magnet
Environmental requirements Industry standard

suitable for use in food processing

ATEX optional

Piston rod single

Cylinder special features Version: short type



R412021847

Scraper Food-Grade Scraper

Pressure for determining piston forces 6,3 bar 109 N Retracting piston force Extracting piston force 127 N -20 °C Min. ambient temperature 80 °C Max. ambient temperature 1 bar Working pressure min. 10 bar Working pressure max M6 Piston rod thread 0.14 J Impact energy Weight 0 mm stroke 0.034 kg Weight +10 mm stroke 0.0024 kg Stroke max. 800 mm

Medium Compressed air

Min. medium temperature-20 °CMax. medium temperature80 °CMax. particle size50 μmOil content of compressed air min.0 mg/m³Oil content of compressed air max.5 mg/m³

Clamping piece for magnetic field sensor Clamping piece for magnetic field sensor

necessary necessary

Material

Piston rod Stainless Steel

Scraper material Thermoplastic polyurethane (TPU)

Material, front cover Stainless Steel
Cylinder tube Stainless Steel
End cover Stainless Steel

Piston seal Nitrile butadiene rubber

Nut for cylinder mountingStainless SteelNut for piston rodStainless Steel

Guide bushing Plastic

Part No. R412021847



Technical information

ATEX-certified cylinders with identification II 2G Ex h IIC T4 Gb / II 2D Ex h IIIC T135°C Db_X can be generated in the Internet configurator.

The operating temperature range for ATEX-certified cylinders is -20°C ... 60°C.

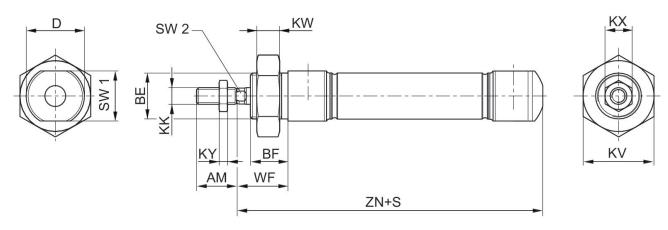
Based on ISO 6432

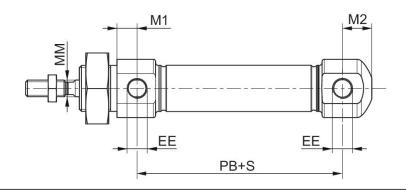
The pressure dew point must be at least 15 °C less than ambient and medium temperature and may not exceed 3 °C.

The oil content of compressed air must remain constant during the life cycle.

Use only the approved oils from AVENTICS. Further information can be found in the "Technical information" document (available in https://www.emerson.com/en-us/support).

Dimensions





S = stroke

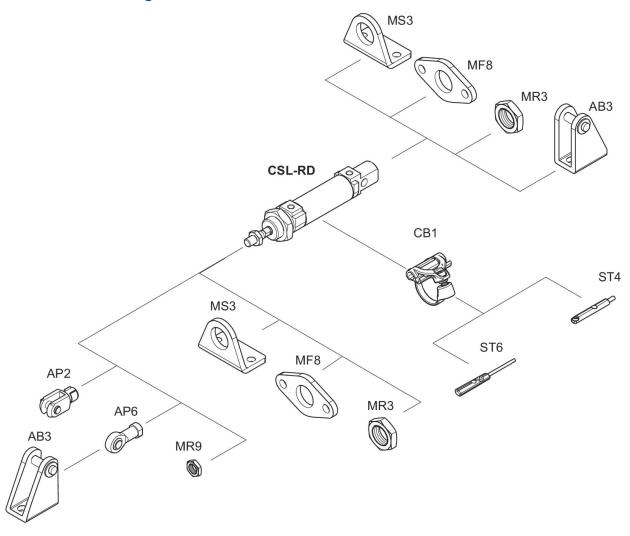
Piston Ø	AM-2	BE	BF	D	EE	KK	KV	KW	KX
16	16	M16x1,5	16	22	M5	M6	24	8	10
20	20	M22x1,5	18	28	G 1/8	M8	32	11	13



Piston Ø	AM-2	BE	BF	D	EE	KK	KV	KW	KX
25	22	M22x1,5	20	33	G 1/8	M10x1,25	32	11	17

Piston Ø	KY	M1	M2	MM f8	PB ±1	WF ±1,4	ZN ± 1	SW 1	SW 2
16	3,2	6,7	10	6	43,6	22	82	20	5
20	4	9,7	14	8	48,6	24	96	24	6
25	5	9,7	14	10	52,6	28	104	28	8

Overview drawing



NOTE: This overview drawing is only for orientation to indicate where the various accessory parts can be fastened to the cylinder. The illustration has been simplified for this purpose. It is thus not possible to derive the dimensions from this overview.

