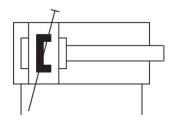
Stainless Steel Round Cylinder, Series CSL-RD

R481624905

General series information AVENTICS Series CSL-RD Stainless Steel Round Cylinders (ISO 6432)

■ The AVENTICS Series CSL-RD (ISO 6432) cylinder is a stainless-steel round cylinder, configurable in three different designs: standard, hygienic and short. The Series CSL-RD (ISO 6432) has a smooth profile and low surface roughness made of stainless steel, NSF-H1 grease and FDA compliant seals it is suitable for food contact. In addition, the cylinders are certified in accordance with regulation (EC) No 1935/2004.





Technical data

Industry Industrial

Standards Based on ISO 6432

Piston \emptyset 32 mm Stroke 400 mm Ports G 1/8

Functional principle Double-acting

Cushioning Pneumatic pre-adjusted cushioning

Magnetic piston Piston with magnet

Environmental requirements Industry standard suitable for use in food processing

ATEX optional

Piston rod single

Cylinder special features Version: hygienic design



R481624905

Scraper Heat-Resistant Scraper

Pressure for determining piston forces 6,3 bar 435 N Retracting piston force 505 N Extracting piston force Min. ambient temperature -20 °C 80°C Max. ambient temperature Working pressure min. 1 bar 10 bar Working pressure max M10x1,25 Piston rod thread Cushioning length 16 mm 3.4 J Cushioning energy Weight 0 mm stroke 0.699 kg Weight +10 mm stroke 0.015 kg Stroke max. 1200 mm

Medium Compressed air

Min. medium temperature-20 °CMax. medium temperature80 °CMax. particle size50 μmOil content of compressed air min.0 mg/m³Oil content of compressed air max.5 mg/m³

Clamping piece for magnetic field sensor Clamping piece for magnetic field sensor

necessary necessary

Material

Piston rod Stainless Steel
Piston material Aluminum

Scraper material Thermoplastic polyurethane (TPU)

Ultra-high-molecular-weight polyethylene

(UHMW-PE)

Material, front cover Stainless Steel
Cylinder tube Stainless Steel
End cover Stainless Steel

Piston seal Nitrile butadiene rubber

Nut for cylinder mountingStainless SteelNut for piston rodStainless Steel

Guide bushing Plastic

Part No. R481624905



Technical information

ATEX-certified cylinders with identification II 2G Ex h IIC T4 Gb / II 2D Ex h IIIC T135°C Db_X can be generated in the Internet configurator.

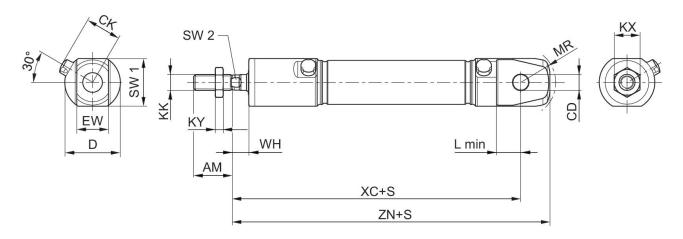
The operating temperature range for ATEX-certified cylinders is -20°C ... 60°C.

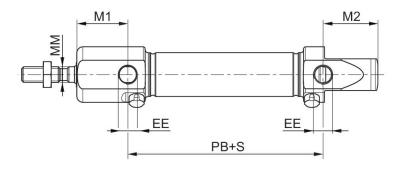
The pressure dew point must be at least 15 °C less than ambient and medium temperature and may not exceed 3 °C.

The oil content of compressed air must remain constant during the life cycle.

Use only the approved oils from AVENTICS. Further information can be found in the "Technical information" document (available in https://www.emerson.com/en-us/support).

Dimensions





S = stroke

Piston Ø	AM-2	CD H9	CK	D	EE	EW d13	KK	KX	KY
16	16	6	14,7	22	M5	12	M6	10	3,2
20	20	8	17,9	28	G 1/8	16	M8	13	4
25	22	8	20,2	33	G 1/8	16	M10x1,25	17	5



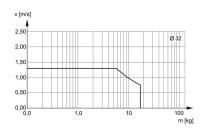
R481624905

Piston Ø	AM-2	CD H9	CK	D	EE	EW d13	KK	KX	KY
32	22	10	21,5	38	G 1/8	16	M10x1,25	17	5
40	24	12	27	49	G 1/4	18	M12x1,25	18	6

Piston Ø	L min	M1	M2	MM f8	MR	PB ±1	WH ±1,2	XC ±1	ZN ± 1
16	9	21,2	22,7	6	16	43,6	7,5	82	94,7
20	12	25,7	27,7	8	18	48,6	8	95	109,7
25	12	28,2	29,7	10	19	51,8	9,5	104	119,7
32	14	34,6	11,7	12		46	8,9	117,5	129,5
40	16	38	8,7	16		66	10,8	139,6	153,5

Piston Ø	SW 1	SW 2		
16	20	5		
20	24	6		
25	28	8		
32	35	10		
40	45	13		

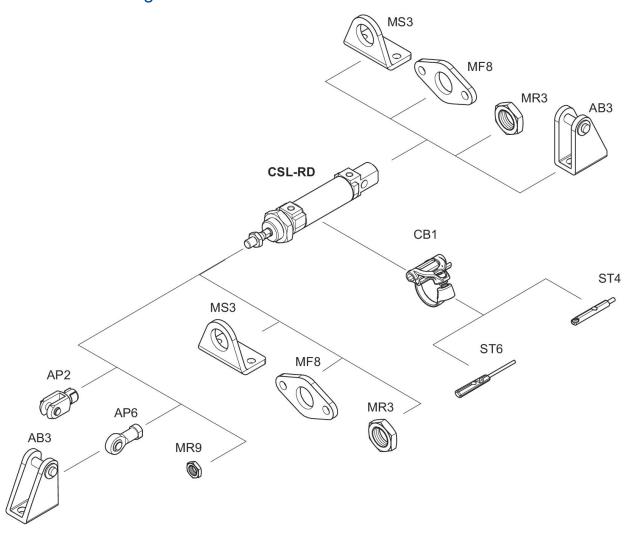
Cushioning diagram



v = Piston velocity [m/s] m = Cushionable mass [kg]



Overview drawing



NOTE: This overview drawing is only for orientation to indicate where the various accessory parts can be fastened to the cylinder. The illustration has been simplified for this purpose. It is thus not possible to derive the dimensions from this overview.

