Ejector, Series EBS

R412010167

AVENTICS Series EBS Ejectors

The AVENTICS Series EBS ejectors are the convincing and talented multi-taskers within the AVENTICS ejector Series. Parallel to the main advantages of this ejector Series, these ejectors offer additional benefits due to their enormous versatility.



Technical data

Industry Industrial
Activation Electrically
Note push-in fitting

Type Ejector

Version electrical control, T-design

with silencer with silencer Nozzle \varnothing 0.7 mm

vacuum switch electronic

adjustable

Min. working pressure3 barMax. working pressure6 barMin. ambient temperature0 °CMax. ambient temperature50 °CMin. medium temperature0 °CMax. medium temperature50 °C

Medium Compressed air

Min. oil content of compressed air 0 mg/m^3 Max. oil content of compressed air 1 mg/m^3 Max. particle size $5 \mu \text{m}$ Compressed air connection \emptyset 4



Ejector, Series EBS

R412010167

Vacuum connection+

Max. suction capacity

Air consumption at p.opt.

Max. vacuum level at p.opt

Sound pressure level intake effect

Sound pressure level intake effect

59 dB

50 dB

Protection against overpressure (max.) 5 bar Protection class IP40 Duty cycle according to DIN VDE 0580 standard 100 % Operational voltage DC 24 V

Hysteresis 2% of the final value, fixed

Precision (% of full scale value) ± 3 % Repeatability (% of full scale value) ± 1 %

Voltage tolerance DC - 5% / +10%

Power consumption solenoid valve 1.3 W

Switching point adjustable 0 ... 100%

Weight 0.033 kg

Housing material Polyamide fiber-glass reinforced Seal material Acrylonitrile butadiene rubber

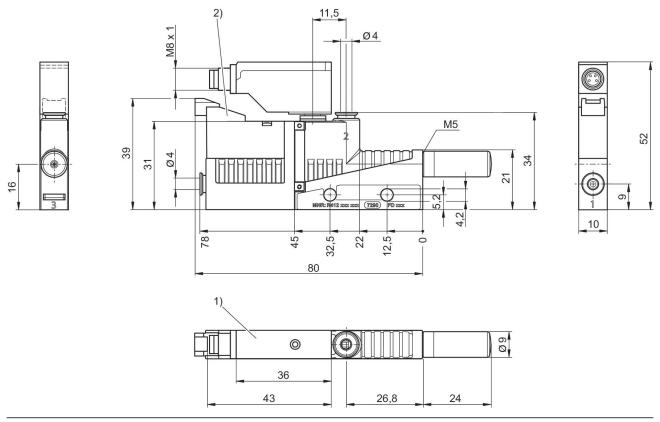
Nozzle material Aluminum
Silencer material Polyethylene
Material pressure sensor Polycarbonate
Part No. R412010167

Technical information

Note: All data refers to an ambient pressure of [[1,013] bar] and an ambient temperature of [[20]°C]. The pressure dew point must be at least 15 °C less than ambient and medium temperature and may not exceed 3 °C.

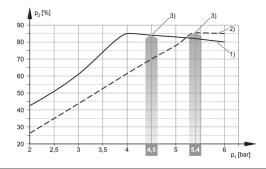
Ø 4

Dimensions



¹⁾ vacuum switch is rotatable and exchangeable

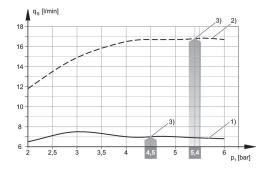
Vacuum p2 depending on working pressure p1



^{1) =} Ø nozzle 0.5 mm 2) = Ø nozzle 0.7 mm

3) optimum working pressure

Suction capacity qs depending on working pressure p1



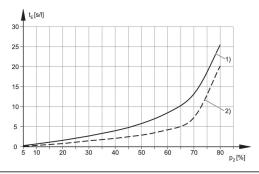
^{1) =} Ø nozzle 0.5 mm 2) = Ø nozzle 0.7 mm

²⁾ Solenoid valve for vacuum ON/OFF

³⁾ optimum working pressure

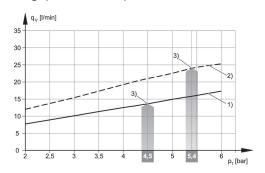
R412010167

Evacuation time tE depending on vacuum p2 for 1 l volume (with optimal operating pressure p1opt)



1) = Ø nozzle 0.5 mm 2) = Ø nozzle 0.7 mm

Air consumption qv depending on working pressure p1



- 1) = \emptyset nozzle 0.5 mm 2) = \emptyset nozzle 0.7 mm
- 3) optimum working pressure