
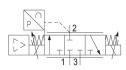
AVENTICS ED07 Dynamic Direct Acting Pressure Regulator

The AVENTICS Series ED07 offers proportional pressurization and the exhaust valves are controlled separately to deliver dynamic control for the most demanding applications. Highly dynamic proportional pressure regulator Stackable with base plate Nominal width 7 Flow 1300 I/min Pressure range -1 ... 20 bar EtherCAT, AES fieldbus connection





Technical data
Control
Control
Function
Actual output value
Min. regulation range
Max. regulation range
Min. working pressure
Max. working pressure
Hysteresis
Medium
Nominal flow Qn
Min. ambient temperature
Max. ambient temperature
Min. medium temperature
Max. medium temperature
Operational voltage DC
Max. current consumption
Protection class
Permissible ripple

Directly controlled Analog Air exhaust Analog 0 bar 20 bar 0.5 bar 21 bar < 0,09 bar Compressed air 1300 l/min 5°C 50 °C 5 °C 50 °C 24 V 1400 mA IP65 5%



E/P pressure regulator, Series ED07

R414000786

Max. particle size Min. oil content of compressed air	50 μm 0 mg/m³
Max. oil content of compressed air	1 mg/m ³
Туре	Poppet valve
Mounting orientation	$\alpha = 0 \dots 90^{\circ} \pm \beta = 0 \dots 90^{\circ}$
Certificates	CE declaration of conformity
Electrical connection size	via signal connection
Signal connection	input and output
Signal connection	Plug
Signal connection	M12
Signal connection	5-pin
Actual output value	4 20 mA
Nominal input value	4 20 mA
Industry	Industrial
Weight	2.05 kg

Material

Housing material

Seal material Part No. Die-cast aluminum Steel, chrome-plated Hydrogenated acrylonitrile butadiene rubber R414000786

Technical information

With oil-free, dry air, other installation positions are possible on request.

The protection class is only ensured when the plug is mounted properly. For detailed information, see operating instructions.

The min. control pressure must be adhered to, since otherwise faulty switching and valve failure may result!

The pressure dew point must be at least 15 °C less than ambient and medium temperature and may not exceed 3 °C.

The oil content of compressed air must remain constant during the life cycle.

Use only the approved oils from AVENTICS. Further information can be found in the "Technical information" document (available in https://www.emerson.com/en-us/support).



E/P pressure regulator, Series ED07

R414000786

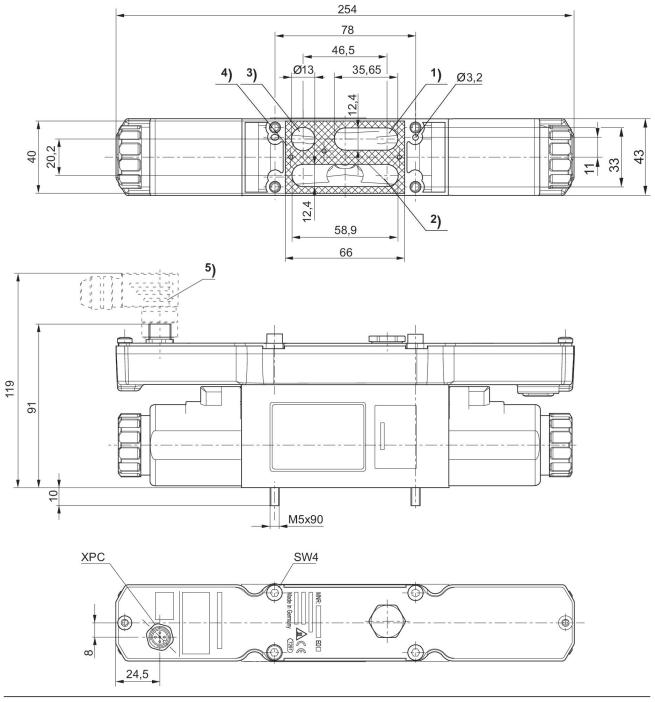
Mounting orientation

$$\beta = \pm 0...90^{\circ}$$



R414000786

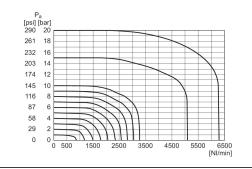
Dimensions



Operating pressure
Working pressure
Exhaust
Flat gasket
Accessories not supplied

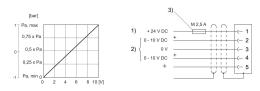


Flow diagram



Pa = Working pressure

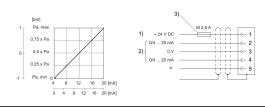
Characteristic and pin assignment for voltage control with actual output value



1) Supply Voltage

2) Actual value (pin 4) and target value (pin 2) are related to 0 V. If the supply voltage is switched off, the voltage input value is high-ohmic. Input resistance under supply voltage: 1 M Ω Voltage output (actual value): external working resistance 10 k Ω 3) The operating voltage must be protected by an external M 2.5 A fuse. Connect the plug via a shielded cable to ensure EMC.


Characteristic and pin assignment for current control with actual output value



1) Supply Voltage

2) Actual value (pin 4) and nominal value (pin 2) are related to 0 V (control voltage). Nominal input value current (ohmic load 100 Ω). Actual output value (max. total resistance of downstream devices < 300 Ω). 3) The operating voltage must be protected by an external M 2.5 A fuse. Connect the plug via a shielded cable to ensure EMC.

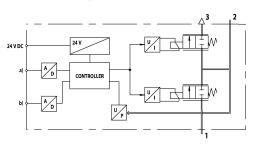
Characteristic and pin assignment for potentiometer control without actual output value



1) Supply Voltage

2) Actual value (pin 2) is related to 0 V. If the supply voltage is switched off, the voltage input value is high-ohmic. Input resistance under supply voltage: 1 M Ω 3) The operating voltage must be protected by an external M 2.5 A fuse. Connect the plug via a shielded cable to ensure EMC.

Functional diagram



a) Nominal input value b) Actual output value The E/P pressure control valve modulates the pressure corresponding to an analog electrical nominal input value.

1) Operating pressure

2) Working pressure

3) Exhaust

