# AVENTICS Series ITS Tie rod cylinders (ISO 15552)

The AVENTICS Series ITS (ISO 15552) cylinders are often chosen when extremely large loads need to be moved efficiently and under control with the familiar ease of operation. The Series ITS (ISO 15552) cylinders are easily configurable to your application needs.





- Technical data Industry Standards Piston Ø Stroke Ports Functional principle Cushioning Magnetic piston Environmental requirements Piston rod thread - type Piston rod thread Piston rod thread Piston rod
- Scraper Pressure for determining piston forces Retracting piston force Extracting piston force Min. ambient temperature Max. ambient temperature
- Industrial ISO 15552 160 mm 250 mm G 3/4 Double-acting Pneumatic adjustable cushioning Piston with magnet Industry standard ATEX optional External thread M36x2 single with trunnion mounting Standard Industry Scraper 6,3 bar 11875 N 12667 N -20 °C 80 °C



### Tie rod cylinder ISO 15552, Series ITS

R480627350

Min. working pressure	2 bar
Max. working pressure	10 bar
Cushioning length	46 mm
Cushioning energy	160 J
Weight 0 mm stroke	15.67 kg
Weight +10 mm stroke	0.21 kg
Stroke max.	2700 mm
Medium	Compressed air
Min. medium temperature	-20 °C
Max. medium temperature	80 °C
Max. particle size	50 µm
Min. oil content of compressed air	0 mg/m³
Max. oil content of compressed air	5 mg/m³
Clamping piece for magnetic field sensor	Clamping piece for magnetic field sensor
necessary	necessary

#### Material

Piston rod	Stainless Steel
Scraper material	Acrylonitrile butadiene rubber
Material tie-rod	Stainless Steel
Seal material	Acrylonitrile butadiene rubber
Material, front cover	Die-cast aluminum
Cylinder tube	Aluminum
End cover	Die-cast aluminum
Nut for piston rod	Steel, chrome-plated
Trunnion mounting	Nodular graphite iron
Part No.	R480627350

### **Technical information**

The trunnion mounting is positioned in the center at the factory and can be adjusted later. ATEX-certified cylinders with identification II 2G Ex h IIC T4 Gb / II 2D Ex h IIIC T135°C Db\_X can be generated in the Internet configurator.

The operating temperature range for ATEX-certified cylinders is -20°C ... 60°C.

The pressure dew point must be at least 15 °C less than ambient and medium temperature and may not exceed 3 °C.

The oil content of compressed air must remain constant during the life cycle.

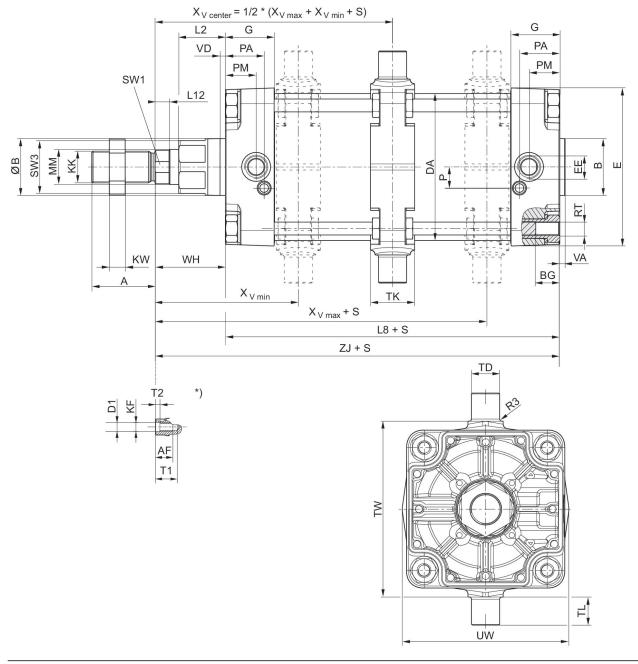
Use only the approved oils from AVENTICS. Further information can be found in the "Technical information" document (available in https://www.emerson.com/en-us/support).



### Tie rod cylinder ISO 15552, Series ITS

R480627350

#### Dimensions



#### S = stroke

\*) For cylinders with optional piston road with internal thread

Piston Ø	A	В	ØВ	BG	DA	E	EE	G	KK
160	72	65	65	24	167	180	G 3/4	56	M36x2
200	72	75	75	24	210	220	G 3/4	54	M36x2
250	84	90	90	25	262	280	G 1	59.5	M42x2
320	96	110	110	28	336	350	G 1	61.5	M48x2

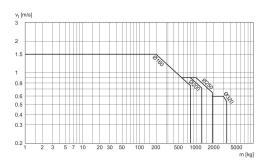


## Tie rod cylinder ISO 15552, Series ITS

R480627350

Piston Ø	KV	KW	L2	L8	L12	MM		PA	PM
160	55	18	53	180	16	40	24	45	35
200	55	18	56	180	16	40	22.5	42	30
250	65	21	67	200	20	50	29	46	32.8
320	75	24	76	220	23.25	63	30	48	37
Piston Ø	R3	RT	SW1	SW2	SW3	TD e9	TG	ТК	TL h14
160	2.5	M16	36	27	60	32	140	50	32
200	2.5	M16	36	27	60	32	175	50	32
250	3	M20	46	41	80	40	220	60	40
320	3.2	M24	55	50	95	50	270	70	50
Piston Ø	TW h14	UW	VD	WH	XV min	XV max	ZJ		
160	200	190	6	80	163	177	260		
200	250	240	6	95	177	193	275		
250	320	310	31	105	195	215	305.3		
320	400	400	34	120	228	233	340.5		

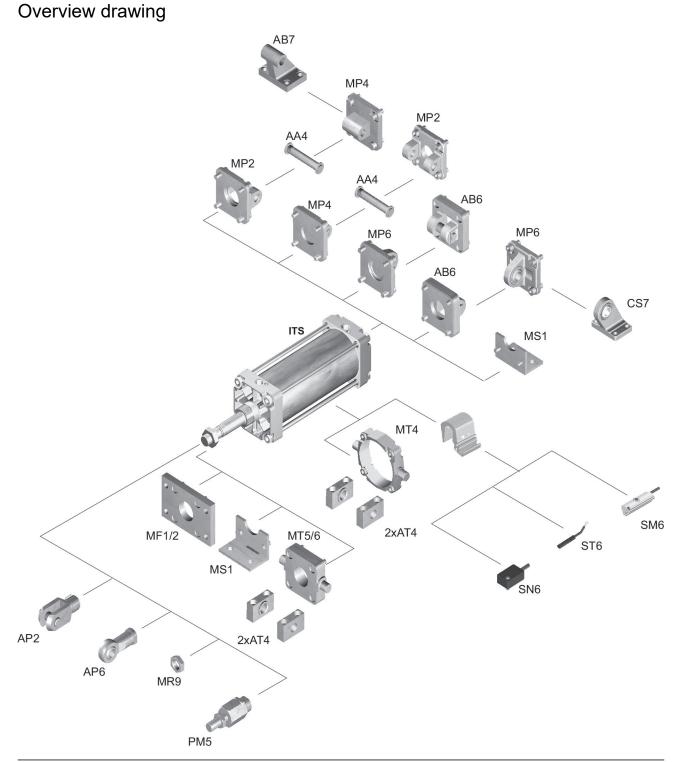
Cushioning diagram



 $v_t$  = Piston velocity [m/s] m = Cushionable mass [kg]



R480627350



NOTE: This overview drawing is only for orientation to indicate where the various accessory parts can be fastened to the cylinder. The illustration has been simplified for this purpose. It is thus not possible to derive the dimensions from this overview.

