R480627454 2024-04-05

AVENTICS Series ITS Tie rod cylinders (ISO 15552)

The AVENTICS Series ITS (ISO 15552) cylinders are often chosen when extremely large loads need to be moved efficiently and under control with the familiar ease of operation. The Series ITS (ISO 15552) cylinders are easily configurable to your application needs.





Technical data

Industry Industrial Standards ISO 15552 Piston Ø 250 mm 100 mm Stroke **Ports** G 1

Functional principle Double-acting

Pneumatic adjustable cushioning Cushioning

Magnetic piston Piston with magnet **Environmental requirements** Industry standard ATEX optional

External thread

Piston rod thread - type Piston rod thread M42x2

Piston rod single

Standard Industry Scraper Scraper

Pressure for determining piston forces 6,3 bar Retracting piston force 29688 N 30925 N Extracting piston force -20 °C Min. ambient temperature Max. ambient temperature 80°C Min. working pressure 2 bar

series ITS

Tie rod cylinder ISO 15552, Series ITS

R480627454 2024-04-05

Max. working pressure 10 bar
Cushioning length 56 mm
Cushioning energy 180 J
Weight 0 mm stroke 25.87 kg
Weight +10 mm stroke 0.38 kg
Stroke max. 2500 mm

Medium Compressed air

Min. medium temperature -20 °C Max. medium temperature 80 °C Max. particle size 50 μ m Min. oil content of compressed air 0 mg/m³ Max. oil content of compressed air 5 mg/m³

Clamping piece for magnetic field sensor Clamping piece for magnetic field sensor

necessary necessary

Material

Piston rod Stainless Steel

Scraper material Acrylonitrile butadiene rubber

Material tie-rod Stainless Steel

Seal material Acrylonitrile butadiene rubber

Material, front cover Die-cast aluminum

Cylinder tube Aluminum

End cover Die-cast aluminum

Nut for piston rod Steel, chrome-plated

Part No. R480627454

Technical information

ATEX-certified cylinders with identification II 2G Ex h IIC T4 Gb / II 2D Ex h IIIC T135°C Db_X can be generated in the Internet configurator.

The operating temperature range for ATEX-certified cylinders is -20°C ... 60°C.

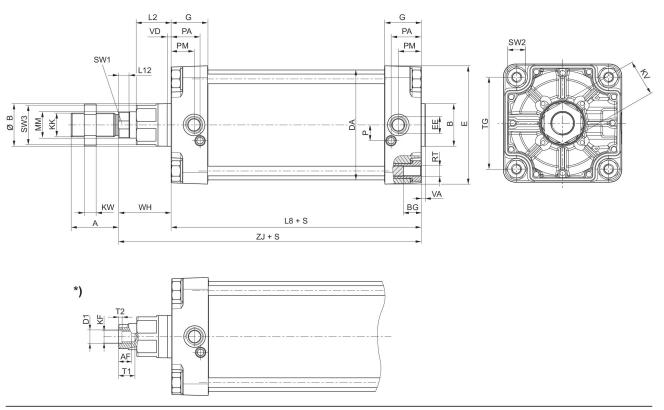
The pressure dew point must be at least 15 °C less than ambient and medium temperature and may not exceed 3 °C.

The oil content of compressed air must remain constant during the life cycle.

Use only the approved oils from AVENTICS. Further information can be found in the "Technical information" document (available in https://www.emerson.com/en-us/support).

R480627454 2024-04-05

Dimensions



Piston Ø	А	AF		ØB	BG	D1	DA		EE
160	72	36	65	65	24	25	167	180	G 3/4
200	72	36	75	75	24	25	210	220	G 3/4
250	84	50	90	90	25	31	262	280	G 1
320	96	55	110	110	28	37	336	350	G 1

Piston Ø	G	KF	KK	KV	KW	L2	L8	L12	MM
160	56	M24	M36x2	55	18	53	180	16	40
200	54	M24	M36x2	55	18	56	180	16	40
250	59.5	M30	M42x2	65	21	67	200	20	50
320	61.5	M36	M48x2	75	24	76	220	23.25	63

Piston Ø		PA	PM	RT	SW1	SW2	SW3	T1	T2
160	24	45	35	M16	36	27	60	40	10
200	22.5	42	30	M16	36	27	60	40	10
250	29	46	32.8	M20	46	41	80	60	10
320	30	48	37	M24	55	50	95	65	13

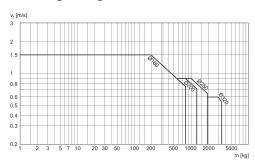
Piston Ø	TG	VA	VD	WH	ZJ
160	140	6	6	80	260

S = stroke
*) For cylinders with optional piston road with internal thread

R480627454 2024-04-05

Piston Ø	TG	VA	VD	WH	ZJ
200	175	6	6	95	275
250	220	10	31	105	305.3
320	270	10	34	120	340.5

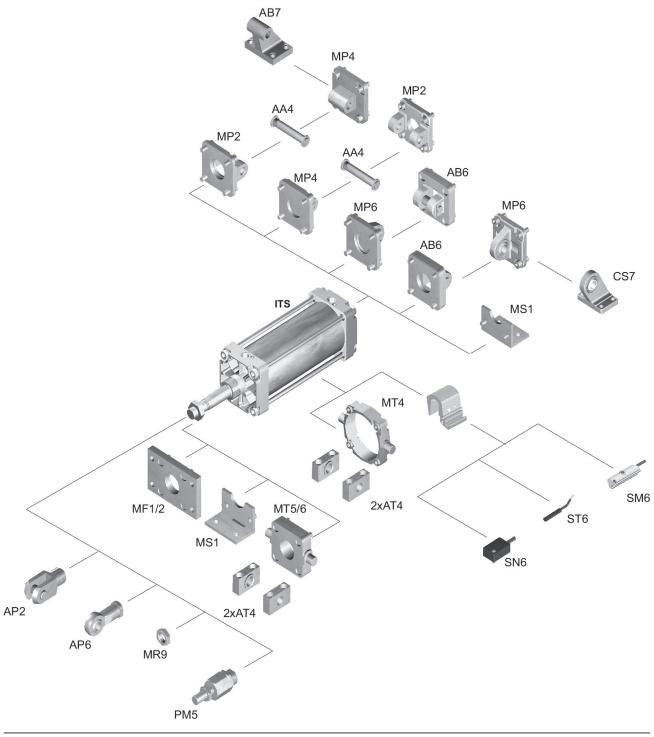
Cushioning diagram



 v_t = Piston velocity [m/s] m = Cushionable mass [kg]

R480627454 2024-04-05

Overview drawing



NOTE: This overview drawing is only for orientation to indicate where the various accessory parts can be fastened to the cylinder. The illustration has been simplified for this purpose. It is thus not possible to derive the dimensions from this overview.