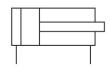
Tie rod cylinder ISO 15552, Series ITS

R480627710 2024-04-05

AVENTICS Series ITS Tie rod cylinders (ISO 15552)

The AVENTICS Series ITS (ISO 15552) cylinders are often chosen when extremely large loads need to be moved efficiently and under control with the familiar ease of operation. The Series ITS (ISO 15552) cylinders are easily configurable to your application needs.





Technical data

Piston rod thread - type

IndustryIndustrialStandardsISO 15552Piston Ø320 mmStroke250 mmPortsG 1

Functional principle Double-acting
Cushioning Elastic cushioning
Magnetic piston Piston without magnet
Environmental requirements Industry standard

External thread

ATEX optional

Piston rod thread M48x2
Piston rod single

Scraper Standard Industry Scraper

Pressure for determining piston forces 6,3 bar
Retracting piston force 48704 N
Extracting piston force 50668 N
Min. ambient temperature -20 °C
Max. ambient temperature 80 °C
Min. working pressure 2 bar

series ITS

Tie rod cylinder ISO 15552, Series ITS

R480627710 2024-04-05

Max. working pressure10 barImpact energy39 JWeight 0 mm stroke46.89 kgWeight +10 mm stroke0.61 kgStroke max.2500 mm

Medium Compressed air

Min. medium temperature-20 °CMax. medium temperature80 °CMax. particle size50 μmMin. oil content of compressed air0 mg/m³Max. oil content of compressed air5 mg/m³

Material

Piston rod Stainless Steel

Scraper material Acrylonitrile butadiene rubber

Material tie-rod Stainless Steel

Seal material Acrylonitrile butadiene rubber

Material, front cover Die-cast aluminum

Cylinder tube Aluminum

End cover Die-cast aluminum

Nut for piston rod Steel, chrome-plated

Part No. R480627710

Technical information

ATEX-certified cylinders with identification II 2G Ex h IIC T4 Gb / II 2D Ex h IIIC T135°C Db_X can be generated in the Internet configurator.

The operating temperature range for ATEX-certified cylinders is -20°C ... 60°C.

The pressure dew point must be at least 15 °C less than ambient and medium temperature and may not exceed 3 °C.

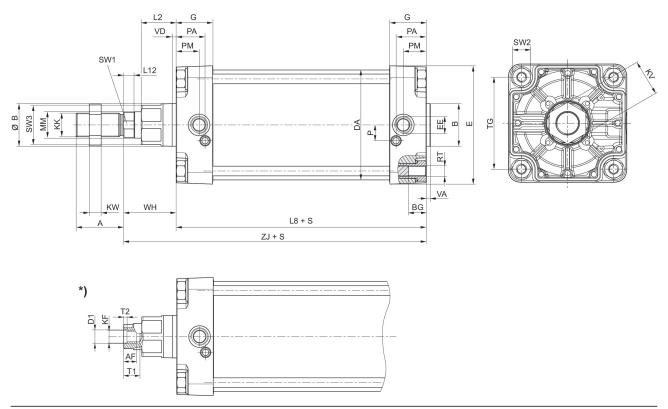
The oil content of compressed air must remain constant during the life cycle.

Use only the approved oils from AVENTICS. Further information can be found in the "Technical information" document (available in https://www.emerson.com/en-us/support).

Tie rod cylinder ISO 15552, Series ITS

R480627710 2024-04-05

Dimensions



| Piston Ø | А | | ØB | BG | DA | | EE | G | KK |
|----------|----|-----|-----|----|-----|-----|-------|------|-------|
| 160 | 72 | 65 | 65 | 24 | 167 | 180 | G 3/4 | 56 | M36x2 |
| 200 | 72 | 75 | 75 | 24 | 210 | 220 | G 3/4 | 54 | M36x2 |
| 250 | 84 | 90 | 90 | 25 | 262 | 280 | G 1 | 59.5 | M42x2 |
| 320 | 96 | 110 | 110 | 28 | 336 | 350 | G 1 | 61.5 | M48x2 |

| Piston Ø | KV | KW | L2 | L8 | L12 | MM | Р | PA | PM |
|----------|----|----|----|-----|-------|----|------|----|------|
| 160 | 55 | 18 | 53 | 180 | 16 | 40 | 24 | 45 | 35 |
| 200 | 55 | 18 | 56 | 180 | 16 | 40 | 22.5 | 42 | 30 |
| 250 | 65 | 21 | 67 | 200 | 20 | 50 | 29 | 46 | 32.8 |
| 320 | 75 | 24 | 76 | 220 | 23.25 | 63 | 30 | 48 | 37 |

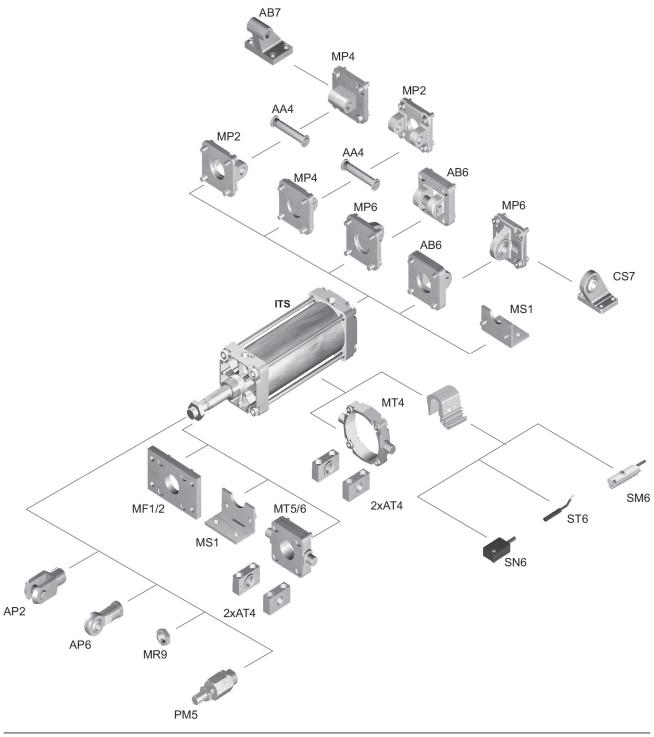
| Piston Ø | RT | SW1 | SW2 | SW3 | TG | VA | VD | WH | ZJ |
|----------|-----|-----|-----|-----|-----|----|----|-----|-------|
| 160 | M16 | 36 | 27 | 60 | 140 | 6 | 6 | 80 | 260 |
| 200 | M16 | 36 | 27 | 60 | 175 | 6 | 6 | 95 | 275 |
| 250 | M20 | 46 | 41 | 80 | 220 | 10 | 31 | 105 | 305.3 |
| 320 | M24 | 55 | 50 | 95 | 270 | 10 | 34 | 120 | 340.5 |

S = stroke
*) For cylinders with optional piston road with internal thread

Tie rod cylinder ISO 15552, Series ITS

R480627710 2024-04-05

Overview drawing



NOTE: This overview drawing is only for orientation to indicate where the various accessory parts can be fastened to the cylinder. The illustration has been simplified for this purpose. It is thus not possible to derive the dimensions from this overview.