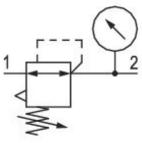
Pressure regulator, Series 652

G652AR003QA00H0

General series information Series 651

■ The AVENTICS Series 652 is an easy-to-install line of pneumatic filters, regulators and lubricators (FRLs) that offer the industry's highest flow rates and widest temperature ratings. Available in 1/4-inch, 3/8-inch, and 1/2-inch port sizes, these FRLs are ideal for automotive and tire, packaging, food and beverage, and process applications requiring highly reliable operation and robust, modern-looking equipment. Available with integrated redundant safe exhaust valve and IIoT enabled air flow sensor.





Technical data

Industry Industrial

Parts Pressure regulator
Pressure gauge with pressure gauge

Port G 3/8

Compressed air connection standard according to ISO 228-1

50 °C

Nominal flow Qn 6530 I/min
Regulation range min. 0.5 bar
Regulation range max. 10 bar
Working pressure min. 0 bar
Working pressure max 16 bar
Min. ambient temperature -20 °C



Max. ambient temperature

Ambient temperature note Extended temperature range min./max. (optional)

-40 °C ... 80 °C

Regulator type Can be assembled into blocks

Certificates ATEX optional Hysteresis < 0,2 bar

Medium Compressed air

Neutral gases

Weight 0.43 kg

Material

Housing material Aluminum
Material front plate Polyamide

Seal material Nitrile butadiene rubber Part No. G652AR003QA00H0

Technical information

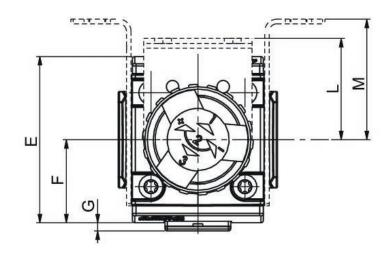
The pressure dew point must be at least 15 °C less than ambient and medium temperature and may not exceed 3 °C.

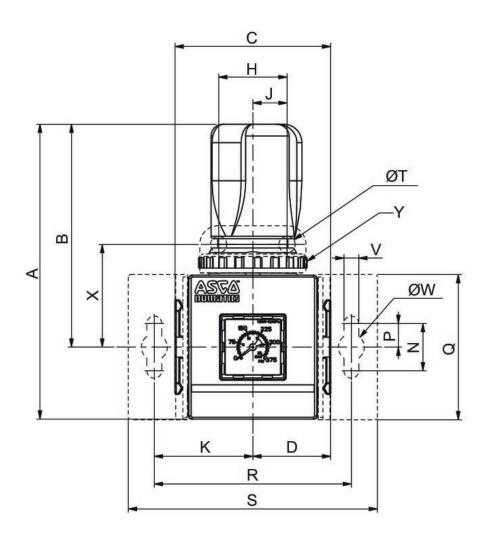
The oil content of compressed air must remain constant during the life cycle.

Use only the approved oils from AVENTICS. Further information can be found in the "Technical information" document (available in https://www.emerson.com/en-us/support).



Dimensions

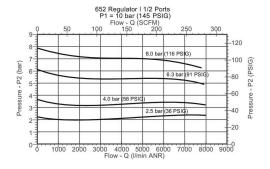




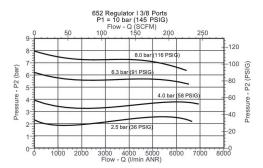


Series	652
А	125
В	94,5
С	66
D	33
E	69
F	34,5
G	2,5
Н	29
J	14,5
K	41,75
L	42
М	50
N	20
Р	10
Q	61,5
R	83,5
s	105,5
Т	7
V	6,3
W	11
Х	43,5
Y	M37x2

Flow diagram G 1/2

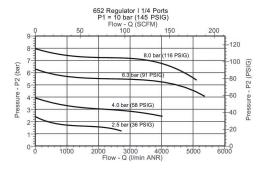


Flow diagram G 3/8





Flow diagram G 1/4



Accessories overview

