R412020809 2024-04-23

Series RPC

The AVENTICS Series RPC round profile cylinders offer a wide variety of connection options. They are easy to clean and suitable for packaging applications in the food industry due to food grade lubricants. The Series RPC can also be used in standard applications across machine automation needs.





Technical data

Industry Industrial

Type Version: Standard type, heat-resistant

 Piston Ø
 63 mm

 Stroke
 125 mm

 Ports
 G 3/8

Functional principle Double-acting

Cushioning Pneumatic adjustable cushioning

Magnetic piston Piston with magnet
Environmental requirements Industry standard
Heat resistant

Piston rod thread - type External thread

Piston rod thread M16x1,5
Piston rod single

Scraper Heat-Resistant Scraper

Pressure for determining piston forces 6,3 bar Retracting piston force 1765 N Extracting piston force 1960 N -10 °C Min. ambient temperature 150 °C Max. ambient temperature Min. working pressure 1 bar Max. working pressure 10 bar Cushioning length 16.5 mm 27 J Cushioning energy Weight 0 mm stroke 1.4 kg

Round cylinder, Series RPC

R412020809 2024-04-23

Weight +10 mm stroke 0.044 kg Stroke max. 1200 mm

Medium Compressed air

Min. medium temperature-10 °CMax. medium temperature150 °CMax. particle size50 μmMin. oil content of compressed air0 mg/m³Max. oil content of compressed air5 mg/m³

Clamping piece for magnetic field sensor Clamping piece for magnetic field sensor

necessary necessary

Material

Piston rod Stainless Steel
Scraper material Fluorocaoutchouc
Seal material Fluorocaoutchouc

Material, front cover

Cylinder tube

End cover

Aluminum

Stainless Steel

Aluminum

Nut for piston rod Steel, chrome-plated Guide bushing Steel, chrome-plated

Part No. R412020809

Technical information

Ambient temperature with contact query max. [[120] °C]

Use our Internet configurator to order these variants with coarse-pitch thread M10x1.5 or M12x1.75.

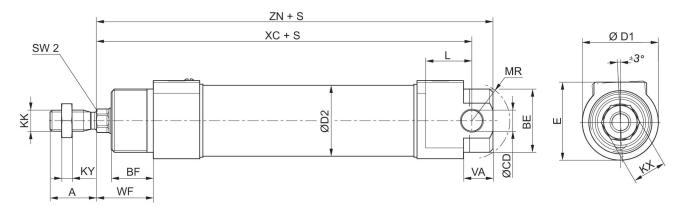
The pressure dew point must be at least 15 °C less than ambient and medium temperature and may not exceed 3 °C.

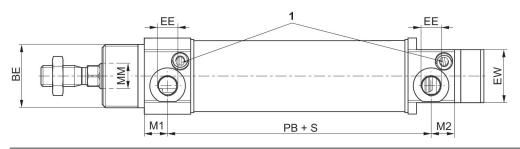
The oil content of compressed air must remain constant during the life cycle.

Use only the approved oils from AVENTICS. Further information can be found in the "Technical information" document (available in https://www.emerson.com/en-us/support).

R412020809 2024-04-23

Dimensions





S=stroke
1) Slot in throttle screw 1 mm

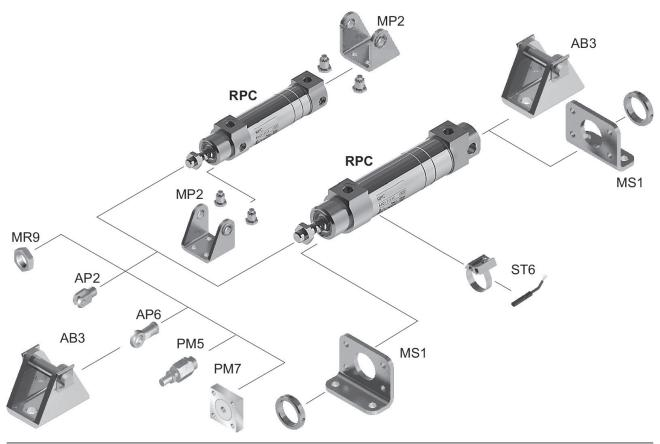
Piston Ø	А	BE	BF	Ø CD H8	Ø D1	Ø D2		EE	EW
32	22	M30x1,5	20	10	36	33.5	37	G 1/8	25
40	24	M38x1.5	23	12	45	41.5	45	G 1/4	30
50	32	M45x1,5	24	12	55	52.5	55	G 1/4	35
63	32	M45x1,5	26.5	16	69	65.4	69	G 3/8	35

Piston Ø	KK	KX	KY	L min.	Ø MM f8	M1	M2	MR	PB
32	M10x1,25*	16	5	22	12	11	11	18	75
40	M12x1,25*	19	6	23	16	11.5	11.5	22.5	87
50	M16x1,5	24	8	26	20	11.5	11.5	25.5	87.5
63	M16x1,5	24	8	29	20	13	13.5	36.5	92

	Piston Ø	SW2	VA	WF	XC	ZN
ĺ	32	10	14	27	128	138
	40	13	15	32	146	157
ĺ	50	17	18	33.5	151	162
	63	17	20	36.5	161	175

R412020809 2024-04-23

Overview drawing



NOTE: This overview drawing is only for orientation to indicate where the various accessory parts can be fastened to the cylinder. The illustration has been simplified for this purpose. It is thus not possible to derive the dimensions from this overview.