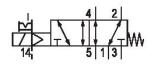
2024-05-06

AVENTICS Series TC15 Directional valves

The AVENTICS Series TC08/TC15 includes a wide range of spool valves with housings made of high-performance polymers with robust and flexible metal inserts. It is designed for flow rate performances from 800 to 1500 l/min. These directional valves are easy to assemble, making them ideal for applications requiring the highest efficiency in limited spaces.





Technical data

Industry Industrial Activation Electrically

Valve type Spool valve, positive overlapping

Actuating control Single Solenoid

Sealing principle Soft seal

Connection type Plate connection

Pipe connection

Manual override with detent

Compressed air connection output G 1/4

Nominal flow Qn 1500 l/min

Flow conductance b 0.33

Flow conductance C 6.8 l/(s*bar)

Min. working pressure -0.9 bar
Max. working pressure 10 bar
Min. control pressure 3 bar
Max. control pressure 10 bar

5/2-directional valve, Series TC15

R422100981

Series TC15

2024-05-06

Electrical connection type Plug
Electrical connection size M8
Electrical connection number of poles 3-pin

Connector standard DIN EN 60947-5-2

Protection class acc. to DIN EN 61140 Class III
Protection class with connection IP65
Operational voltage 24 V DC
Operational voltage DC 24 V

Voltage tolerance DC -10% / +10%

PilotExternalCoil width15.6 mmPilot valve width15 mmLED status displayYellowPower consumption DC2.2 WNominal resistance280 Ω

Duty cycle 100 %
Typ. switch-on time 12 ms
Typ. switch-off time 35 ms

Blocking principle Plate principle

Can be assembled into blocks

Can be assembled into blocks

Min. ambient temperature -10 °C

Max. ambient temperature 50 °C

Min. medium temperature -10 °C

Max. medium temperature 50 °C

Medium Compressed air

Min. oil content of compressed air 0 mg/m^3 Max. oil content of compressed air 5 mg/m^3 Max. particle size $5 \mu \text{m}$

Rail mounting DIN EN 60715 TH35 x 15
Weight 0.202 kg

Material

Housing material Polyamide fiber-glass reinforced Seal material Acrylonitrile butadiene rubber

5/2-directional valve, Series TC15

Series TC15

R422100981 2024-05-06

Hydrogenated nitrile butadiene rubber

Material threaded bushing

Die cast zinc

Material front plate Polyamide fiber-glass reinforced

Part No. R422100981

Technical information

The min. control pressure must be adhered to, since otherwise faulty switching and valve failure may result!

The pressure dew point must be at least 15 °C less than ambient and medium temperature and may not exceed 3 °C.

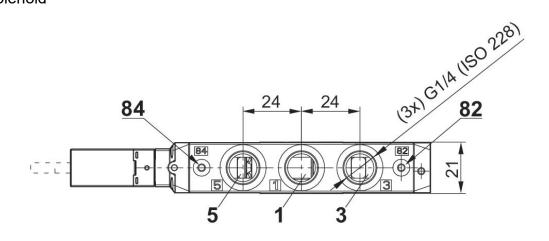
The oil content of compressed air must remain constant during the life cycle.

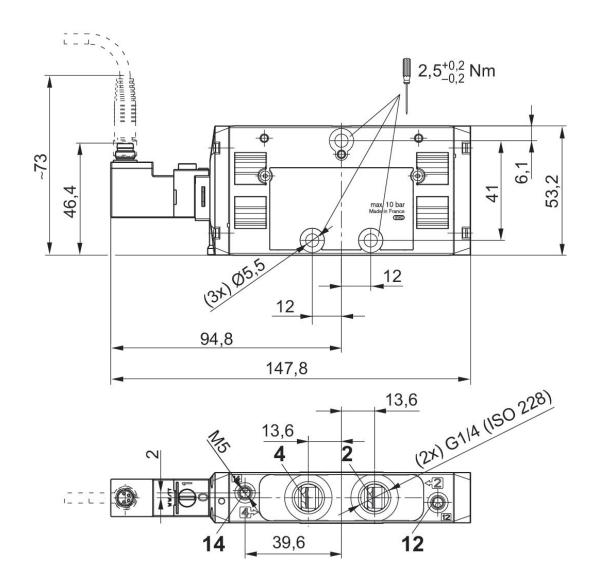
Use only the approved oils from AVENTICS. Further information can be found in the "Technical information" document (available in https://www.emerson.com/en-us/support).

AVENTICS

R422100981 2024-05-06

Dimensions Single Solenoid





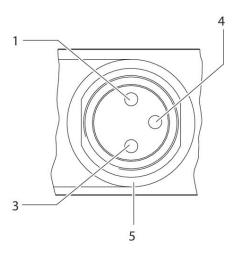
5/2-directional valve, Series TC15

R422100981

Series TC15

2024-05-06

PIN assignment and cable colors for valve plug connectors



PIN assignment: 1) PIN not assigned 3) 0 V 4) 24 V 5) LED Cable color 1) Brown 3) Blue 4) Black

Note: Bi-polar protective circuit to prevent overvoltage