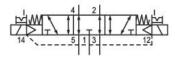
# AVENTICS Series TC15 Directional valves

The AVENTICS Series TC08/TC15 includes a wide range of spool valves with housings made of high-performance polymers with robust and flexible metal inserts. It is designed for flow rate performances from 800 to 1500 l/min. These directional valves are easy to assemble, making them ideal for applications requiring the highest efficiency in limited spaces.





Technical data Industry Activation Note Valve type Valve function Actuating control Sealing principle Connection type Manual override

Standard compressed air connection Compressed air connection input Compressed air connection output Compressed air connection, exhaust

Nominal flow Qn Flow conductance b Flow conductance C Industrial Electrically Operating voltage 12 V AC, 110 V AC, 230 V AC Spool valve, positive overlapping Exhausted Center Double Solenoid Soft seal Pipe connection with detent

according to ANSI B1.20.3 1/4 - 18 NPTF 1/4 - 18 NPTF 1/4 - 18 NPTF

1300 l/min 0.31 5.9 l/(s\*bar)



Min. working pressure	-0.9 bar
Max. working pressure	10 bar
Min. control pressure	3 bar
Max. control pressure	10 bar
Electrical connection type	Plug
Electrical connection size	ISO 15217, form C
Connector standard	ISO 15217
Protection class with connection	IP65
Operational voltage	12 V DC
Operational voltage DC	12 V
Voltage tolerance DC	-10% / +10%
Pilot	External
Coil width	15.6 mm
Pilot valve width	15 mm
Power consumption DC	2 W
Nominal resistance	185 Ω
Duty cycle	100 %
Typ. switch-on time	12 ms
Typ. switch-off time	13 ms
Min. ambient temperature	-10 °C
Max. ambient temperature	50 °C
Min. medium temperature	-10 °C
Max. medium temperature	50 °C
Medium	Compressed air
Min. oil content of compressed air	0 mg/m <sup>3</sup>
Max. oil content of compressed air	5 mg/m <sup>3</sup>
Max. particle size	5 μm
Mounting on manifold strip	P-strip
Mounting screw tightening torque	2.5 Nm
Weight	0.309 kg

Material Housing material

Polyamide fiber-glass reinforced



# 5/3-directional valve, Series TC15 - inch

R422101284

Seal material

Material threaded bushing

Material front plate

Acrylonitrile butadiene rubber Hydrogenated nitrile butadiene rubber Brass Die cast zinc Polyamide fiber-glass reinforced

Part No.

R422101284

#### Technical information

The min. control pressure must be adhered to, since otherwise faulty switching and valve failure may result!

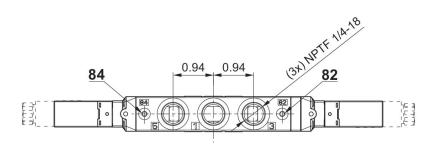
The pressure dew point must be at least 15 °C less than ambient and medium temperature and may not exceed 3 °C.

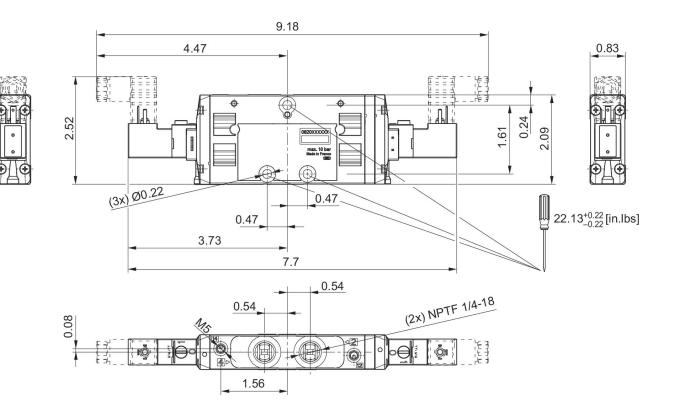
The oil content of compressed air must remain constant during the life cycle.

Use only the approved oils from AVENTICS. Further information can be found in the "Technical information" document (available in https://www.emerson.com/en-us/support).

R422101284

## Dimensions in inches







R422101284

## Dimensions in mm

