
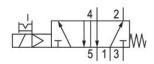
5791805270

AVENTICS Series 490/579/589 Directional Control Valves

The AVENTICS Series 490/579/589 have a robust polymer housing that can be mounted individually or as a block. They cover a large range of voltages and feature fast connections for pneumatic tubing.





Technical data

Industry Industrial
Activation Electrically
Valve type Poppet valve

Switching principle 5/2, with spring return

Valve function NC
Sealing principle Soft seal

Connection type Pipe connection
Manual override with detent

Compressed air connection output Ø 6x1

Nominal flow Qn 520 I/min

Min. working pressure 2 bar Max. working pressure 8 bar

Electrical connection type Plug

Electrical connection size ISO 15217, form C

Protection class with connection IP65

5791805270

Reverse polarity protection Protected against polarity reversal

Operational voltage 110 V AC
Operational voltage AC at 50 Hz 110 V

Voltage tolerance AC 50 Hz -10% / +15%

Operational voltage AC at 60 Hz 110 V

Voltage tolerance AC 60 Hz -10% / +15%

Pilot Internal
Coil width 20 mm
Holding power AC 50 Hz 3 VA
Holding power AC 60 Hz 2.4 VA
Switch-on power AC 50 Hz 4.2 VA
Switch-on power AC 60 Hz 3.4 VA

Duty cycle 100 %
Typ. switch-on time 27 ms
Typ. switch-off time 28 ms

Blocking principle Stacking valve

Can be assembled into blocks

Can be assembled into blocks

Min. ambient temperature $-15\,^{\circ}\text{C}$ Max. ambient temperature $50\,^{\circ}\text{C}$ Min. medium temperature $-15\,^{\circ}\text{C}$ Max. medium temperature $50\,^{\circ}\text{C}$

Medium Compressed air

Min. oil content of compressed air 0 mg/m³ Max. oil content of compressed air 1 mg/m³ Max. particle size 5 μ m

Weight 0.133 kg

Material

Housing material Polyamide

Seal material Acrylonitrile butadiene rubber

Polyurethane

Part No. 5791805270

5791805270

Technical information

At an ambient temperature of [[40] °C] the max. working pressure is [[10] bar].

Versions with voltage of less than 50 V DC do not have a protective ground.

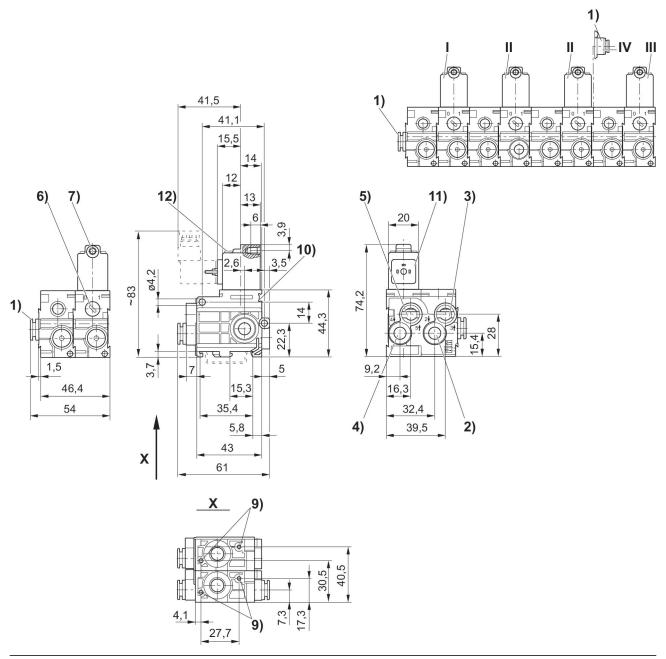
The min. control pressure must be adhered to, since otherwise faulty switching and valve failure may result!

The pressure dew point must be at least 15 °C less than ambient and medium temperature and may not exceed 3 °C.

The oil content of compressed air must remain constant during the life cycle.

Use only the approved oils from AVENTICS. Further information can be found in the "Technical information" document (available in https://www.emerson.com/en-us/support).

Dimensions



¹⁾ Port 1 2) Port 2 3) Port 3 4) Port 4 5) Port 5 6) Manual override 7) Core Ø for M5 8) Exhaust air must not be throttled 9) Pocket hole 6 mm deep for 3.5 self-tapping screw 10) mounting space for name plate 11) Coil can be rotated at 180° intervals 12) LED * Air connection module (item IV) mounted onto stacking valve (item II) permits additional air supply from right hand side. End valve (item III) not required.

I = Inlet valve, II = Stacking valve, III = End valve

* Order air connection module 5790000092 separately