
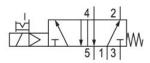
#### AVENTICS Series 490/579/589 Directional Control Valves

The AVENTICS Series 490/579/589 have a robust polymer housing that can be mounted individually or as a block. They cover a large range of voltages and feature fast connections for pneumatic tubing.





Technical data
Industry
Activation
Valve type
Switching principle
Valve function
Sealing principle
Connection type
Manual override

Compressed air connection output

Nominal flow Qn

Min. working pressure Max. working pressure

Electrical connection type Electrical connection size Protection class with connection Industrial Electrically Poppet valve 5/2, with spring return NC Soft seal Pipe connection with detent

Ø 6x1

520 l/min

2 bar 8 bar

Plug ISO 15217, form C IP65



# 5/2-directional valve, Series 579

5791805680

Reverse polarity protection Operational voltage Operational voltage AC at 50 Hz Voltage tolerance AC 50 Hz Operational voltage AC at 60 Hz Voltage tolerance AC 60 Hz	Protected against polarity reversal 230 V AC 230 V -10% / +15% 230 V -10% / +15%
Pilot	Internal
Coil width	20 mm
LED status display	Red
Holding power AC 50 Hz	2.5 VA
Holding power AC 60 Hz	2.2 VA
Switch-on power AC 50 Hz	3.4 VA
Switch-on power AC 60 Hz	3 VA
Duty cycle	100 %
Typ. switch-on time	27 ms
Typ. switch-off time	28 ms
Blocking principle	Stacking valve
Can be assembled into blocks	Can be assembled into blocks
	-15 °C
Min. ambient temperature Max. ambient temperature	50 °C
Max. ambient temperature Min. medium temperature	-15 °C
Max. medium temperature	50 °C
Max. medium temperature Medium	Compressed air
	•
Min. oil content of compressed air	0 mg/m <sup>3</sup>
Max. oil content of compressed air Max. particle size	1 mg/m³
ויומא. אמו ווטיב אבב	5 µm
Weight	0.133 kg

### Material

Housing material Seal material

Part No.

Polyamide Acrylonitrile butadiene rubber Polyurethane 5791805680





#### **Technical information**

At an ambient temperature of [[40] °C] the max. working pressure is [[10] bar].

Versions with voltage of less than 50 V DC do not have a protective ground.

The min. control pressure must be adhered to, since otherwise faulty switching and valve failure may result!

The pressure dew point must be at least 15 °C less than ambient and medium temperature and may not exceed 3 °C.

The oil content of compressed air must remain constant during the life cycle.

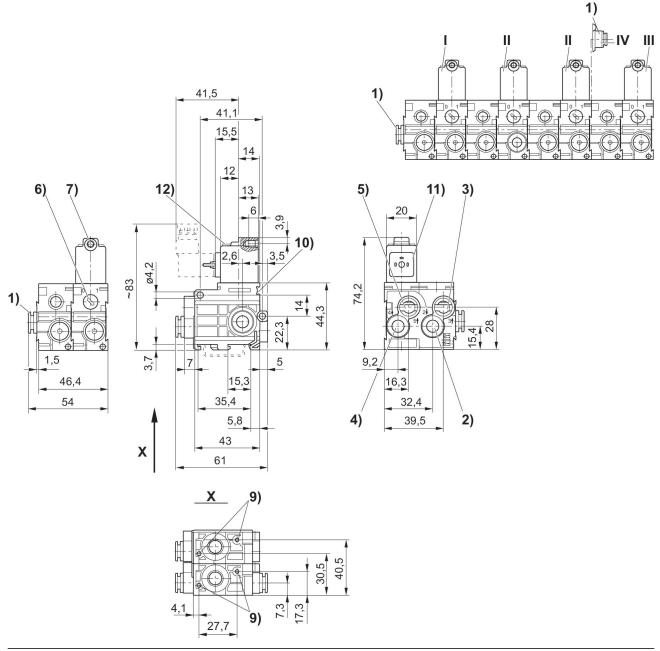
Use only the approved oils from AVENTICS. Further information can be found in the "Technical information" document (available in https://www.emerson.com/en-us/support).



## 5/2-directional valve, Series 579

5791805680

#### Dimensions



1) Port 1 2) Port 2 3) Port 3 4) Port 4 5) Port 5 6) Manual override 7) Core Ø for M5 8) Exhaust air must not be throttled 9) Pocket hole 6 mm deep for 3.5 self-tapping screw 10) mounting space for name plate 11) Coil can be rotated at 180° intervals 12) LED \* Air connection module (item IV) mounted onto stacking valve (item II) permits additional air supply from right hand side. End valve (item III) not required.

I = Inlet valve, II = Stacking valve, III = End valve \* Order air connection module 5790000092 separately

EMERSON 4