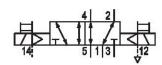
5/2-directional valve, Series 581, size 2

5812262160

ISO 5599-1, size 2, series 581

■ Qn = 2100 ... 2700 l/min





Technical data

Industry

Industrial

Activation

Electrically

Nominal flow Qn

2700 l/min

Switching principle

5/2

Compressed air connection output

Base plate ISO 5599-1

Working pressure min.

-0.95 bar

Working pressure max

10 bar

DC operating voltage

24 V

Voltage tolerance DC

-10% / +10%

Manual override

without detent

Electrical connection type

Plug

Electr. connection

3-pin

Actuating control

Double Solenoid

Sealing principle

Soft Seal

Pilot

External

Standards

ISO 5599-1

Pilot valve width

15 mm

Valve type

Spool valve



Blocking principle Single base plate principle

Connection type Plate connection

Compressed air connection input

Base plate ISO 5599-1

Compressed air connection, exhaust

Base plate ISO 5599-1

Compressed air connection pilot exhaust

Base plate ISO 5599-1 Power consumption DC

2.2 W

Flow conductance C

10.8 l/(s*bar)
Cable length

0.5 m

Frame size

ISO 2

Control pressure min.

1.5 bar

Control pressure max.

10 bar

Min. ambient temperature

-10 °C

Max. ambient temperature

50 °C

Min. medium temperature

-10 °C

Max. medium temperature

50 °C Medium Compressed air Max. particle size

50 µm

Oil content of compressed air min.

0 mg/m³

Oil content of compressed air max.

5 mg/m³

Protection class with connection

IP67

Protective circuit

Z-diode

Reverse polarity protection Protected against polarity reversal

LED status display

Green
Duty cycle
100 %

Typ. switch-on time

13 ms

Typ. switch-off time

13 ms

mounting screws with hexagon socket

Mounting screw tightening torque

3.5 Nm Weight 0.33 kg

Housing material

Polyamide fiber-glass reinforced

Seal material

Acrylonitrile butadiene rubber

Part No. 5812262160

Technical information

The min. control pressure must be adhered to, since otherwise faulty switching and valve failure may result!

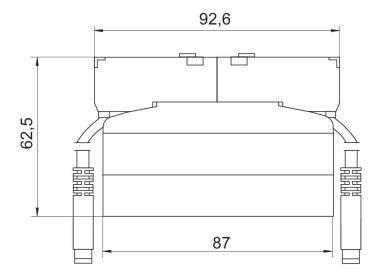
The pressure dew point must be at least 15 °C under ambient and medium temperature and may not exceed 3 °C .

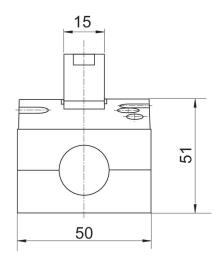
The oil content of compressed air must remain constant during the life cycle.

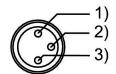
Use only the approved oils from AVENTICS. Further information can be found in the "Technical information" document (available in https://www.emerson.com/en-us/support).



Dimensions







Pin assignment 1) brown (+24 V) 2) green/yellow (ground) 3) blue (0 V)

