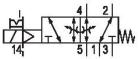
• Qn = 950 ... 1400 l/min

## AVENTICS Series 581 - Size 1 Standardized valves

The AVENTICS series 581 complies with the ISO 5599-1 valve standard. Due to the high degree of modularity, the series offers all valve functions, integrated throttle valves, various pilot coils and an extensive range of accessories.





## Technical data

Industry Industrial
Activation Electrically
Nominal flow Qn 1400 I/min

Switching principle 5/2, with spring return Compressed air connection output Base plate ISO 5599-1

Min. working pressure

-0.95 bar

Max. working pressure

10 bar

Operational voltage

24 V AC

Operational voltage AC at 50 Hz

24 V

Voltage tolerance AC 50 Hz -10% / +10% Manual override with detent

Electrical connection type Plug

Electrical connection size Form B, industry
Actuating control Single Solenoid

Sealing principle Soft seal
Pilot External
Standards ISO 5599-1
Pilot valve width 22 mm

Valve type Spool valve

5811113200

Blocking principle Single base plate principle

Connection type Plate connection

Return With spring return

Compressed air connection input Base plate ISO 5599-1

Compressed air connection, exhaust

Base plate ISO 5599-1

Base plate ISO 5599-1

Compressed air connection pilot exhaust M5
Holding power AC 50 Hz 8 VA
Switch-on power AC 50 Hz 10 VA
Flow conductance C 52 W6

Flow conductance C 5.2 l/(s\*bar)
Throttle with throttle

Frame size ISO 1

Min. control pressure 3 bar

Max. control pressure 10 bar

Min. ambient temperature -15 °C

Max. ambient temperature 50 °C

Min. medium temperature -15 °C

Max. medium temperature 50 °C

Medium Compressed air

Max. particle size50 μmMin. oil content of compressed air0 mg/m³Max. oil content of compressed air5 mg/m³Protection class with connectionIP65Duty cycle100 %Typ. switch-on time12 msTyp. switch-off time28 ms

Mounting screws with hexagon socket

Mounting screw tightening torque 2 Nm
Weight 0.23 kg

Housing material Polyamide fiber-glass reinforced Seal material Acrylonitrile butadiene rubber

Part No. 5811113200

## Technical information

The min. control pressure must be adhered to, since otherwise faulty switching and valve failure may result!

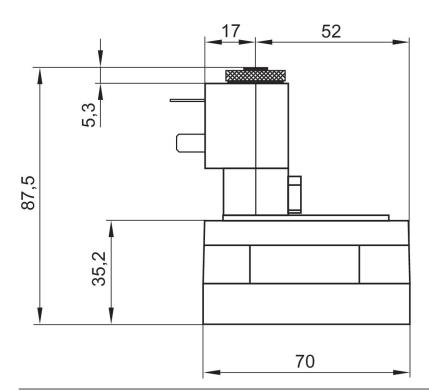
The pressure dew point must be at least 15 °C less than ambient and medium temperature and may not exceed 3 °C.

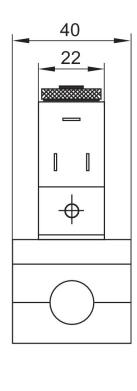
The oil content of compressed air must remain constant during the life cycle.

Use only the approved oils from AVENTICS. Further information can be found in the "Technical information" document (available in https://www.emerson.com/en-us/support).

5811113200

## **Dimensions**





The pilot valves can be loosened and turned through 180°.