

# C2MT-02424BBC04DE0

miniTwin

**SAFETY LIGHT CURTAINS** 





Illustration may differ

#### **Ordering information**

miniTwin2 as host for 2- or 3-device cascade, miniTwin2 as middle guest for 3-device cascade

| System connection                 | Extension connection              | Resolution | Length<br>of cable | Protective field height | Туре                 | Part no. |
|-----------------------------------|-----------------------------------|------------|--------------------|-------------------------|----------------------|----------|
| Male con-<br>nector<br>M12, 5-pin | Female<br>connector<br>M12, 5-pin | 24 mm      | 350 mm             | 240 mm<br>0             | C2MT-<br>2424BBC04DE | 1207887  |

This article includes 1 twin stick. Please order 2 for a functioning miniTwin2 system. Important notes: 1.) Concerns installation as a spare part: This type 2 device may be used as per section 1, paragraph (2a) of Machinery Directive 2006/42/EC within the EU as a spare part for identical PL d/SIL2 devices only if the machine was put on the market before May 10, 2015. Keep this note with your machine documentation. If the machine is resold, this note must be passed on to the next buyer. 2.) Concerns installation in new machines: Due to the amendment to the EN/IEC 61496-1 standard, this type 2 device may only be installed on new machines up to PLc/SIL1 as of May 10, 2015.

Other models and accessories → www.sick.com/miniTwin



#### Detailed technical data

#### **Features**

| System part             | 1 Twin-Stick  |
|-------------------------|---|
| Usage                   | miniTwin2 as host for 2- or 3-device cascade miniTwin2 as middle guest for 3-device cascade   |
| Mounting system type    | C-fix or L-fix bracket  |
| Resolution              | 24 mm   |
| Scanning range          |   |
| Minimum                 | 0 m 6 m   |
| Typical                 | 0 m 8 m   |
| Protective field height | 240 mm  |
| Response time           | ≤ 13 ms <sup>1)</sup>   |
| Synchronization         | Optical, without separate synchronization   |
| Items supplied          | Twin stick System plug C-Fix and L-Fix bracket, 2 pieces each Test rod with diameter corresponding to the resolution of the safety light curtain Safety instruction Mounting instructions Operating instructions for download |

 $<sup>^{1)}</sup>$  Standalone devices, no cascaded systems. Other response times can be found in the operating instructions.

#### Safety-related parameters

| Туре                   | Type 2 (IEC 61496-1)      |
|------------------------|---------------------------|
| Safety integrity level | SIL 1 (IEC 61508)         |
| Category               | Category 2 (EN ISO 13849) |

<sup>1)</sup> Between two requirements on a safety-related response of the device, at least 100 internal or external tests must be carried out.

<sup>2)</sup> The performance level does not include any specific requirements regarding aspects such as optical performance features. For more information, see page xx.

| Test rate (internal test)  | 47 /s  |
|--|--|
| Maximum demand rate  | 28 min <sup>-1</sup> (EN ISO 13849) <sup>1)</sup>                            |
| Performance level  | PL c (EN ISO 13849), Pay attention to optical characteristics! <sup>2)</sup> |
| $\mbox{PFH}_{\mbox{\scriptsize D}}$ (mean probability of a dangerous failure per hour) | Cascaded systems: 5.2 x 10 <sup>-8</sup> (EN ISO 13849)                      |
| T <sub>M</sub> (mission time)  | 20 years (EN ISO 13849)  |
| Safe state in the event of a fault   | At least one OSSD is in the OFF state.                                       |

<sup>1)</sup> Between two requirements on a safety-related response of the device, at least 100 internal or external tests must be carried out.

#### **Functions**

|                                  | Functions | Delivery status |
|----------------------------------|-----------|-----------------|
| Restart interlock                | 1         | Deactivated     |
| External device monitoring (EDM) | 1         | Deactivated     |
| Beam coding                      | Automatic |                 |

#### Interfaces

| System connection       | Male connector M12, 5-pin   |
|-------------------------|-----------------------------|
| Length of cable         | 350 mm                      |
| Conductor cross section | 0.34 mm <sup>2</sup>        |
| Permitted cable length  | $\leq$ 20 m $^{1)}$         |
| Extension connection    | Female connector M12, 5-pin |
| Length of cable         | 350 mm                      |
| Configuration method    | Hard wired                  |
| Display elements        | LEDs                        |

<sup>&</sup>lt;sup>1)</sup> Depending on load, power supply and wire cross-section. The technical specifications must be observed.

#### Electrical data

| Protection class                        | III (EN 61140)   |
|---|--|
| Supply voltage V <sub>S</sub>           | 24 V DC (19.2 V DC 28.8 V DC)  |
| Ripple                                  | ≤ 10 % <sup>1)</sup>   |
| Power consumption                       | $\leq$ 3 A $^{2)}$   |
| Output signal switching devices (OSSDs) |  |
| Type of output                          | PNP semiconductors, short-circuit protected, cross-circuit monitored <sup>3)</sup> |
| ON state, switching voltage HIGH        | 24 V DC (V <sub>S</sub> - 2.25 V DC V <sub>S</sub> )                               |
| OFF state, switching voltage LOW        | ≤ 2 V DC   |
| Current-carrying capacity per OSSD      | ≤ 300 mA   |

 $<sup>^{1)}</sup>$  Within the limits of  $V_S$ .

#### Mechanical data

| $\label{thm:consection} \mbox{Housing cross-section (incl. system connection)}$ | 15 mm x 32 mm             |
|---|---------------------------|
| Housing material  | Aluminum alloy ALMGSI 0.5 |

<sup>2)</sup> The performance level does not include any specific requirements regarding aspects such as optical performance features. For more information, see page xx.

 $<sup>^{2)}</sup>$  Maximum power consumption of a host/guest/guest system with 1,200 mm protective field height and a resolution of 14 mm.

 $<sup>^{3)}</sup>$  Applies to the voltage range between  $-30~\mathrm{V}$  and  $+30~\mathrm{V}$ .

## C2MT-02424BBC04DE0 | miniTwin

SAFETY LIGHT CURTAINS

| Weight                        | 95 g                            |
|-------------------------------|---------------------------------|
| Ambient data                  |                                 |
| Enclosure rating              | IP65 (EN 60529)                 |
| Ambient operating temperature | -20 °C +55 °C                   |
| Storage temperature           | -25 °C +70 °C                   |
| Air humidity                  | 15 % 95 %, Non-condensing       |
| Vibration resistance          | 5 g, 10 Hz 55 Hz (EN 60068-2-6) |
| Shock resistance              | 10 g, 16 ms (EN 60068-2-27)     |
| Other information             |                                 |
| Wave length                   | 850 nm                          |
| Classifications               |                                 |
| ECLASS 5.0                    | 27272704                        |
| ECLASS 5.1.4                  | 27272704                        |
| ECLASS 6.0                    | 27272704                        |
| ECLASS 6.2                    | 27272704                        |
| ECLASS 7.0                    | 27272704                        |
| ECLASS 8.0                    | 27272704                        |
| ECLASS 8.1                    | 27272704                        |
| ECLASS 9.0                    | 27272704                        |

27272704

27272704

27272704

EC002549

EC002549

EC002549

EC002549

46171620

ECLASS 10.0

ECLASS 11.0

ECLASS 12.0

**ETIM 5.0** 

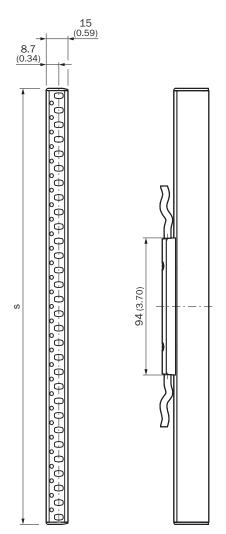
**ETIM 6.0** 

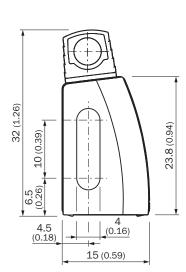
**ETIM 7.0** 

**ETIM 8.0** 

UNSPSC 16.0901

### Dimensional drawing (Dimensions in mm (inch))

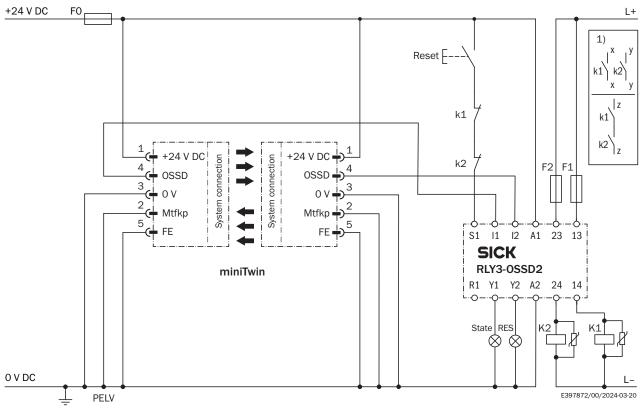




S = protective field height = housing length

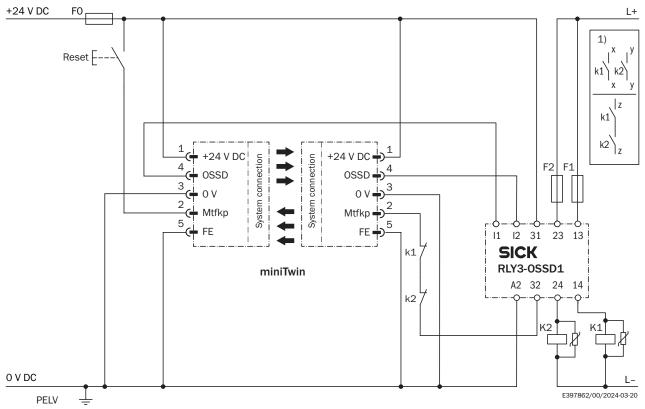
#### Connection diagram

miniTwin safety light curtain to RLY3-OSSD2 safety relay with restart interlock and external device monitoring



① Output circuits: These contacts must be incorporated into the control such that the dangerous state is brought to an end if the output circuit is open. For categories 4 and 3, they must be incorporated on dual-channels (x, y paths). Single-channel incorporation into the control (z path) is only possible with a single-channel control and taking the risk analysis into account.

miniTwin safety light curtain to RLY3-OSSD1 safety relay with restart interlock and external device monitoring



① Output circuits: These contacts must be incorporated into the control such that the dangerous state is brought to an end if the output circuit is open. For categories 4 and 3, they must be incorporated on dual-channels (x, y paths). Single-channel incorporation into the control (z path) is only possible with a single-channel control and taking the risk analysis into account.

#### Recommended accessories

Other models and accessories → www.sick.com/miniTwin

|                              | Brief description  | Туре                      | Part no. |  |
|------------------------------|--|---------------------------|----------|--|
| Alignment aid                | Alignment aids   |                           |          |  |
|                              | Laser alignment aid for various sensors, laser class 2 (IEC 60825). Do not look into the beam!, 19 mm x 67.3 mm x 66.9 mm                                    | AR60                      | 1015741  |  |
|                              | Adapter AR60 for miniTwin4 and miniTwin2   | AR60 adapter,<br>miniTwin | 4064710  |  |
| Test and moni                | itoring tools  |                           |          |  |
|                              | 24 mm diameter, 250 mm length  | Test rod 24 mm            | 2045592  |  |
| Mounting brackets and plates |  |                           |          |  |
| il.                          | 2 pieces, Bracket for miniTwin, for all protective field heights, scope of delivery: 2 C-Fix brackets and 2 L-Fix brackets (suitable for 2 miniTwin devices) | BEF-<br>3AAAOMKU2SO4      | 2045843  |  |

|        | Brief description   | Туре                       | Part no. |
|--------|---|----------------------------|----------|
|        | 2 pieces, O-Fix bracket, 2 pieces, for all sizes, for all protective field heights  | BEF-3SHAEMKU2              | 2045835  |
| Others |   |                            |          |
|        | <ul> <li>Connection type head A: Female connector, M12, 5-pin, straight, A-coded</li> <li>Description: Unshielded</li> <li>Connection systems: Screw-type terminals</li> <li>Permitted cross-section: ≤ 0.75 mm²</li> <li>Note: Test voltage 1.0 kV eff/60 s, insulation group C to VDE 0110</li> </ul>   | DOS-1205-GX                | 6047950  |
|        | <ul> <li>Connection type head A: Male connector, M12, 5-pin, straight, A-coded</li> <li>Description: Unshielded, Head A: male connector, M12, 5-pin, straight, unshielded, for cable diameter 4 mm 6 mm Head B: -</li> <li>Connection systems: Screw-type terminals</li> <li>Permitted cross-section: ≤ 0.75 mm²</li> <li>Note: For field bus technology</li> </ul>   | STE-1205-G                 | 6022083  |
| 100    | <ul> <li>Cable: 160 mm</li> <li>Description: Unshielded, miniTwin system plug for cascade, system connection: Cable with M12 male connector, 5-pin, extension connection: Cable with M12 female connector, 5-pin, length of cable: 160 mm each</li> </ul>   | Cascade system plug        | 2046452  |
|        | <ul> <li>Cable: 350 mm</li> <li>Description: Unshielded, miniTwin system plug for cascade, system connection: Cable with M12 male connector, 5-pin, extension connection: Cable with M12 female connector, 5-pin, length of cable: 350 mm each</li> </ul>   | Cascade system plug        | 2046454  |
| 18/    | <ul> <li>Cable: 700 mm</li> <li>Description: Unshielded, miniTwin system plug for cascade, system connection: Cable with M12 male connector, 5-pin, extension connection: Cable with M12 female connector, 5-pin, length of cable: 700 mm each</li> </ul>   | Cascade system plug        | 2046456  |
|        | <ul> <li>Cable: 10 m</li> <li>Description: Unshielded, miniTwin system plug for standalone, system connection:<br/>Cable, flying leads, 5-wire, length of cable: 10 m</li> </ul>  | Stand-alone<br>system plug | 2051290  |
|        | <ul> <li>Connection type head A: Female connector, M12, 5-pin, straight, A-coded</li> <li>Description: Unshielded, Head A: female connector, M12, 5-pin, straight, unshielded, for cable diameter 4 mm 6 mm Head B: -</li> <li>Connection systems: Screw-type terminals</li> <li>Permitted cross-section: ≤ 0.75 mm²</li> </ul>   | DOS-1205-G                 | 6009719  |
| 4.4    | <ul> <li>Connection type head A: Female connector, M12, 5-pin, straight, A-coded</li> <li>Connection type head B: Male connector, M12, 5-pin, straight, A-coded</li> <li>Signal type: Sensor/actuator cable</li> <li>Cable: 1 m, 5-wire, PUR, halogen-free</li> <li>Description: Sensor/actuator cable, unshielded</li> <li>Application: Zones with oils and lubricants, Drag chain operation, Robot</li> </ul> | YF2A15-<br>010UB5M2A15     | 2096007  |
| k to   | <ul> <li>Connection type head A: Female connector, M12, 5-pin, straight, A-coded</li> <li>Connection type head B: Male connector, M12, 5-pin, straight, A-coded</li> <li>Signal type: Sensor/actuator cable</li> <li>Cable: 2 m, 5-wire, PUR, halogen-free</li> <li>Description: Sensor/actuator cable, unshielded</li> <li>Application: Zones with oils and lubricants, Drag chain operation, Robot</li> </ul> | YF2A15-<br>020UB5M2A15     | 2096009  |
|        | <ul> <li>Connection type head A: Female connector, M12, 5-pin, straight, A-coded</li> <li>Connection type head B: Flying leads</li> <li>Signal type: Sensor/actuator cable</li> <li>Cable: 5 m, 5-wire, PVC</li> <li>Description: Sensor/actuator cable, unshielded</li> <li>Application: Zones with chemicals</li> </ul>   | YF2A15-<br>050VB5XLEAX     | 2096240  |
| 40     | <ul> <li>Connection type head A: Female connector, M12, 5-pin, straight, A-coded</li> <li>Connection type head B: Flying leads</li> <li>Signal type: Sensor/actuator cable</li> <li>Cable: 10 m, 5-wire, PVC</li> <li>Description: Sensor/actuator cable, unshielded</li> <li>Application: Zones with chemicals</li> </ul>  | YF2A15-<br>100VB5XLEAX     | 2096241  |

# C2MT-02424BBC04DE0 | miniTwin

SAFETY LIGHT CURTAINS

|          | Brief description  | Туре                   | Part no. |
|----------|--|------------------------|----------|
| <b>1</b> | <ul> <li>Connection type head A: Female connector, M12, 5-pin, straight, A-coded</li> <li>Connection type head B: Flying leads</li> <li>Signal type: Sensor/actuator cable</li> <li>Cable: 15 m, 5-wire, PVC</li> <li>Description: Sensor/actuator cable, unshielded</li> <li>Application: Zones with chemicals</li> </ul> | YF2A15-<br>150VB5XLEAX | 2096242  |

### SICK AT A GLANCE

SICK is one of the leading manufacturers of intelligent sensors and sensor solutions for industrial applications. A unique range of products and services creates the perfect basis for controlling processes securely and efficiently, protecting individuals from accidents and preventing damage to the environment.

We have extensive experience in a wide range of industries and understand their processes and requirements. With intelligent sensors, we can deliver exactly what our customers need. In application centers in Europe, Asia and North America, system solutions are tested and optimized in accordance with customer specifications. All this makes us a reliable supplier and development partner.

Comprehensive services complete our offering: SICK LifeTime Services provide support throughout the machine life cycle and ensure safety and productivity.

For us, that is "Sensor Intelligence."

## **WORLDWIDE PRESENCE:**

Contacts and other locations -www.sick.com

