

DFS60B-TECC02540

DFS60

INCREMENTAL ENCODERS





Ordering information

Туре	Part no.
DFS60B-TECC02540	1037934

Other models and accessories → www.sick.com/DFS60

Illustration may differ



Detailed technical data

Safety-related parameters

MTTF _D (mean time to dangerous failure)	300 years (EN ISO 13849-1) 1)
--	-------------------------------

¹⁾ This product is a standard product and does not constitute a safety component as defined in the Machinery Directive. Calculation based on nominal load of components, average ambient temperature 40°C, frequency of use 8760 h/a. All electronic failures are considered hazardous. For more information, see document no. 8015532.

Performance

Pulses per revolution	2,540 ¹⁾
Measuring step	90°, electric/pulses per revolution
Measuring step deviation at non binary number of lines	± 0.01°
Error limits	± 0.05°

 $^{^{1)}}$ See maximum revolution range.

Interfaces

Communication interface	Incremental
Communication Interface detail	TTL / RS-422
Number of signal channels	6-channel
Initialization time	40 ms
Output frequency	≤ 600 kHz
Load current	≤ 30 mA
Power consumption	≤ 0.5 W (without load)

Electronics

Connection type	Male connector, M12, 8-pin, radial
Supply voltage	10 32 V
Reference signal, number	1
Reference signal, position	90°, electric, logically gated with A and B
Reverse polarity protection	✓
Short-circuit protection of the outputs	✓ ¹⁾

 $^{^{1)}}$ Short-circuit opposite to another channel or GND permissable for maximum 30 s.

Mechanics

Mechanical design	Through hollow shaft
Shaft diameter	12 mm
Weight	+ 0.2 kg
Shaft material	Stainless steel
Flange material	Aluminum
Housing material	Aluminum die cast
Start up torque	0.8 Ncm (+20 °C)
Operating torque	0.6 Ncm (+20 °C)
Permissible movement static	± 0.3 mm (radial) ± 0.5 mm (axial)
Permissible movement dynamic	± 0.1 mm (radial) ± 0.2 mm (axial)
Operating speed	≤ 6,000 min ^{-1 1)}
Moment of inertia of the rotor	40 gcm ²
Bearing lifetime	3.6 x 10^10 revolutions
Angular acceleration	≤ 500,000 rad/s²

 $^{^{1)}}$ Allow for self-heating of 3.3 K per 1,000 rpm when designing the operating temperature range.

Ambient data

EMC	According to EN 61000-6-2 and EN 61000-6-4
Enclosure rating	IP65, Housing side, male connector (IEC 60529) ¹⁾ IP65, shaft side (IEC 60529)
Permissible relative humidity	90 % (Condensation not permitted)
Operating temperature range	-40 °C +100 °C ²⁾ -30 °C +100 °C ³⁾
Storage temperature range	-40 °C +100 °C, without package
Resistance to shocks	70 g, 6 ms (EN 60068-2-27)
Resistance to vibration	30 g, 10 Hz 2,000 Hz (EN 60068-2-6)

¹⁾ With mating connector fitted.

Classifications

ECLASS 5.0	27270501
ECLASS 5.1.4	27270501
ECLASS 6.0	27270590
ECLASS 6.2	27270590
ECLASS 7.0	27270501
ECLASS 8.0	27270501
ECLASS 8.1	27270501
ECLASS 9.0	27270501
ECLASS 10.0	27270501
ECLASS 11.0	27270501

²⁾ Stationary position of the cable.

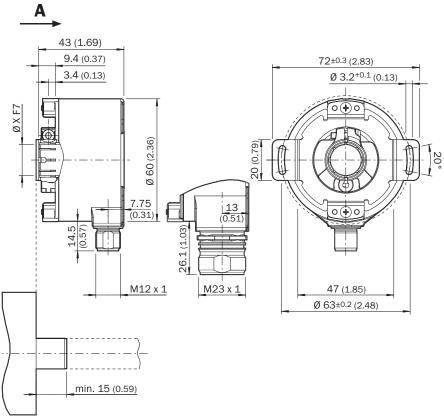
³⁾ Flexible position of the cable.

DFS60B-TECC02540 | DFS60

INCREMENTAL ENCODERS

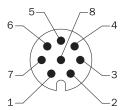
ECLASS 12.0	27270501
ETIM 5.0	EC001486
ETIM 6.0	EC001486
ETIM 7.0	EC001486
ETIM 8.0	EC001486
UNSPSC 16.0901	41112113

Dimensional drawing (Dimensions in mm (inch))



① Cable diameter = 5.6 mm + /- 0.2 mm bend radius = 30 mm

PIN assignment



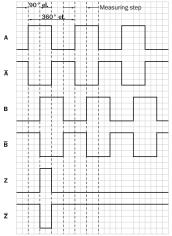
View of M12 male device connector on encoder

housing on encoder side. Connected to	PIN Male connector M12, 8-pin	PIN Male connec- tor M23, 12-pin	Wire colors (ca- ble connection)	TTL/HTL signal	Sin/Cos 1.0 V _{PP}	Explanation
3 1 Black B SIN- Signal wire 4 8 Pink B SIN+ Signal wire 5 4 Yellow Z Z Signal wire 6 3 Purple Z Z Signal wire 7 10 Blue GND GND Ground connection 8 12 Red +Us +Us Supply voltage - 9 - N.c. N.c. Not assigned - 2 - N.c. N.c. Not assigned - 11 - N.c. N.c. N.c. Set zero pulse 1) Orange O-SET 1 N.c. Screen Screen connected to housing on encoder side. Connected to	1	6	Brown	_A	COS-	Signal wire
4 8 Pink B SIN+ Signal wire 5 4 Yellow Z Z Signal wire 6 3 Purple Z Z Signal wire 7 10 Blue GND GND Ground connection 8 12 Red +Us +Us Supply voltage - 9 - N.c. N.c. Not assigned - 2 - N.c. N.c. Not assigned - 11 - N.c. N.c. N.c. Not assigned - 7 Orange O-SET 1) N.c. Set zero pulse 1) Screen Screen Screen Screen connected to housing on encoder side. Connected to	2	5	White	Α	COS+	Signal wire
5 4 Yellow TZ TZ Signal wire 6 3 Purple Z Z Signal wire 7 10 Blue GND GND Ground connection 8 12 Red +Us +Us Supply voltage - 9 - N.c. N.c. Not assigned - 2 - N.c. N.c. Not assigned - 11 - N.c. N.c. Not assigned - 7 Orange O-SET 1) N.c. Set zero pulse 1) Screen Screen Screen Screen connected to housing on encoder side. Connected to	3	1	Black	⁻ в	SIN-	Signal wire
6 3 Purple Z Z Signal wire 7 10 Blue GND GND Ground connection 8 12 Red +U _S +U _S Supply voltage - 9 - N.c. N.c. Not assigned - 2 - N.c. N.c. Not assigned - 11 - N.c. N.c. Not assigned - 7 Orange 0-SET 1 N.c. Set zero pulse 1) Screen Screen Screen connected to housing on encoder side. Connected to	4	8	Pink	В	SIN+	Signal wire
7 10 Blue GND GND Ground connection 8 12 Red +U _S +U _S Supply voltage - 9 - N.c. N.c. N.c. Not assigned - 11 - N.c. N.c. N.c. Not assigned - 7 1 Orange O-SET 1 N.c. Set zero pulse 1) Screen	5	4	Yellow	_Z	_Z	Signal wire
8 12 Red +U _S +U _S Supply voltage - 9 - N.c. N.c. N.c. Not assigned - 2 - N.c. N.c. N.c. Not assigned - 11 - N.c. N.c. Not assigned - 7 1) Orange O-SET 1) N.c. Set zero pulse 1) Screen Screen Screen Screen Screen Screen Screen connected to housing on encoder side. Connected to	6	3	Purple	Z	Z	Signal wire
- 9 - N.c. N.c. Not assigned - 2 - N.c. N.c. Not assigned - 11 - N.c. N.c. Not assigned - 7 1 Orange O-SET 1 N.c. Set zero pulse 1) Screen Screen Screen Screen Screen Screen Screen Screen connected to housing on encoder side. Connected to	7	10	Blue	GND	GND	Ground connection
- 2 - N.c. N.c. Not assigned - 11 - N.c. N.c. Not assigned - 7 1) Orange O-SET 1) N.c. Set zero pulse 1) Screen Screen Screen Screen Screen Screen Screen connected to housing on encoder side. Connected to	8	12	Red	+U _S	+U _S	Supply voltage
- 11 - N.c. N.c. Not assigned - 7 1) Orange O-SET 1) N.c. Set zero pulse 1) Screen Screen Screen Screen Screen Screen Screen connected to housing on encoder side. Connected to	-	9	-	N.c.	N.c.	Not assigned
- 7 ¹⁾ Orange O-SET ¹⁾ N.c. Set zero pulse 1) Screen Screen Screen Screen Screen Screen connected to housing on encoder side. Connected to	-	2	-	N.c.	N.c.	Not assigned
Screen Screen Screen Screen Screen Screen Screen Screen connected to housing on encoder side. Connected to	-	11	-	N.c.	N.c.	Not assigned
housing on encoder side. Connected to	-	7 1)	Orange	0-SET 1)	N.c.	
side.	Screen	Screen	Screen	Screen	Screen	side. Connected to ground on control

For electrical interfaces only: M, U, V, W with 0-SET function on PIN 7 on M23 plug. The 0-SET input is used to set the zero pulse to the current shaft position. If the 0-SET input is applied to US for longer than 250 ms after it has previously been open or applied to GND for at least 1,000 ms, the current shaft position is assigned zero pulse signal "Z".

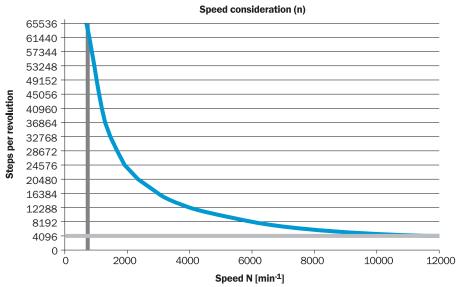
Diagrams

Signal outputs



CW with view on the encoder shaft in direction "A", compare dimensional drawing.

Maximum revolution range



Supply voltage	Output
4,5 V 5,5 V	ΠL
10 V 32 V	ΠL
10 V 32 V	HTL

Recommended accessories

Other models and accessories → www.sick.com/DFS60

	Brief description	Туре	Part no.
Flanges			
	Description: Standard stator coupling	BEF-DS00XFX	2056812
Other mounting	ng accessories		
1	Description: Bearing bracket for hollow shaft encoders, fastening screws included the Bearing Block is intended for very large radial and axial shaft loads. Particularly for application on: Belt pulleys, Chain pinions, Friction wheels. It is designed this way to enable fitting of encoder with blind hollow shaft with ø 12 mm. Operating speed max. 6,000 rpm^-1, axial shaft load 100 N, radial shaft load 100 N, bearing service life 3.6 x 10^9 revolutions Items supplied: Fastening screws included	BEF-FA-B12-010	2042728
	 Description: Clamping ring for metal hollow shafts Details: Metal 	BEF-KR-M	2064709

	Brief description	Туре	Part no.	
Others				
	 Connection type head A: Female connector, M12, 8-pin, straight Connection type head B: Flying leads Signal type: Incremental, SSI Cable: 2 m, 8-wire, PUR, halogen-free Description: Incremental, SSI, shielded, Head A: female connector, M12, 8-pin, straight Head B: cable Cable: suitable for drag chain, PVC, shielded, 4 x 2 x 0.25 mm², Ø 7.0 mm Connection systems: Flying leads 	DOL-1208-G02MAC1	6032866	
	 Connection type head A: Female connector, M12, 8-pin, straight Connection type head B: Flying leads Signal type: Incremental, SSI Cable: 5 m, 8-wire, PUR, halogen-free Description: Incremental, SSI, shielded, Head A: female connector, M12, 8-pin, straight Head B: cable Cable: suitable for drag chain, PVC, shielded, 4 x 2 x 0.25 mm², Ø 7.0 mm Connection systems: Flying leads 	DOL-1208-G05MAC1	6032867	
	 Connection type head A: Female connector, M12, 8-pin, straight Connection type head B: Flying leads Signal type: Incremental, SSI Cable: 10 m, 8-wire, PUR, halogen-free Description: Incremental, SSI, shielded, Head A: female connector, M12, 8-pin, straight Head B: cable Cable: suitable for drag chain, PVC, shielded, 4 x 2 x 0.25 mm², Ø 7.0 mm Connection systems: Flying leads 	DOL-1208-G10MAC1	6032868	
	 Connection type head A: Female connector, M12, 8-pin, straight Connection type head B: Flying leads Signal type: Incremental, SSI Cable: 20 m, 8-wire, PUR, halogen-free Description: Incremental, SSI, shielded, Head A: female connector, M12, 8-pin, straight Head B: cable Cable: suitable for drag chain, PVC, shielded, 4 x 2 x 0.25 mm², Ø 7.0 mm Connection systems: Flying leads 	DOL-1208-G20MAC1	6032869	
	 Connection type head A: Female connector, M12, 8-pin, straight, A-coded Signal type: Incremental, SSI Cable: CAT5, CAT5e Description: Incremental, SSI, shielded, Head A: female connector, M12, 8-pin, straight, A encoded, shielded, for cable diameter 4 mm 8 mm Head B: - Operating temperature: -40 °C +85 °C Connection systems: IDC quick connection Permitted cross-section: 0.14 mm² 0.34 mm² 	DOS-1208-GA01	6045001	
	Connection type head A: Female connector, M12, 8-pin, angled Connection type head B: Flying leads Signal type: HIPERFACE®, Incremental Cable: 2 m, 8-wire, PUR, halogen-free Description: HIPERFACE®, Incremental, shielded	DOL-1208-W02MAC1	6037724	
	 Connection type head A: Female connector, M12, 8-pin, angled Connection type head B: Flying leads Signal type: HIPERFACE[®], Incremental Cable: 5 m, 8-wire, PUR, halogen-free Description: HIPERFACE[®], Incremental, shielded 	DOL-1208-W05MAC1	6037725	
	 Connection type head A: Female connector, M12, 8-pin, angled Connection type head B: Flying leads Signal type: HIPERFACE[®], Incremental Cable: 10 m, 8-wire, PUR, halogen-free Description: HIPERFACE[®], Incremental, shielded 	DOL-1208-W10MAC1	6037726	

	Brief description	Туре	Part no.
	Connection type head A: Female connector, M12, 8-pin, angled Connection type head B: Flying leads Signal type: HIPERFACE®, Incremental Cable: 20 m, 8-wire, PUR Description: HIPERFACE®, Incremental, shielded	DOL-1208-W20MAC1	6037727
	 Connection type head A: Female connector, M12, 8-pin, angled Connection type head B: Flying leads Cable: 2 m, 8-wire, PVC Description: Shielded Connection systems: Flying leads 	DOL-1208-W02MA	6020992
//>	 Connection type head A: Female connector, M12, 8-pin, angled Connection type head B: Flying leads Signal type: Sensor/actuator cable Cable: 2 m, 8-wire, PUR, halogen-free Description: Sensor/actuator cable, shielded Connection systems: Flying leads 	DOL-1208- W02MAS01	6029224
9	 Connection type head A: Female connector, M12, 8-pin, angled Connection type head B: Flying leads Cable: 2 m, 8-wire, PUR, halogen-free Description: Unshielded, Cable, M12, 8-pin, angled connector female with molded cable, 2 m, PUR halogen free 	DOL-1208-W02MC	6035623
	 Connection type head A: Female connector, M12, 8-pin, angled Connection type head B: Flying leads Cable: 5 m, 8-wire, PVC Description: Shielded Connection systems: Flying leads 	DOL-1208-W05MA	6021033
9	 Connection type head A: Female connector, M12, 8-pin, angled Connection type head B: Flying leads Cable: 5 m, 8-wire, PUR Description: Unshielded, Cable, M12, 8-pin, angled connector female with molded cable, 5 m, PUR halogen free 	DOL-1208-W05MC	6035624
9	 Connection type head A: Female connector, M12, 8-pin, angled Connection type head B: Flying leads Cable: 10 m, 8-wire, PUR, halogen-free Description: Unshielded, Cable, M12, 8-pin, angled connector female with molded cable, 10 m, PUR halogen free 	DOL-1208-W10MC	6035625

SICK AT A GLANCE

SICK is one of the leading manufacturers of intelligent sensors and sensor solutions for industrial applications. A unique range of products and services creates the perfect basis for controlling processes securely and efficiently, protecting individuals from accidents and preventing damage to the environment.

We have extensive experience in a wide range of industries and understand their processes and requirements. With intelligent sensors, we can deliver exactly what our customers need. In application centers in Europe, Asia and North America, system solutions are tested and optimized in accordance with customer specifications. All this makes us a reliable supplier and development partner.

Comprehensive services complete our offering: SICK LifeTime Services provide support throughout the machine life cycle and ensure safety and productivity.

For us, that is "Sensor Intelligence."

WORLDWIDE PRESENCE:

Contacts and other locations -www.sick.com

