DFS60E-TEEL00S02 DFS60

INCREMENTAL ENCODERS



DFS60E-TEEL00S02 | DFS60

INCREMENTAL ENCODERS

Illustration may differ

Ordering information

Туре	Part no.
DFS60E-TEEL00S02	1061094

Other models and accessories → www.sick.com/DFS60



Detailed technical data

Features	
Special device	1
Specialty	Stator coupling 2059368 premounted
Standard reference device	DFS60E-TEEL00360, 1054197
Safety-related parameters	
$\ensuremath{MTTF}_{\ensuremath{D}}$ (mean time to dangerous failure)	300 years (EN ISO 13849-1) ¹⁾

¹⁾ This product is a standard product and does not constitute a safety component as defined in the Machinery Directive. Calculation based on nominal load of components, average ambient temperature 40°C, frequency of use 8760 h/a. All electronic failures are considered hazardous. For more information, see document no. 8015532.

Performance

Pulses per revolution	360 ¹⁾
Measuring step	90°, electric/pulses per revolution
Measuring step deviation at non binary number of lines	± 0.2°
Error limits	± 0.3°

¹⁾ See maximum revolution range.

Interfaces

Communication interface	Incremental
Communication Interface detail	HTL / Push pull
Number of signal channels	6-channel
Initialization time	40 ms
Output frequency	≤ 300 kHz
Load current	≤ 30 mA
Power consumption	≤ 0.5 W (without load)
Electronics	
Connection type	Cable, 8-wire, universal, 3 m ¹⁾
Supply voltage	10 32 V
Reference signal, number	1
Reference signal, position	90°, electric, logically gated with A and B

¹⁾ The universal cable connection is positioned so that it is possible to lay it without bends in a radial or axial direction.

 $^{\rm 2)}$ Short-circuit opposite to another channel, US or GND permissable for maximum 30 s.

DFS60E-TEEL00S02 | DFS60

INCREMENTAL ENCODERS

Reverse polarity protection	1
Short-circuit protection of the outputs	✓ ²⁾

¹⁾ The universal cable connection is positioned so that it is possible to lay it without bends in a radial or axial direction.

 $^{\rm 2)}$ Short-circuit opposite to another channel, US or GND permissable for maximum 30 s.

Mechanics

moonamoo	
Mechanical design	Through hollow shaft
Shaft diameter	12 mm
Weight	+ 0.2 kg
Shaft material	Stainless steel
Flange material	Aluminum
Housing material	Aluminum die cast
Start up torque	0.8 Ncm (+20 °C)
Operating torque	0.6 Ncm (+20 °C)
Permissible movement static	± 0.3 mm (radial) ± 0.5 mm (axial)
Permissible movement dynamic	± 0.1 mm (radial) ± 0.2 mm (axial)
Operating speed	≤ 6,000 min ^{-1 1)}
Moment of inertia of the rotor	40 gcm ²
Bearing lifetime	3.6 x 10^10 revolutions
Angular acceleration	≤ 500,000 rad/s²

 $^{1)}\,\text{Allow}$ for self-heating of 3.3 K per 1,000 rpm when designing the operating temperature range.

Ambient data

ECLASS 8.0

ECLASS 8.1

ECLASS 9.0

ECLASS 10.0

ECLASS 11.0

EMC	According to EN 61000-6-2 and EN 61000-6-4
Enclosure rating	IP65, housing side, cable connection (IEC 60529) IP65, shaft side (IEC 60529)
Permissible relative humidity	90 % (Condensation not permitted)
Operating temperature range	0 °C +85 °C
Storage temperature range	-40 °C +100 °C, without package
Resistance to shocks	50 g, 6 ms (EN 60068-2-27)
Resistance to vibration	20 g, 10 Hz 2,000 Hz (EN 60068-2-6)
Classifications	
ECLASS 5.0	27270501
ECLASS 5.1.4	27270501
ECLASS 6.0	27270590
ECLASS 6.2	27270590
ECLASS 7.0	27270501

27270501

27270501

27270501

27270501

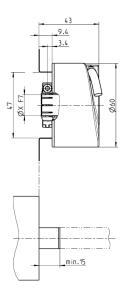
27270501

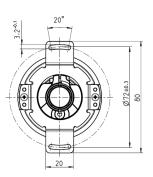
DFS60E-TEEL00S02 | DFS60

INCREMENTAL ENCODERS

ECLASS 12.0	27270501
ETIM 5.0	EC001486
ETIM 6.0	EC001486
ETIM 7.0	EC001486
ETIM 8.0	EC001486
UNSPSC 16.0901	41112113

Dimensional drawing (Dimensions in mm (inch))



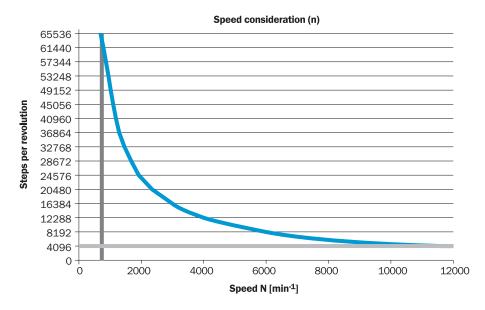


PIN assignment

Core	HTL signal	Explanation	
colors			
Brown	A_	Signal cable	
White	A	Signal cable	
Black	B	Signal cable	
Pink	В	Signal cable	
Yellow	Ζ_	Signal cable	
Lilac	Z	Signal cable	
Blue	GND	Ground connection of the encoder	
Red	+U _s	Supply voltage (volt free to housing)	
Shield	Shield	Shield connected to housing on side of encoder. Connected to ground on side of control.	
		Connected to ground on side of control.	

Diagrams

Maximum revolution range



SICK AT A GLANCE

SICK is one of the leading manufacturers of intelligent sensors and sensor solutions for industrial applications. A unique range of products and services creates the perfect basis for controlling processes securely and efficiently, protecting individuals from accidents and preventing damage to the environment.

We have extensive experience in a wide range of industries and understand their processes and requirements. With intelligent sensors, we can deliver exactly what our customers need. In application centers in Europe, Asia and North America, system solutions are tested and optimized in accordance with customer specifications. All this makes us a reliable supplier and development partner.

Comprehensive services complete our offering: SICK LifeTime Services provide support throughout the machine life cycle and ensure safety and productivity.

For us, that is "Sensor Intelligence."

WORLDWIDE PRESENCE:

Contacts and other locations -www.sick.com



Online data sheet

