

IMB08-02BNSVU5K

IMB

INDUCTIVE PROXIMITY SENSORS



INDUCTIVE PROXIMITY SENSORS

Ordering information

Туре	Part no.
IMB08-02BNSVU5K	1086821

Included in delivery: BEF-MU-M08N (1)

Other models and accessories → www.sick.com/IMB

Illustration may differ



Detailed technical data

Features

reatures	
Housing	Metric
Housing	Short-body
Thread size	M8 x 1
Diameter	Ø 8 mm
Sensing range S _n	2 mm
Safe sensing range S _a	1.62 mm
Installation type	Flush
Switching frequency	4,000 Hz
Connection type	Cable, 3-wire, 5 m
Switching output	NPN
Output function	NO
Electrical wiring	DC 3-wire
Enclosure rating	IP68 ¹⁾ IP69K ²⁾
Special features	Resistant against coolant lubricants, Visual adjustment indicator, Temperature resistance
Special applications	Zones with coolants and lubricants, Mobile machines, Difficult application conditions
Items supplied	Mounting nut, V2A stainless steel, with locking teeth (2x)

¹⁾ According to EN 60529.

Mechanics/electronics

Supply voltage	10 V DC 30 V DC
Ripple	≤ 10 %

 $^{^{1)}}$ At I $_{\rm a}$ max.

²⁾ According to ISO 20653:2013-03.

 $^{^{\}rm 2)}$ Supply voltage $\rm U_B$ and constant ambient temperature Ta.

³⁾ Of St

 $^{^{}m 4)}$ When using the non-toothed side of the nut.

 $^{^{5)}\,\}mbox{Valid}$ if toothed side of nut is used.

Voltage drop	\leq 2 V $^{1)}$
Hysteresis	3 % 20 %
Reproducibility	≤ 2 % ^{2) 3)}
Temperature drift (of S _r)	± 10 %
EMC	According to EN 60947-5-2
Continuous current I _a	≤ 200 mA
No load current	≤ 10 mA
Cable material	PUR
Conductor size	0.14 mm ²
Cable diameter	Ø 3 mm
Short-circuit protection	✓
Power-up pulse protection	✓
Power-up pulse protection Shock and vibration resistance	\checkmark 100 g / 11 ms / 1000 cycles; 150 g / 1 Mio cycles; 10 Hz 55 Hz, 1 mm / 55 Hz 500 Hz / 15 g
	100 g / 11 ms / 1000 cycles; 150 g / 1 Mio cycles; 10 Hz 55 Hz, 1 mm / 55 Hz 500 Hz /
Shock and vibration resistance	$100~{\rm g}/11~{\rm ms}/1000$ cycles; $150~{\rm g}/1$ Mio cycles; $10~{\rm Hz}$ $55~{\rm Hz},1~{\rm mm}/55~{\rm Hz}$ $500~{\rm Hz}/15~{\rm g}$
Shock and vibration resistance Ambient operating temperature	100 g/ 11 ms/ 1000 cycles; 150 g/ 1 Mio cycles; 10 Hz 55 Hz, 1 mm/ 55 Hz 500 Hz/ 15 g -40 °C $+100$ °C
Shock and vibration resistance Ambient operating temperature Housing material	$100~g/11~ms/1000~cycles; 150~g/1~Mio~cycles; 10~Hz~55~Hz, 1~mm/55~Hz~500~Hz/15~g$ $-40~^{\circ}C~~+100~^{\circ}C$ Stainless steel V2A, DIN 1.4305 / AISI 303
Shock and vibration resistance Ambient operating temperature Housing material Sensing face material	100~g/11~ms/1000~cycles; 150~g/1~Mio~cycles; 10~Hz~55~Hz, 1~mm/55~Hz~500~Hz/15~g $-40~°C~~+100~°C$ Stainless steel V2A, DIN 1.4305 / AISI 303 Plastic, LCP
Shock and vibration resistance Ambient operating temperature Housing material Sensing face material Housing length	100 g / 11 ms / 1000 cycles; 150 g / 1 Mio cycles; 10 Hz 55 Hz, 1 mm / 55 Hz 500 Hz / 15 g -40 °C +100 °C Stainless steel V2A, DIN 1.4305 / AISI 303 Plastic, LCP 32 mm
Shock and vibration resistance Ambient operating temperature Housing material Sensing face material Housing length Thread length	100 g / 11 ms / 1000 cycles; 150 g / 1 Mio cycles; 10 Hz 55 Hz, 1 mm / 55 Hz 500 Hz / 15 g -40 °C +100 °C Stainless steel V2A, DIN 1.4305 / AISI 303 Plastic, LCP 32 mm 28 mm Typ. 7 Nm ⁴⁾

¹⁾ At I₂ max.

Safety-related parameters

MTTF _D	1,971 years
DC _{avg}	0 %

Reduction factors

Note	The values are reference values which may vary
St37 steel (Fe)	1
Stainless steel (V2A, 304)	Approx. 0.74
Aluminum (Al)	Approx. 0.43
Copper (Cu)	Approx. 0.33
Brass (Br)	Approx. 0.46

Installation note

Remark	Associated graphic see "Installation"
В	6.5 mm
c	8 mm

²⁾ Supply voltage U_B and constant ambient temperature Ta.

³⁾ Of Sr.

⁴⁾ When using the non-toothed side of the nut.

⁵⁾ Valid if toothed side of nut is used.

IMB08-02BNSVU5K | IMB

INDUCTIVE PROXIMITY SENSORS

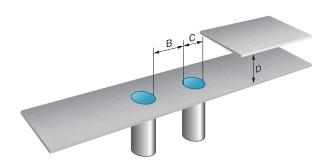
D	6 mm
F	16 mm

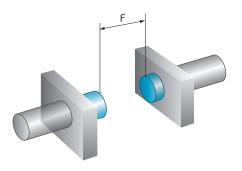
Classifications

ECLASS 5.0	27270101
ECLASS 5.1.4	27270101
ECLASS 6.0	27270101
ECLASS 6.2	27270101
ECLASS 7.0	27270101
ECLASS 8.0	27270101
ECLASS 8.1	27270101
ECLASS 9.0	27270101
ECLASS 10.0	27270101
ECLASS 11.0	27270101
ECLASS 12.0	27274001
ETIM 5.0	EC002714
ETIM 6.0	EC002714
ETIM 7.0	EC002714
ETIM 8.0	EC002714
UNSPSC 16.0901	39122230

Installation note

Flush installation





Connection diagram

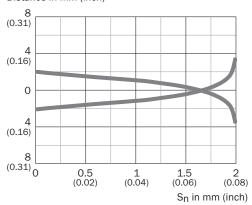
Cd-001



Response diagram

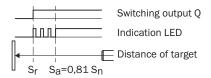
Response diagram

Distance in mm (inch)



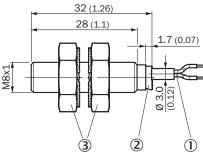
Functional principle

Installation aid



Dimensional drawing (Dimensions in mm (inch))

IMB08 Short-body housing, cable, flush



- ① Connection
- ② Display LED
- ③ Fastening nuts (2 x); width across 13, stainless steel V2A

Recommended accessories

Other models and accessories → www.sick.com/IMB

	Brief description	Туре	Part no.
Mounting brackets and plates			
	Mounting plate for M8 sensors, steel, zinc coated, without mounting hardware	BEF-WG-M08	5321722
	Mounting bracket for M8 sensors, steel, zinc coated, without mounting hardware	BEF-WN-M08	5321721
Others			
	 Connection type head A: Female connector, M12, 4-pin, straight, A-coded Description: Unshielded Connection systems: Screw-type terminals Permitted cross-section: ≤ 0.75 mm² Application: Hygienic and washdown zones 	DOS-1204-GN	6028357
	 Connection type head A: Female connector, M12, 4-pin, angled, A-coded Description: Unshielded Connection systems: Screw-type terminals Permitted cross-section: ≤ 0.75 mm² Application: Hygienic and washdown zones 	DOS-1204-WN	6028358
	 Connection type head A: Male connector, M12, 4-pin, straight, A-coded Description: Unshielded Connection systems: Screw-type terminals Permitted cross-section: ≤ 0.75 mm² Application: Hygienic and washdown zones 	STE-1204-GN	6028359
	 Connection type head A: Male connector, M12, 4-pin, straight, A-coded Description: Unshielded Connection systems: Screw-type terminals Permitted cross-section: ≤ 0.75 mm² Note: For 2 cable connections Application: Hygienic and washdown zones 	STE-1204-TN	6028360

SICK AT A GLANCE

SICK is one of the leading manufacturers of intelligent sensors and sensor solutions for industrial applications. A unique range of products and services creates the perfect basis for controlling processes securely and efficiently, protecting individuals from accidents and preventing damage to the environment.

We have extensive experience in a wide range of industries and understand their processes and requirements. With intelligent sensors, we can deliver exactly what our customers need. In application centers in Europe, Asia and North America, system solutions are tested and optimized in accordance with customer specifications. All this makes us a reliable supplier and development partner.

Comprehensive services complete our offering: SICK LifeTime Services provide support throughout the machine life cycle and ensure safety and productivity.

For us, that is "Sensor Intelligence."

WORLDWIDE PRESENCE:

Contacts and other locations -www.sick.com

