

# IMB12-04BNSVU2K

**INDUCTIVE PROXIMITY SENSORS** 



INDUCTIVE PROXIMITY SENSORS



#### Ordering information

Туре	Part no.
IMB12-04BNSVU2K	1072756

#### Included in delivery: BEF-MU-M12N (1)

Other models and accessories -> www.sick.com/IMB





#### Detailed technical data

#### Features

Housing	Metric
Housing	Short-body
Thread size	M12 x 1
Diameter	Ø 12 mm
Sensing range S <sub>n</sub>	4 mm
Safe sensing range S <sub>a</sub>	3.24 mm
Installation type	Flush
Switching frequency	2,000 Hz
Connection type	Cable, 3-wire, 2 m
Switching output	NPN
Output function	NO
Electrical wiring	DC 3-wire
Enclosure rating	IP68 <sup>1)</sup> IP69K <sup>2)</sup>
Special features	Resistant against coolant lubricants, Visual adjustment indicator, Temperature resistance
Special applications	Zones with coolants and lubricants, Mobile machines, Difficult application conditions
Items supplied	Mounting nut, V2A stainless steel, with locking teeth (2x)

<sup>1)</sup> According to EN 60529.

<sup>2)</sup> According to ISO 20653:2013-03.

#### Mechanics/electronics

Supply voltage	10 V DC 30 V DC
Ripple	≤ 10 %

<sup>1)</sup> At I<sub>a</sub> max.

 $^{2)}\,\mbox{Supply voltage U}_B$  and constant ambient temperature Ta.

<sup>3)</sup> Of Sr.

 $^{\rm 4)}$  When using the non-toothed side of the nut.

 $^{5)}\ensuremath{\,\text{Valid}}$  if toothed side of nut is used.

INDUCTIVE PROXIMITY SENSORS

Voltage drop	$\leq 2 V^{(1)}$
Hysteresis	3 % 20 %
Reproducibility	$\leq 2 \%^{(2)(3)}$
Temperature drift (of S <sub>r</sub> )	± 10 %
EMC	According to EN 60947-5-2
Continuous current I <sub>a</sub>	≤ 200 mA
No load current	≤ 10 mA
Cable material	PUR
Conductor size	0.34 mm <sup>2</sup>
Cable diameter	Ø 4.5 mm
Short-circuit protection	✓
Power-up pulse protection	✓
Shock and vibration resistance	100 g / 2 ms / 500 cycles; 150 g / 1 Mio cycles; 10 Hz 55 Hz / 1 mm; 55 Hz 500 Hz / 60 g
Ambient operating temperature	-40 °C +100 °C
Ambient operating temperature Housing material	-40 °C +100 °C Stainless steel V2A, DIN 1.4305 / AISI 303
Housing material	Stainless steel V2A, DIN 1.4305 / AISI 303
Housing material Sensing face material	Stainless steel V2A, DIN 1.4305 / AISI 303 Plastic, LCP
Housing material Sensing face material Housing length	Stainless steel V2A, DIN 1.4305 / AISI 303 Plastic, LCP 34 mm
Housing material Sensing face material Housing length Thread length	Stainless steel V2A, DIN 1.4305 / AISI 303 Plastic, LCP 34 mm 30 mm Typ. 20 Nm <sup>4)</sup>
Housing material Sensing face material Housing length Thread length Tightening torque, max.	Stainless steel V2A, DIN 1.4305 / AISI 303 Plastic, LCP 34 mm 30 mm Typ. 20 Nm <sup>4)</sup> Typ. 32 Nm <sup>5)</sup>

<sup>1)</sup> At I<sub>a</sub> max.

 $^{\rm 2)}$  Supply voltage  ${\rm U}_{\rm B}$  and constant ambient temperature Ta.

<sup>3)</sup> Of Sr.

<sup>4)</sup> When using the non-toothed side of the nut.

<sup>5)</sup> Valid if toothed side of nut is used.

#### Safety-related parameters

MTTFD	1,971 years
DC <sub>avg</sub>	0 %
Reduction factors	
Note	The values are reference values which may vary
St37 steel (Fe)	1
Stainless steel (V2A, 304)	Approx. 0.65
Aluminum (Al)	Approx. 0.35
Copper (Cu)	Approx. 0.24
Brass (Br)	Approx. 0.38
Installation note	
Remark	Associated graphic see "Installation"
В	12 mm
c	12 mm

INDUCTIVE PROXIMITY SENSORS

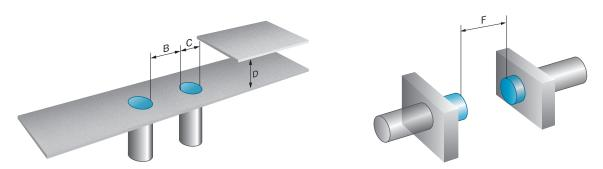
D	12 mm
F	32 mm

Classifications

ECLASS 5.0	27270101
ECLASS 5.1.4	27270101
ECLASS 6.0	27270101
ECLASS 6.2	27270101
ECLASS 7.0	27270101
ECLASS 8.0	27270101
ECLASS 8.1	27270101
ECLASS 9.0	27270101
ECLASS 10.0	27270101
ECLASS 11.0	27270101
ECLASS 12.0	27274001
ETIM 5.0	EC002714
ETIM 6.0	EC002714
ETIM 7.0	EC002714
ETIM 8.0	EC002714
UNSPSC 16.0901	39122230

#### Installation note

Flush installation



#### Connection diagram

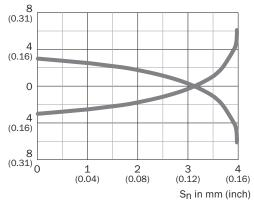
Cd-001



#### Response diagram

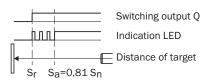
Response diagram

Distance in mm (inch)



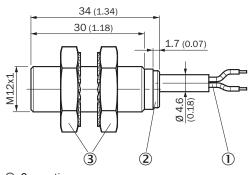
#### **Functional principle**

Installation aid



#### Dimensional drawing (Dimensions in mm (inch))

IMB12 Short-body housing, cable, flush



- Connection
   Display LED
- Fastening nuts (2 x); width across 17, stainless steel V2A

INDUCTIVE PROXIMITY SENSORS

#### **Recommended accessories**

Other models and accessories → www.sick.com/IMB

	Brief description	Туре	Part no.	
Universal bar clamp systems				
	Plate N05N for universal clamp bracket, M12, Stainless steel 1.4571 (sheet), Stainless steel 1.4408 (clamp), Universal clamp (5322627), mounting hardware	BEF-KHS-N05N	2051621	
Mounting bra	Mounting brackets and plates			
	Mounting plate for M12 sensors, stainless steel, without mounting hardware	BEF-WG-M12N	5320950	
40	Mounting bracket for M12 housing, stainless steel, without mounting hardware	BEF-WN-M12N	5320949	
Others				
	<ul> <li>Connection type head A: Female connector, M12, 4-pin, straight, A-coded</li> <li>Description: Unshielded</li> <li>Connection systems: Screw-type terminals</li> <li>Permitted cross-section: ≤ 0.75 mm<sup>2</sup></li> <li>Application: Hygienic and washdown zones</li> </ul>	DOS-1204-GN	6028357	
	<ul> <li>Connection type head A: Female connector, M12, 4-pin, angled, A-coded</li> <li>Description: Unshielded</li> <li>Connection systems: Screw-type terminals</li> <li>Permitted cross-section: ≤ 0.75 mm<sup>2</sup></li> <li>Application: Hygienic and washdown zones</li> </ul>	DOS-1204-WN	6028358	
	<ul> <li>Connection type head A: Male connector, M12, 4-pin, straight, A-coded</li> <li>Description: Unshielded</li> <li>Connection systems: Screw-type terminals</li> <li>Permitted cross-section: ≤ 0.75 mm<sup>2</sup></li> <li>Application: Hygienic and washdown zones</li> </ul>	STE-1204-GN	6028359	
٩.	<ul> <li>Connection type head A: Male connector, M12, 4-pin, straight, A-coded</li> <li>Description: Unshielded</li> <li>Connection systems: Screw-type terminals</li> <li>Permitted cross-section: ≤ 0.75 mm<sup>2</sup></li> <li>Note: For 2 cable connections</li> <li>Application: Hygienic and washdown zones</li> </ul>	STE-1204-TN	6028360	

# SICK AT A GLANCE

SICK is one of the leading manufacturers of intelligent sensors and sensor solutions for industrial applications. A unique range of products and services creates the perfect basis for controlling processes securely and efficiently, protecting individuals from accidents and preventing damage to the environment.

We have extensive experience in a wide range of industries and understand their processes and requirements. With intelligent sensors, we can deliver exactly what our customers need. In application centers in Europe, Asia and North America, system solutions are tested and optimized in accordance with customer specifications. All this makes us a reliable supplier and development partner.

Comprehensive services complete our offering: SICK LifeTime Services provide support throughout the machine life cycle and ensure safety and productivity.

For us, that is "Sensor Intelligence."

# WORLDWIDE PRESENCE:

Contacts and other locations -www.sick.com



Online data sheet

