

# IRT-P211A11

ZoneControl

**MULTITASK PHOTOELECTRIC SENSORS** 





## Ordering information

Туре	Part no.
IRT-P211A11	1063118

Other models and accessories → www.sick.com/ZoneControl

Illustration may differ



#### Detailed technical data

## Features

Functional principle	Photoelectric proximity sensor
Functional principle detail	Background suppression
Actuator	Pneumatic, valve on board
Max. number of sensors	Approx. 30 <sup>1)</sup> Approx. 50 <sup>2)</sup>
Logical principle of operation	Single accumulation
Type of Release	Single release, block (slug) release
Dimensions (W x H x D)	59.9 mm x 151.9 mm x 48.9 mm
Sensing range max.	60 mm 900 mm
Sensing range	60 mm 900 mm
Focus	7°
Type of light	Infrared light
Light source	LED <sup>3)</sup>
Light spot size (distance)	Ø 20 mm (500 mm)
Angle of dispersion	7°
Adjustment	Potentiometer, 9 turns
Special applications	ZoneControl

 $<sup>^{1)}\,\</sup>mathrm{When}$  powerd from the end of the IR daisy chain.

<sup>&</sup>lt;sup>2)</sup> When powerd from center of the IR daisy chain.

 $<sup>^{3)}</sup>$  Average service life: 100,000 h at TU = +25 °C.

## Mechanics/electronics

Supply voltage U <sub>B</sub>	19.2 V DC 27.6 V DC <sup>1)</sup>
Ripple	< 5 V <sub>pp</sub> <sup>2)</sup>
Current consumption	20 mA <sup>3)</sup>
Switching output	PNP
Signal voltage PNP HIGH/LOW	Approx. V <sub>S</sub> – 0.5 V / 0 V
Output current I <sub>max.</sub>	≤ 100 mA
Response time	2 ms
Switching frequency	250 Hz
Connection type	Male connector M12, 4-pin
Connection type for daisy chain	Cable with female connector, M12, 4-pin 1.2 m
Circuit protection	A <sup>4)</sup> C <sup>5)</sup> D <sup>6)</sup>
Protection class	III
Weight	175 g
Housing material	Plastic, ABS
Enclosure rating	IP65
Shock and vibration resistance	According to IEC 68
Ambient operating temperature	-10 °C +55 °C
Ambient temperature, storage	-40 °C +75 °C
UL File No.	NRKH.E189383 & NRKH7.E189383
Medium for valves	Compressed air or neutral gases filtered, non-lubricated or lubricated
Design solenoid valve	3/2-way valve
Mode of operation solenoid valve	Air to Brake (NO)
Connection type solenoid valve	Output line 2 x 1/4 " diameter, compressed air 2 x 3/8 " diameter
Coil ratings	24 V DC 1 W
Air flow rate	Approx. 1.4 SCFM
Ventilation capacity	Approx. 1.4 SCFM
Operating pressure range	0 psi 65 psi

<sup>1)</sup> Limit values.

## Safety-related parameters

MTTF <sub>D</sub>	1,227 years
DC <sub>avg</sub>	0 %
B <sub>10D</sub>	20,000,000 Switching cycles <sup>1)</sup>

<sup>1)</sup> Only for devices containing electro-mechanical components. In this case, the MTTF<sub>D</sub> value of the entire device must be calculated from the given B<sub>10D</sub> value, the number of switching cycles and the given MTTF<sub>D</sub> value.

 $<sup>^{2)}\,\</sup>mbox{May}$  not fall below or exceed  $\mbox{U}_{\mbox{\sc V}}$  tolerances.

 $<sup>^{</sup>m 3)}$  Without load and valve deenergized.

 $<sup>^{4)}</sup>$  A = V<sub>S</sub> connections reverse-polarity protected.

 $<sup>^{5)}</sup>$  C = interference suppression.

<sup>6)</sup> D = outputs overcurrent and short-circuit protected.

#### Pneumatic

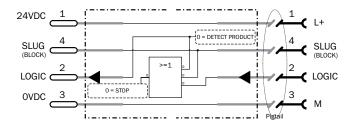
Coil ratings	24 V DC 1 W		
Medium for valves	Compressed air or neutral gases filtered, non-lubricated or lubricated		
Design solenoid valve	3/2-way valve		
Connection type solenoid valve	Output line 2 x 1/4 " diameter, compressed air 2 x 3/8 " diameter		
Air flow rate	Approx. 1.4 SCFM		
Ventilation capacity	Approx. 1.4 SCFM		
Operating pressure range	0 psi 65 psi		

## Classifications

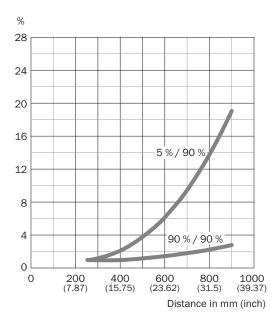
ECLASS 5.0	27270904
ECLASS 5.1.4	27270904
ECLASS 6.0	27270904
ECLASS 6.2	27270904
ECLASS 7.0	27270904
ECLASS 8.0	27270904
ECLASS 8.1	27270904
ECLASS 9.0	27270904
ECLASS 10.0	27270904
ECLASS 11.0	27270904
ECLASS 12.0	27270903
ETIM 5.0	EC002719
ETIM 6.0	EC002719
ETIM 7.0	EC002719
ETIM 8.0	EC002719
UNSPSC 16.0901	39121528

## Connection diagram

#### Cd-264

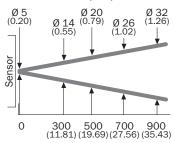


#### Characteristic curve




## Light spot size

#### Diameter in mm (inch)



Distance in mm (inch)

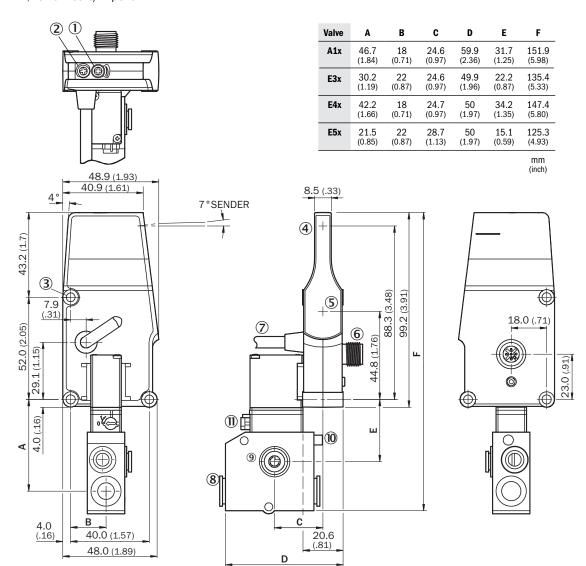
## Sensing range diagram



- Sensing range max.
- ① Sensing range to black, 5% remission factor
- ② Sensing range on white, 90% remission factor

#### Dimensional drawing (Dimensions in mm (inch))

IR, valve metric/imperial



- ① Potentiometer
- ② LED
- 3 Fixing hole
- 4 Center of optical axis, sender
- ⑤ Center of optical axis, receiver
- 6 Male connector M12, 4-pin
- Series connection, cable with female connector

#### Recommended accessories

Other models and accessories → www.sick.com/ZoneControl

	Brief description	Туре	Part no.	
Mounting brackets and plates				
0 0	Mounting bracket, steel, zinc coated, mounting hardware included	BEF-WK-WTR	2051786	
			2074621	
Others				
	<ul> <li>Connection type head A: Female connector, M12, 4-pin, straight, A-coded</li> <li>Connection type head B: Flying leads</li> <li>Signal type: Sensor/actuator cable</li> <li>Cable: 5 m, 4-wire, PVC</li> <li>Description: Sensor/actuator cable, unshielded</li> <li>Application: Zones with chemicals, Uncontaminated zones</li> </ul>	YF2A14- 050VB3XLEAX	2096235	
	<ul> <li>Connection type head A: Male connector, M12, 4-pin, straight, A-coded</li> <li>Description: Unshielded</li> <li>Connection systems: Screw-type terminals</li> <li>Permitted cross-section: ≤ 0.75 mm²</li> </ul>	STE-1204-G	6009932	

## SICK AT A GLANCE

SICK is one of the leading manufacturers of intelligent sensors and sensor solutions for industrial applications. A unique range of products and services creates the perfect basis for controlling processes securely and efficiently, protecting individuals from accidents and preventing damage to the environment.

We have extensive experience in a wide range of industries and understand their processes and requirements. With intelligent sensors, we can deliver exactly what our customers need. In application centers in Europe, Asia and North America, system solutions are tested and optimized in accordance with customer specifications. All this makes us a reliable supplier and development partner.

Comprehensive services complete our offering: SICK LifeTime Services provide support throughout the machine life cycle and ensure safety and productivity.

For us, that is "Sensor Intelligence."

## **WORLDWIDE PRESENCE:**

Contacts and other locations -www.sick.com

