



# MWS120-12N1IF18x00

MWS120

**MEASURING WHEEL ENCODERS** 



# MEASURING WHEEL ENCODERS



#### Illustration may differ

## **Ordering information**

| Туре               | Part no. |
|--------------------|----------|
| MWS120-12N1IF18x00 | 1112906  |

Included in delivery: AFS60A-S4IB262144 (1), BEF-MR010020R (1), BEF-MWS120-ARM (1)

Encoder and measuring wheel are attached to the measuring arm. See individual components for further technical data

Other models and accessories → www.sick.com/MWS120



#### Detailed technical data

#### Safety-related parameters

| MTTF <sub>D</sub> (mean time to dangerous failure) | 80 years (EN ISO 13849-1) 1) 2) |
|--|---------------------------------|
|  |                                 |

<sup>1)</sup> This product is a standard product and does not constitute a safety component as defined in the Machinery Directive. Calculation based on nominal load of components, average ambient temperature 40 °C, frequency of use 8760 h/a. All electronic failures are considered hazardous. For more information, see document no.

#### Performance

| Number of steps per revolution (max. resolution) | 262,144 (18 bit)       |
|--|------------------------|
| Measuring increment (resolution in mm/ pulse)    | 0.0008 1) 2)           |
| Repeatability                                    | < 0.1 mm <sup>3)</sup> |

<sup>1)</sup> Calculation example: Circumference of wheel / pulses per revolution = 200 mm / 16384 pulses per revolution = 0,012mm/pulse.

#### Interfaces

| Communication interface   | EtherNet/IP <sup>TM</sup> |
|---------------------------|---------------------------|
| Programmable/configurable | ✓                         |

#### Electrical data

| Connection type             | Male connector, Female connector, 1x, 2x, M12, M12, 4-pin, 4-pin, axial, axial |
|-----------------------------|--|
| Power consumption           | ≤ 3 W  |
| Supply voltage              | 10 V DC 30 V DC  |
| Reverse polarity protection | ✓  |

 $<sup>^{2)}</sup>$  Value refers to the mounted encoder.

<sup>2)</sup> Value based on measuring wheel circumference. The measuring wheel circumference depends on manufacturing tolerances, wear and tear, the selected spring tensioning force, and the behavior of the measurement wheel surface at different temperatures and on different measurement surfaces. To obtain the most accurate measurement results, we recommend performing a reference run for positioning tasks so that application-specific measuring wheel characteristics can be taken into

<sup>3)</sup> Value is based on the mechanics. Backlash of the measuring wheel mechanics, is at a minimum. This enables a precise and repeatable measurement results.

#### Mechanical data

| Measuring wheel circumference                                       | 200 mm <sup>1)</sup>                                     |
|---|--|
| Measuring wheel surface   | O-ring NBR70   |
| Mounting  | Measuring wheel mounted at the front                     |
| Spring arm mechanism material                                       |  |
| Spring element  | Stainless steel  |
| Measuring wheel, spring arm   | Aluminum   |
| Start up torque   | 0.5 Ncm  |
| Operating torque  | 0.3 Ncm  |
| Bearing lifetime  | 3.0 x 10^9 revolutions                                   |
| Minimum spring tension force  | 4 N <sup>2) 3)</sup>                                     |
| Max. permissible working area for the spring (continuous operation) | ± 10 mm  |
| Service life of spring element                                      | > 1.5 million cycles                                     |
| Mounting position relative to the measuring object                  | Preferably from above, from below possible <sup>4)</sup> |
| Mounted encoder   | AFS60 EtherNet/IP, AFS60A-S4IB262144, 1055364            |
| Mounted mechanic  | BEF-MWS120-ARM, 2118239                                  |
| Attached measuring wheel  | BEF-MR010020R, 2055224                                   |

<sup>1)</sup> The surface of a measuring wheel is subject to wear. This depends on contact pressure, acceleration behavior in the application, traversing speed, measurement surface, mechanical alignment of the measuring wheel, temperature, and ambient conditions. We recommend you regularly check the condition of the measuring wheel and replace as required.

#### Ambient data

| EMC                         | According to EN 61000-6-2 and EN 61000-6-3 $^{1)}$ |
|-----------------------------|--|
| Operating temperature range | -30 °C +80 °C <sup>2)</sup>                        |
| Storage temperature range   | -40 °C +100 °C <sup>2)</sup>                       |

 $<sup>^{1)}\,\</sup>mathrm{EMC}$  according to the standards quoted is achieved if shielded cables are used.

# Classifications

| ECLASS 5.0   | 27270501 |
|--------------|----------|
| ECLASS 5.1.4 | 27270501 |
| ECLASS 6.0   | 27270590 |
| ECLASS 6.2   | 27270590 |
| ECLASS 7.0   | 27270501 |
| ECLASS 8.0   | 27270501 |
| ECLASS 8.1   | 27270501 |
| ECLASS 9.0   | 27270501 |
| ECLASS 10.0  | 27270790 |
| ECLASS 11.0  | 27270707 |

<sup>&</sup>lt;sup>2)</sup> The right spring tension force for the application shall keep the slippage at a minimum in the application working conditions and measuring surface, without damaging the measuring surface.

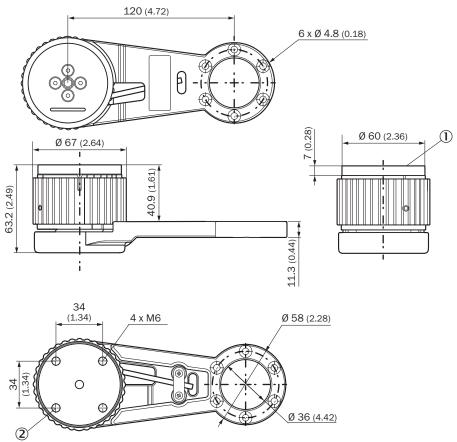
 $<sup>^{</sup>m 3)}$  The clamping force can be set in 6 fixed increments of 4 N. 4 N corresponds to one increment.

 $<sup>^{4)}</sup>$  When mounted from below, the encoder weight during spring pretensioning must be taken into account.

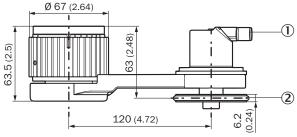
<sup>2)</sup> This value reflects the smallest temperature value of the installed products. For more information, please look at the individual data sheets.

| ECLASS 12.0    | 27270504 |
|----------------|----------|
| ETIM 5.0       | EC001486 |
| ETIM 6.0       | EC001486 |
| ETIM 7.0       | EC001486 |
| ETIM 8.0       | EC001486 |
| UNSPSC 16.0901 | 41112113 |

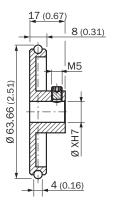
# Dimensional drawing (Dimensions in mm (inch))



- ① Adapter plate
- ② Holes of the adapter plate, maximum thread depth 6 mm

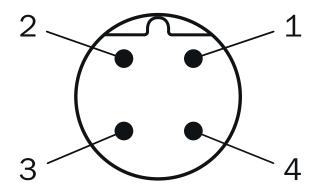


- ① Please refer to the dimensional drawings in the respective data sheet for the installed encoder.
- ② The measuring wheel circumference and surface depend on the installed measuring wheel.



# PIN assignment

Male connector



#### Supply voltage

| Cappiy voitage |              |
|----------------|--------------|
| PIN            | Signal       |
| 1              | 10 V 30 V    |
| 2              | Not assigned |
| 3              | GND          |
| 4              | Not assigned |

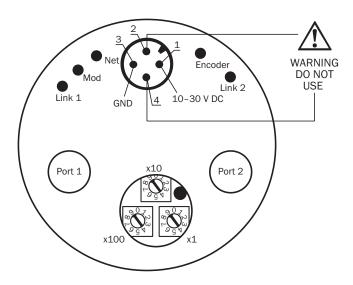
## Female connector



Port 1, Port 2

| PIN | Signal |
|-----|--------|
| 1   | T x D+ |
| 2   | R x D+ |
| 3   | T x D- |
| 4   | R x D- |

# Connection diagram



## Recommended accessories

Other models and accessories → www.sick.com/MWS120

|              | Brief description  | Туре           | Part no. |  |
|--------------|--|----------------|----------|--|
| Mounting bra | ckets and plates   |                |          |  |
|              | Mounting bracket for MWS120 measuring wheel system and SPEETEC 1D laser surface motion sensors         | BEF-WF-MWS-NCV | 2113284  |  |
| Other mounti | Other mounting accessories   |                |          |  |
| (0-)         | Aluminium measuring wheel with 0-ring (NBR70) for 10 mm solid shaft, circumference 200 mm $$           | BEF-MR010020R  | 2055224  |  |
|              | Aluminium measuring wheel with O-ring (NBR70) for 10 mm solid shaft, circumference 300 mm $$           | BEF-MR010030R  | 2049278  |  |
|              | Measuring wheel with O-ring (NBR70) for 10 mm solid shaft, circumference 500 mm                        | BEF-MR010050R  | 2055227  |  |
|              | Aluminum measuring wheel with cross-knurled surface for 10 mm solid shaft, circumference 200 mm        | BEF-MR10200AK  | 4084737  |  |
| 0 %          | Aluminum measuring wheel with smooth polyurethane surface for 10 mm solid shaft, circumference 200 mm  | BEF-MR10200AP  | 4084738  |  |
|              | Aluminum measuring wheel with ridged polyurethane surface for 10 mm solid shaft, circumference 200 mm  | BEF-MR10200APG | 4084740  |  |
|              | Aluminum measuring wheel with studded polyurethane surface for 10 mm solid shaft, circumference 200 mm | BEF-MR10200APN | 4084739  |  |
|              | Aluminum measuring wheel with cross-knurled surface for 10 mm solid shaft, circumference 300 mm        | BEF-MR10300AK  | 2115703  |  |

|        | Brief description   | Туре             | Part no. |
|--------|---|------------------|----------|
|        | Aluminum measuring wheel with smooth polyurethane surface for 10 mm solid shaft, circumference 300 mm   | BEF-MR10300AP    | 2118512  |
|        | Aluminum measuring wheel with ridged polyurethane surface for 10 mm solid shaft, circumference 300 mm   | BEF-MR10300APG   | 2118496  |
|        | Aluminum measuring wheel with studded polyurethane surface for 10 mm solid shaft, circumference 300 mm  | BEF-MR10300APN   | 2118494  |
| (a)    | Aluminum measuring wheel with cross-knurled surface for 10 mm solid shaft, circumference 500 mm   | BEF-MR10500AK    | 4084733  |
| (a)    | Aluminum measuring wheel with smooth polyurethane surface for 10 mm solid shaft, circumference 500 mm   | BEF-MR10500AP    | 4084734  |
| 16:    | Aluminum measuring wheel with ridged polyurethane surface for 10 mm solid shaft, circumference 500 mm   | BEF-MR10500APG   | 4084736  |
|        | Aluminum measuring wheel with studded polyurethane surface for 10 mm solid shaft, circumference 500 mm  | BEF-MR10500APN   | 4084735  |
|        | Spring arm for linear measurement with contact, spring contact pressure manually adjustable without tools in 6 increments of 4 N from 0 24 N, can be combined with separately available encoders and measuring wheels., MWS120 spring arm (part number: 2118239), 3 pcs. M4 x 16 cylinder head screws for adapter or encoder mounting   | BEF-MWS120-ARM   | 2118239  |
| Others |   |                  |          |
|        | Connection type head A: Female connector, M12, 4-pin, angled, A-coded     Description: Unshielded, Head A: female connector, M12, 4-pin, angled, unshielded, for power supply, for cable diameter 3 mm 6.5 mm Head B: -     Connection systems: Screw-type terminals     Permitted cross-section: ≤ 0.75 mm²  | DOS-1204-W       | 6007303  |
|        | <ul> <li>Connection type head A: Male connector, M12, 4-pin, straight, D-coded</li> <li>Connection type head B: Male connector, M12, 4-pin, straight, D-coded</li> <li>Signal type: Ethernet</li> <li>Cable: 5 m, 4-wire, CAT5, CAT5e, PUR, halogen-free</li> <li>Description: Ethernet, shielded, 5 m cable, M12 male connector straight to M12 male connector straight</li> </ul>   | SSL-1204-G05ME90 | 6045277  |
|        | <ul> <li>Connection type head A: Male connector, M12, 4-pin, straight, D-coded</li> <li>Connection type head B: Male connector, M12, 4-pin, straight, D-coded</li> <li>Signal type: Ethernet</li> <li>Cable: 10 m, 4-wire, CAT5, CAT5e, PUR, halogen-free</li> <li>Description: Ethernet, shielded, 10 m cable, M12 male connector straight to M12 male connector straight</li> </ul> | SSL-1204-G10ME90 | 6045279  |
|        | <ul> <li>Connection type head A: Male connector, M12, 4-pin, straight, D-coded</li> <li>Connection type head B: Flying leads</li> <li>Signal type: Ethernet</li> <li>Cable: 2 m, 4-wire, CAT5, CAT5e, PUR, halogen-free</li> <li>Description: Ethernet, shielded, M12 male connector D-coded straight to open end</li> </ul>  | STL-1204-G02ME90 | 6045284  |
|        | <ul> <li>Connection type head A: Male connector, M12, 4-pin, straight, D-coded</li> <li>Connection type head B: Flying leads</li> <li>Signal type: Ethernet</li> <li>Cable: 5 m, 4-wire, CAT5, CAT5e, PUR, halogen-free</li> <li>Description: Ethernet, shielded, M12 male connector D-coded straight to open end</li> </ul>  | STL-1204-G05ME90 | 6045285  |

|             | Brief description   | Туре   | Part no. |
|-------------|---|--|----------|
|             | <ul> <li>Connection type head A: Male connector, M12, 4-pin, straight, D-coded</li> <li>Connection type head B: Flying leads</li> <li>Signal type: Ethernet</li> <li>Cable: 10 m, 4-wire, CAT5, CAT5e, PUR, halogen-free</li> <li>Description: Ethernet, shielded, M12 male connector D-coded straight to open end</li> </ul>   | STL-1204-G10ME90                                   | 6045286  |
| <u>_</u> @  | <ul> <li>Connection type head A: Male connector, M12, 4-pin, angled, D-coded</li> <li>Connection type head B: Flying leads</li> <li>Signal type: Ethernet</li> <li>Cable: 2 m, 4-wire, CAT5, CAT5e, PUR, halogen-free</li> <li>Description: Ethernet, shielded, M12 male connector D-coded angled to open end</li> </ul>  | STL-1204-W02ME90                                   | 6047912  |
|             | <ul> <li>Connection type head A: Female connector, M12, 4-pin, straight, D-coded</li> <li>Signal type: Ethernet</li> <li>Cable: CAT5, CAT5e</li> <li>Description: Ethernet, shielded, Head A: female connector, M12, 4-pin, straight, D-coded, shielded, for cable diameter 4 mm 8 mm Head B: -</li> <li>Connection systems: IDC quick connection</li> <li>Permitted cross-section: 0.14 mm² 0.34 mm²</li> </ul>  | DOS-1204-GE  | 6048153  |
|             | <ul> <li>Connection type head A: Female connector, M12, 4-pin, angled, D-coded</li> <li>Signal type: Ethernet</li> <li>Cable: CAT5, CAT5e</li> <li>Description: Ethernet, shielded, Head A: female connector, M12, 4-pin, angled, D-coded, shielded, for cable diameter 4 mm 8 mm Head B: -</li> <li>Connection systems: IDC quick connection</li> <li>Permitted cross-section: 0.14 mm² 0.34 mm²</li> </ul>      | DOS-1204-WE  | 6048154  |
| <u>_</u> @  | <ul> <li>Connection type head A: Male connector, M12, 4-pin, angled, D-coded</li> <li>Connection type head B: Flying leads</li> <li>Signal type: Ethernet</li> <li>Cable: 10 m, 4-wire, CAT5, CAT5e, PUR, halogen-free</li> <li>Description: Ethernet, shielded, M12 male connector D-coded angled to open end</li> </ul>   | STL-1204-W10ME90                                   | 6047914  |
| 100         | <ul> <li>Connection type head A: Male connector, M12, 4-pin, angled, D-coded</li> <li>Connection type head B: Flying leads</li> <li>Signal type: Ethernet</li> <li>Cable: 25 m, 4-wire, CAT5, CAT5e, PUR, halogen-free</li> <li>Description: Ethernet, shielded, M12 male connector D-coded angled to open end</li> </ul>   | STL-1204-W25ME90                                   | 6047915  |
| Co          | <ul> <li>Connection type head A: Male connector, M12, 4-pin, straight, D-coded</li> <li>Signal type: Ethernet</li> <li>Cable: CAT5, CAT5e</li> <li>Description: Ethernet, shielded, Head A: male connector, M12, 4-pin, straight, D coded, shielded, for cable diameter 4 mm 8 mm Head B: -</li> <li>Connection systems: IDC quick connection</li> <li>Permitted cross-section: 0.14 mm² 0.34 mm²</li> </ul>      | STE-1204-GE01                                      | 6048151  |
|             | <ul> <li>Connection type head A: Male connector, M12, 4-pin, angled, D-coded</li> <li>Signal type: Ethernet</li> <li>Cable: CAT5, CAT5e</li> <li>Description: Ethernet, shielded, Head A: male connector, M12, 4-pin, angled, D coded, shielded, for cable diameter 4 mm 8 mm Head B: -</li> <li>Connection systems: IDC quick connection</li> <li>Permitted cross-section: 0.14 mm² 0.34 mm²</li> </ul>          | STE-1204-WE  | 6048152  |
|             | <ul> <li>Connection type head A: Male connector, RJ45, 8-pin, straight</li> <li>Signal type: Gigabit Ethernet</li> <li>Cable: CAT6A</li> <li>Description: Gigabit Ethernet, shielded, Head A: male connector, RJ45, 8-pin, straight, shielded, EtherNet/IP, for cable diameter 4.5 mm 8 mm Head B: -</li> <li>Connection systems: IDC quick connection</li> <li>Permitted cross-section: 4.5 mm² 8 mm²</li> </ul> | STE-0J08-GE  | 6048150  |
| <b>©</b> ○0 | <ul> <li>Connection type head A: Female connector, M12, 4-pin, D-coded</li> <li>Connection type head B: Female connector, RJ45, 8-pin</li> <li>Signal type: Ethernet</li> <li>Cable: CAT5, CAT5e</li> <li>Description: Ethernet, shielded</li> <li>Note: Cabinet through</li> </ul>   | Feedthrough fe-<br>male connector<br>Ethernet RJ45 | 6048180  |

|      | Brief description  | Туре                   | Part no. |
|------|--|------------------------|----------|
| No.  | <ul> <li>Connection type head A: Female connector, M12, 4-pin, straight, A-coded</li> <li>Connection type head B: Flying leads</li> <li>Signal type: Sensor/actuator cable</li> <li>Cable: 2 m, 4-wire, PUR, halogen-free</li> <li>Description: Sensor/actuator cable, unshielded</li> <li>Application: Zones with oils and lubricants, Drag chain operation, Robot</li> </ul>                 | YF2A14-<br>020UB3XLEAX | 2095607  |
| A.C. | <ul> <li>Connection type head A: Female connector, M12, 4-pin, straight, A-coded</li> <li>Connection type head B: Flying leads</li> <li>Signal type: Sensor/actuator cable</li> <li>Cable: 5 m, 4-wire, PUR, halogen-free</li> <li>Description: Sensor/actuator cable, unshielded</li> <li>Application: Zones with oils and lubricants, Drag chain operation, Robot</li> </ul>                 | YF2A14-<br>050UB3XLEAX | 2095608  |
| No.  | <ul> <li>Connection type head A: Female connector, M12, 4-pin, straight, A-coded</li> <li>Connection type head B: Flying leads</li> <li>Signal type: Sensor/actuator cable</li> <li>Cable: 10 m, 4-wire, PUR, halogen-free</li> <li>Description: Sensor/actuator cable, unshielded</li> <li>Application: Zones with oils and lubricants, Drag chain operation, Robot</li> </ul>                | YF2A14-<br>100UB3XLEAX | 2095609  |
| No.  | <ul> <li>Connection type head A: Female connector, M12, 4-pin, straight, A-coded</li> <li>Connection type head B: Flying leads</li> <li>Signal type: Sensor/actuator cable</li> <li>Cable: 25 m, 4-wire, PUR, halogen-free</li> <li>Description: Sensor/actuator cable, unshielded</li> <li>Application: Zones with oils and lubricants, Drag chain operation, Robot</li> </ul>                | YF2A14-<br>250UB3XLEAX | 2095615  |
| 7    | <ul> <li>Connection type head A: Female connector, M12, 4-pin, angled, A-coded</li> <li>Connection type head B: Flying leads</li> <li>Signal type: Sensor/actuator cable</li> <li>Cable: 2 m, 4-wire, PUR, halogen-free</li> <li>Description: Sensor/actuator cable, unshielded</li> <li>Application: Zones with oils and lubricants, Drag chain operation, Robot</li> </ul>                   | YG2A14-<br>020UB3XLEAX | 2095766  |
| 3    | <ul> <li>Connection type head A: Female connector, M12, 4-pin, angled, A-coded</li> <li>Connection type head B: Flying leads</li> <li>Signal type: Sensor/actuator cable</li> <li>Cable: 5 m, 4-wire, PUR, halogen-free</li> <li>Description: Sensor/actuator cable, unshielded</li> <li>Application: Zones with oils and lubricants, Drag chain operation, Robot</li> </ul>                   | YG2A14-<br>050UB3XLEAX | 2095767  |
| 3    | <ul> <li>Connection type head A: Female connector, M12, 4-pin, angled, A-coded</li> <li>Connection type head B: Flying leads</li> <li>Signal type: Sensor/actuator cable</li> <li>Cable: 10 m, 4-wire, PUR, halogen-free</li> <li>Description: Sensor/actuator cable, unshielded</li> <li>Application: Zones with oils and lubricants, Drag chain operation, Robot</li> </ul>                  | YG2A14-<br>100UB3XLEAX | 2095768  |
| >    | <ul> <li>Connection type head A: Female connector, M12, 4-pin, angled, A-coded</li> <li>Connection type head B: Flying leads</li> <li>Signal type: Sensor/actuator cable</li> <li>Cable: 25 m, 4-wire, PUR, halogen-free</li> <li>Description: Sensor/actuator cable, unshielded</li> <li>Application: Zones with oils and lubricants, Drag chain operation, Robot</li> </ul>                  | YG2A14-<br>250UB3XLEAX | 2095771  |
| 8    | <ul> <li>Connection type head A: Male connector, M12, 4-pin, angled, D-coded</li> <li>Connection type head B: Male connector, M12, 4-pin, angled, D-coded</li> <li>Signal type: Ethernet, PROFINET</li> <li>Cable: 2 m, 4-wire, PUR, halogen-free</li> <li>Description: Ethernet, PROFINET, shielded</li> <li>Application: Drag chain operation, Zones with oils and lubricants</li> </ul>     | YN2D24-<br>020PN1N2D24 | 2106168  |
| 8 8  | <ul> <li>Connection type head A: Male connector, M12, 4-pin, straight, D-coded</li> <li>Connection type head B: Male connector, M12, 4-pin, straight, D-coded</li> <li>Signal type: Ethernet, PROFINET</li> <li>Cable: 2 m, 4-wire, PUR, halogen-free</li> <li>Description: Ethernet, PROFINET, shielded</li> <li>Application: Drag chain operation, Zones with oils and lubricants</li> </ul> | YM2D24-<br>020PN1M2D24 | 2106159  |

|    | Brief description   | Туре                   | Part no. |
|----|---|------------------------|----------|
| 36 | <ul> <li>Connection type head A: Male connector, M12, 4-pin, angled, D-coded</li> <li>Connection type head B: Male connector, RJ45, 4-pin, straight</li> <li>Signal type: Ethernet, PROFINET</li> <li>Cable: 2 m, 4-wire, PUR, halogen-free</li> <li>Description: Ethernet, PROFINET, shielded</li> <li>Application: Drag chain operation, Zones with oils and lubricants</li> </ul>    | YN2D24-<br>020PN1MRJA4 | 2106162  |
| 88 | <ul> <li>Connection type head A: Male connector, M12, 4-pin, straight, D-coded</li> <li>Connection type head B: Male connector, RJ45, 4-pin, straight</li> <li>Signal type: Ethernet, PROFINET</li> <li>Cable: 10 m, 4-wire, PUR, halogen-free</li> <li>Description: Ethernet, PROFINET, shielded</li> <li>Application: Drag chain operation, Zones with oils and lubricants</li> </ul> | YM2D24-<br>100PN1MRJA4 | 2106185  |
| 10 | <ul> <li>Connection type head A: Male connector, M12, 4-pin, straight, D-coded</li> <li>Connection type head B: Male connector, RJ45, 4-pin, straight</li> <li>Signal type: Ethernet, PROFINET</li> <li>Cable: 5 m, 4-wire, PUR, halogen-free</li> <li>Description: Ethernet, PROFINET, shielded</li> <li>Application: Drag chain operation, Zones with oils and lubricants</li> </ul>  | YM2D24-<br>050PN1MRJA4 | 2106184  |
|    | <ul> <li>Connection type head A: Male connector, M12, 4-pin, straight, D-coded</li> <li>Connection type head B: Male connector, RJ45, 8-pin, straight</li> <li>Signal type: Ethernet</li> <li>Cable: 5 m, 4-wire, AWG26, PUR, halogen-free</li> <li>Description: Ethernet, twisted pair, shielded</li> </ul>  | YM2D24-<br>050EA1MRJA4 | 6034415  |
| 88 | <ul> <li>Connection type head A: Male connector, M12, 4-pin, straight, D-coded</li> <li>Connection type head B: Male connector, RJ45, 4-pin, straight</li> <li>Signal type: Ethernet, PROFINET</li> <li>Cable: 2 m, 4-wire, PUR, halogen-free</li> <li>Description: Ethernet, PROFINET, shielded</li> <li>Application: Drag chain operation, Zones with oils and lubricants</li> </ul>  | YM2D24-<br>020PN1MRJA4 | 2106182  |
| 36 | <ul> <li>Connection type head A: Male connector, M12, 4-pin, angled, D-coded</li> <li>Connection type head B: Male connector, RJ45, 4-pin, straight</li> <li>Signal type: Ethernet, PROFINET</li> <li>Cable: 10 m, 4-wire, PUR, halogen-free</li> <li>Description: Ethernet, PROFINET, shielded</li> <li>Application: Drag chain operation, Zones with oils and lubricants</li> </ul>   | YN2D24-<br>100PN1MRJA4 | 2106164  |
| 98 | <ul> <li>Connection type head A: Male connector, M12, 4-pin, angled, D-coded</li> <li>Connection type head B: Male connector, RJ45, 4-pin, straight</li> <li>Signal type: Ethernet, PROFINET</li> <li>Cable: 5 m, 4-wire, PUR, halogen-free</li> <li>Description: Ethernet, PROFINET, shielded</li> <li>Application: Drag chain operation, Zones with oils and lubricants</li> </ul>    | YN2D24-<br>050PN1MRJA4 | 2106163  |
|    | <ul> <li>Connection type head A: Male connector, M12, 4-pin, angled, D-coded</li> <li>Connection type head B: Flying leads</li> <li>Signal type: Ethernet, PROFINET</li> <li>Cable: 5 m, 4-wire, PUR, halogen-free</li> <li>Description: Ethernet, PROFINET, shielded</li> <li>Application: Drag chain operation, Zones with oils and lubricants</li> </ul>                             | YN2D24-<br>050PN1XLEAX | 2106175  |
|    | <ul> <li>Connection type head A: Male connector, M12, 4-pin, angled, D-coded</li> <li>Connection type head B: Male connector, RJ45, 4-pin, straight</li> <li>Signal type: Ethernet, PROFINET</li> <li>Cable: 3 m, 4-wire, PUR, halogen-free</li> <li>Description: Ethernet, PROFINET, shielded</li> <li>Application: Drag chain operation, Zones with oils and lubricants</li> </ul>    | YN2D24-<br>030PN1MRJA4 | 2144265  |

# SICK AT A GLANCE

SICK is one of the leading manufacturers of intelligent sensors and sensor solutions for industrial applications. A unique range of products and services creates the perfect basis for controlling processes securely and efficiently, protecting individuals from accidents and preventing damage to the environment.

We have extensive experience in a wide range of industries and understand their processes and requirements. With intelligent sensors, we can deliver exactly what our customers need. In application centers in Europe, Asia and North America, system solutions are tested and optimized in accordance with customer specifications. All this makes us a reliable supplier and development partner.

Comprehensive services complete our offering: SICK LifeTime Services provide support throughout the machine life cycle and ensure safety and productivity.

For us, that is "Sensor Intelligence."

# **WORLDWIDE PRESENCE:**

Contacts and other locations -www.sick.com

