

**MEASURING WHEEL ENCODERS** 



MEASURING WHEEL ENCODERS



Illustration may differ

#### Ordering information

Туре	Part no.
MWS120-25A17P01024	1122665

Included in delivery: DBS60E-S4FP01024 (1), BEF-MR10300APG (1), BEF-MWS120-ARM (1)

Encoder and measuring wheel are attached to the measuring arm. See individual components for further technical data

Other models and accessories → www.sick.com/MWS120



#### Detailed technical data

#### Safety-related parameters

$MTTF_D$ (mean time to dangerous failure)	500 years (EN ISO 13849-1) <sup>1) 2)</sup>
---	---

<sup>1)</sup> This product is a standard product and does not constitute a safety component as defined in the Machinery Directive. Calculation based on nominal load of components, average ambient temperature 40°C, frequency of use 8760 h/a. All electronic failures are considered hazardous. For more information, see document no. 8015532.

 $^{2)}\ensuremath{\,\text{Value refers to the mounted encoder.}}$ 

#### Performance

Pulses per revolution	1,024
Measuring increment (resolution in mm/ pulse)	3.4 <sup>1) 2)</sup>
Repeatability	< 0.1 mm <sup>3)</sup>

<sup>1)</sup> Calculation example: Circumference of wheel / pulses per revolution = 200 mm / 16384 pulses per revolution = 0,012mm/pulse.

<sup>2)</sup> Value based on measuring wheel circumference. The measuring wheel circumference depends on manufacturing tolerances, wear and tear, the selected spring tensioning force, and the behavior of the measurement wheel surface at different temperatures and on different measurement surfaces. To obtain the most accurate measurement results, we recommend performing a reference run for positioning tasks so that application-specific measuring wheel characteristics can be taken into account.

<sup>3)</sup> Value is based on the mechanics. Backlash of the measuring wheel mechanics, is at a minimum. This enables a precise and repeatable measurement results.

#### Interfaces

Communication interface	Incremental
Communication Interface detail	TTL / HTL
Number of signal channels	6-channel

Electrical data

Connection type	Cable, 8-wire, with male connector, M12, 8-pin, universal, 0.5 m $^{1)}$
Power consumption	$\leq$ 0.5 W (without load)
Supply voltage	4.5 V 30 V
Reverse polarity protection	$\checkmark$
Short-circuit protection of the outputs	✓ <sup>2)</sup>

<sup>1)</sup> The universal cable connection is positioned so that it is possible to lay it without bends in a radial or axial direction.

 $^{2)}$  Short-circuit opposite to another channel, US or GND permissable for maximum 30 s.

MEASURING WHEEL ENCODERS

#### Mechanical data

Measuring wheel circumference	300 mm <sup>1)</sup>
Measuring wheel surface	Knurled polyurethane surface
Mounting	Measuring wheel mounted at the front
Spring arm mechanism material	
Spring element	Stainless steel
Measuring wheel, spring arm	Aluminum
Start up torque	+ 1.2 Ncm (at 20 °C)
Operating torque	1.1 Ncm (at 20 °C)
Bearing lifetime	3.6 x 10 <sup>9</sup> revolutions
Minimum spring tension force	4 N <sup>2) 3)</sup>
Max. permissible working area for the spring (continuous operation)	± 10 mm
Service life of spring element	> 1.5 million cycles
Mounting position relative to the measuring object	Preferably from above, from below possible <sup>4)</sup>
Mounted encoder	DBS60 Core, DBS60E-S4FP01024, 1122666
Mounted mechanic	BEF-MWS120-ARM, 2118239
Attached measuring wheel	BEF-MR10300APG, 2118496

<sup>1)</sup> The surface of a measuring wheel is subject to wear. This depends on contact pressure, acceleration behavior in the application, traversing speed, measurement surface, mechanical alignment of the measuring wheel, temperature, and ambient conditions. We recommend you regularly check the condition of the measuring wheel and replace as required.

<sup>2)</sup> The right spring tension force for the application shall keep the slippage at a minimum in the application working conditions and measuring surface, without damaging the measuring surface.

<sup>3)</sup> The clamping force can be set in 6 fixed increments of 4 N. 4 N corresponds to one increment.

<sup>4)</sup> When mounted from below, the encoder weight during spring pretensioning must be taken into account.

#### Ambient data

EMC	According to EN 61000-6-2 and EN 61000-6-3
Operating temperature range	-30 °C +80 °C <sup>1)</sup>
Storage temperature range	-40 °C +100 °C <sup>1)</sup>

1) This value reflects the smallest temperature value of the installed products. For more information, please look at the individual data sheets.

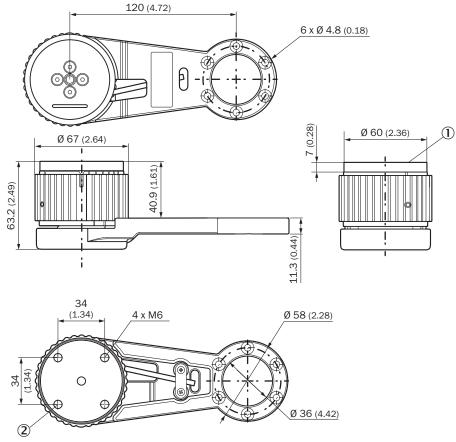
#### Classifications

ECLASS 5.0	27270501
ECLASS 5.1.4	27270501
ECLASS 6.0	27270590
ECLASS 6.2	27270590
ECLASS 7.0	27270501
ECLASS 8.0	27270501
ECLASS 8.1	27270501
ECLASS 9.0	27270501
ECLASS 10.0	27270790
ECLASS 11.0	27270707
ECLASS 12.0	27270504

MEASURING WHEEL ENCODERS

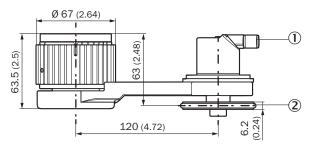
ETIM 5.0	EC001486
ETIM 6.0	EC001486
ETIM 7.0	EC001486
	EC001486
ETIM 8.0	
UNSPSC 16.0901	41112113

#### Dimensional drawing (Dimensions in mm (inch))



① Adapter plate

② Holes of the adapter plate, maximum thread depth 6 mm

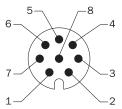


① Please refer to the dimensional drawings in the respective data sheet for the installed encoder.

② The measuring wheel circumference and surface depend on the installed measuring wheel.

MEASURING WHEEL ENCODERS

### **PIN** assignment



View of M12 male device connector on cable / housing

#### **Recommended accessories**

Other models and accessories → www.sick.com/MWS120

	Brief description	Туре	Part no.	
Mounting bra	Mounting brackets and plates			
	Mounting bracket for MWS120 measuring wheel system and SPEETEC 1D laser surface motion sensors	BEF-WF-MWS-NCV	2113284	
Other mountin	ng accessories			
	Aluminium measuring wheel with 0-ring (NBR70) for 10 mm solid shaft, circumference 200 mm	BEF-MR010020R	2055224	
	Aluminium measuring wheel with 0-ring (NBR70) for 10 mm solid shaft, circumference 300 mm	BEF-MR010030R	2049278	
	Measuring wheel with 0-ring (NBR70) for 10 mm solid shaft, circumference 500 mm	BEF-MR010050R	2055227	
	Aluminum measuring wheel with cross-knurled surface for 10 mm solid shaft, circumfer- ence 200 mm	BEF-MR10200AK	4084737	
TOR	Aluminum measuring wheel with smooth polyurethane surface for 10 mm solid shaft, circumference 200 mm	BEF-MR10200AP	4084738	
	Aluminum measuring wheel with ridged polyurethane surface for 10 mm solid shaft, cir- cumference 200 mm	BEF-MR10200APG	4084740	
0	Aluminum measuring wheel with studded polyurethane surface for 10 mm solid shaft, circumference 200 mm	BEF-MR10200APN	4084739	
())	Aluminum measuring wheel with cross-knurled surface for 10 mm solid shaft, circumference 300 mm $$	BEF-MR10300AK	2115703	
To Bal	Aluminum measuring wheel with smooth polyurethane surface for 10 mm solid shaft, circumference 300 mm	BEF-MR10300AP	2118512	
	Aluminum measuring wheel with ridged polyurethane surface for 10 mm solid shaft, cir- cumference 300 mm	BEF-MR10300APG	2118496	
(1)	Aluminum measuring wheel with studded polyurethane surface for 10 mm solid shaft, circumference 300 mm	BEF-MR10300APN	2118494	

MEASURING WHEEL ENCODERS

	Brief description	Туре	Part no.
(a)	Aluminum measuring wheel with cross-knurled surface for 10 mm solid shaft, circumfer- ence 500 mm	BEF-MR10500AK	4084733
	Aluminum measuring wheel with smooth polyurethane surface for 10 mm solid shaft, circumference 500 mm	BEF-MR10500AP	4084734
18.	Aluminum measuring wheel with ridged polyurethane surface for 10 mm solid shaft, cir- cumference 500 mm	BEF-MR10500APG	4084736
()	Aluminum measuring wheel with studded polyurethane surface for 10 mm solid shaft, circumference 500 mm $$	BEF-MR10500APN	4084735
	Spring arm for linear measurement with contact, spring contact pressure manually ad- justable without tools in 6 increments of 4 N from 0 24 N, can be combined with sep- arately available encoders and measuring wheels., MWS120 spring arm (part number: 2118239), 3 pcs. M4 x 16 cylinder head screws for adapter or encoder mounting	BEF-MWS120-ARM	2118239
Others			
//	<ul> <li>Connection type head A: Flying leads</li> <li>Connection type head B: Flying leads</li> <li>Signal type: SSI, Incremental, HIPERFACE<sup>®</sup></li> <li>Items supplied: By the meter</li> <li>Cable: 8-wire, PUR, halogen-free</li> <li>Description: SSI, Incremental, HIPERFACE<sup>®</sup>, shielded</li> </ul>	LTG-2308-MWENC	6027529
//	<ul> <li>Connection type head A: Flying leads</li> <li>Connection type head B: Flying leads</li> <li>Signal type: SSI, Incremental</li> <li>Items supplied: By the meter</li> <li>Cable: 11-wire, PUR</li> <li>Description: SSI, Incremental, shielded</li> </ul>	LTG-2411-MW	6027530
/	<ul> <li>Connection type head A: Flying leads</li> <li>Connection type head B: Flying leads</li> <li>Signal type: SSI, Incremental</li> <li>Items supplied: By the meter</li> <li>Cable: 12-wire, PUR, halogen-free</li> <li>Description: SSI, Incremental, shielded</li> </ul>	LTG-2512-MW	6027531
	<ul> <li>Connection type head A: Flying leads</li> <li>Connection type head B: Flying leads</li> <li>Signal type: SSI, TTL, HTL, Incremental</li> <li>Items supplied: By the meter</li> <li>Cable: 12-wire, UV and saltwater-resistant, PUR, halogen-free</li> <li>Description: SSI, TTL, HTL, Incremental, shielded, Head A: cable Head B: cable Cable: suitable for drag chain, PUR, halogen-free, shielded, UV and saltwater resistant, 4 x 2 x 0.25 mm<sup>2</sup> + 2 x 0.5 mm<sup>2</sup> + 2 x 0.14 mm<sup>2</sup>, Ø 7.8 mm</li> </ul>	LTG-2612-MW	6028516
	<ul> <li>Connection type head A: Female connector, M12, 8-pin, straight, A-coded</li> <li>Signal type: Incremental, SSI</li> <li>Cable: CAT5, CAT5e</li> <li>Description: Incremental, SSI, shielded, Head A: female connector, M12, 8-pin, straight, A encoded, shielded, for cable diameter 4 mm 8 mm Head B: - Operating temperature: -40 °C +85 °C</li> <li>Connection systems: IDC quick connection</li> <li>Permitted cross-section: 0.14 mm<sup>2</sup> 0.34 mm<sup>2</sup></li> </ul>	DOS-1208-GA01	6045001

MEASURING WHEEL ENCODERS

Brief description	Туре	Part no.
<ul> <li>Connection type head A: Male connector, M12, 8-pin, straight, A-coded</li> <li>Signal type: Incremental</li> <li>Cable: CAT5, CAT5e</li> <li>Description: Incremental, shielded, Head A: male connector, M12, 8-pin, straight, A coded, shielded, for cable diameter 4 mm 8 mm Head B: - Operating temperature: -40 ° C +85 ° C</li> <li>Connection systems: IDC quick connection</li> <li>Permitted cross-section: 0.14 mm<sup>2</sup> 0.34 mm<sup>2</sup></li> </ul>	STE-1208-GA01	6044892
<ul> <li>Connection type head A: Female connector, M12, 8-pin, straight</li> <li>Connection type head B: Flying leads</li> <li>Signal type: Incremental, SSI</li> <li>Cable: 2 m, 8-wire, PUR, halogen-free</li> <li>Description: Incremental, SSI, shielded, Head A: female connector, M12, 8-pin, straight Head B: cable Cable: suitable for drag chain, PVC, shielded, 4 x 2 x 0.25 mm<sup>2</sup>, Ø 7.0 mm</li> <li>Connection systems: Flying leads</li> </ul>	DOL-1208-G02MAC1	6032866
<ul> <li>Connection type head A: Female connector, M12, 8-pin, straight</li> <li>Connection type head B: Flying leads</li> <li>Signal type: Incremental, SSI</li> <li>Cable: 5 m, 8-wire, PUR, halogen-free</li> <li>Description: Incremental, SSI, shielded, Head A: female connector, M12, 8-pin, straight Head B: cable Cable: suitable for drag chain, PVC, shielded, 4 x 2 x 0.25 mm<sup>2</sup>, Ø 7.0 mm</li> <li>Connection systems: Flying leads</li> </ul>	DOL-1208-G05MAC1	6032867
<ul> <li>Connection type head A: Female connector, M12, 8-pin, straight</li> <li>Connection type head B: Flying leads</li> <li>Signal type: Incremental, SSI</li> <li>Cable: 10 m, 8-wire, PUR, halogen-free</li> <li>Description: Incremental, SSI, shielded, Head A: female connector, M12, 8-pin, straight Head B: cable Cable: suitable for drag chain, PVC, shielded, 4 x 2 x 0.25 mm<sup>2</sup>, Ø 7.0 mm</li> <li>Connection systems: Flying leads</li> </ul>	DOL-1208-G10MAC1	6032868
<ul> <li>Connection type head A: Female connector, M12, 8-pin, straight</li> <li>Connection type head B: Flying leads</li> <li>Signal type: Incremental, SSI</li> <li>Cable: 20 m, 8-wire, PUR, halogen-free</li> <li>Description: Incremental, SSI, shielded, Head A: female connector, M12, 8-pin, straight Head B: cable Cable: suitable for drag chain, PVC, shielded, 4 x 2 x 0.25 mm<sup>2</sup>, Ø 7.0 mm</li> <li>Connection systems: Flying leads</li> </ul>	DOL-1208-G20MAC1	6032869

## SICK AT A GLANCE

SICK is one of the leading manufacturers of intelligent sensors and sensor solutions for industrial applications. A unique range of products and services creates the perfect basis for controlling processes securely and efficiently, protecting individuals from accidents and preventing damage to the environment.

We have extensive experience in a wide range of industries and understand their processes and requirements. With intelligent sensors, we can deliver exactly what our customers need. In application centers in Europe, Asia and North America, system solutions are tested and optimized in accordance with customer specifications. All this makes us a reliable supplier and development partner.

Comprehensive services complete our offering: SICK LifeTime Services provide support throughout the machine life cycle and ensure safety and productivity.

For us, that is "Sensor Intelligence."

## WORLDWIDE PRESENCE:

Contacts and other locations -www.sick.com



Online data sheet

