

PFT-FRBX10SF10SSVLSSZ



PRESSURE SENSORS

PFT-FRBX10SF10SSVLSSZ | PFT

PRESSURE SENSORS



Ordering information

Туре	Part no.
PFT-FRBX10SF10SSVLSSZ	6076667

Other models and accessories -> www.sick.com/PFT





Detailed technical data

Features

Medium	Liquid, gaseous	
Pressure type	Gauge pressure	
Pressure unit	bar	
Measuring range	0 bar 0.1 bar	
Process temperature	-30 °C +100 °C	
Maximum ohmic load R _A	4 mA 20 mA, 2-wire ($R_A \le (L^+ - 10 \text{ V}) / 0.02 \text{ A [Ohm]}$) 0 V 5 V, 3-wire ($R_A > 5 \text{ kOhm}$) 0 V 10 V, 3-wire ($R_A > 10 \text{ kOhm}$)	
Output signal	0 V 10 V, 3-wire	
Specialty	Without	
Mechanics/electronics		
Process connection	G 1 B flush-mounted with O-ring	
Wetted parts	Flush-mounted membrane: Stainless steel 1.4571 with NBR 0-ring or FKM 0-ring (FKM with integrated cooling element)	
Internal transmission fluid	Synthetic oil (Not available for version with standard membrane for pressure ranges > 25 bar)	
Pressure port	Front-flush membrane	
Housing material	Stainless steel 1.4571	
Connection type	L-connector (DIN EN 175301-803 A)	
Supply voltage	14 V DC 30 V DC	
Electrical safety	Overvoltage protection: 36 V DC Short-circuit protection: Q _A towards M Reverse polarity protection: L ⁺ to M Protection class: III	
Dielectric strength	500~V DC, NEC Class 02 power supply (low voltage and low current max. 100 VA even in the event of a fault)	
CE-conformity	Pressure equipment directive: 2014/68/EU EMC directive: 2004/108/EC, EN 61326-2-3	
Weight sensor	Approx. 200 g	

¹⁾ Enclosure rating IP per IEC 60529. The enclosure rating classes specified only apply when connected with female connectors that provide the corresponding enclosure rating.

PFT-FRBX10SF10SSVLSSZ | PFT

PRESSURE SENSORS

Seal	NBR
Enclosure rating	IP65 ¹⁾
Protection class III	✓
MTTF	452 years

¹⁾ Enclosure rating IP per IEC 60529. The enclosure rating classes specified only apply when connected with female connectors that provide the corresponding enclosure rating.

Performance

\leq \pm 0.2 %, of span (Best Fit Straight Line, BFSL) according to IEC 61298-2
\leq ± 0.5 % of the span
$\leq \pm 0.1$ % of the span
\leq 1 ms \leq 10 ms at medium temperatures below $<$ –30 °C for pressure ranges up to 25 bar or with flush-mounted membrane
\leq ± 0.2 % of span (at reference conditions)
Mean TC of zero: \leq 0.2 % of span / 10 K (< 0.4 % for pressure ranges \leq 0.25 bar) Mean TC of span \leq 0.2 % of span / 10 K
0 °C +80 °C
Minimum 10 Mio. load cycles
-20 °C +80 °C
-20 °C +100 °C, with flush-mounted membrane and cooling element –20 °C +100 °C
1000 g according to IEC 60068-2-27 (mechanical shock) 400 g according to IEC 60068-2-27 (mechanical shock) for version with integrated cooling ele- ment
20 g according to IEC 60068-2-6 (vibration under resonance) 10 g according to IEC 60068-2-6 (vibration undencr resonae) for version with integrated cool- ing element

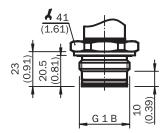
Classifications

	22000014
ECLASS 5.0	27200614
ECLASS 5.1.4	27200614
ECLASS 6.0	27200614
ECLASS 6.2	27200614
ECLASS 7.0	27200614
ECLASS 8.0	27200614
ECLASS 8.1	27200614
ECLASS 9.0	27200614
ECLASS 10.0	27200614
ECLASS 11.0	27200614
ECLASS 12.0	27200614
ETIM 5.0	EC011478
ETIM 6.0	EC011478
ETIM 7.0	EC011478
ETIM 8.0	EC011478
UNSPSC 16.0901	41112410

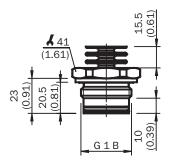
PRESSURE SENSORS

Dimensional drawing (Dimensions in mm (inch))

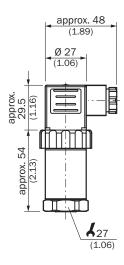
G 1 B without cooling section



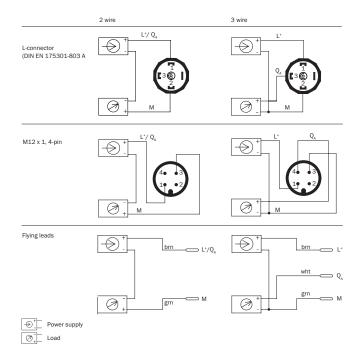
G 1 B with cooling section



Housing with L-connector (DIN EN 175301-803 A)



Connection type



Recommended accessories

Other models and accessories → www.sick.com/PFT

	Brief description	Туре	Part no.		
Flanges					
(Q)	Weld-in flange/weld-in socket for articles with flush-mounted membrane, process connection G 1 B, Stainless steel 1.4571	BEF-FL- 316G10-B0PH	5322450		
Mounting brackets and plates					
Fa	Mounting bracket for simple and stable wall mounting of pressure sensors with 27 mm hexagon, Aluminum	BEF-FL-ALUPBS-HLDR	5322501		

SICK AT A GLANCE

SICK is one of the leading manufacturers of intelligent sensors and sensor solutions for industrial applications. A unique range of products and services creates the perfect basis for controlling processes securely and efficiently, protecting individuals from accidents and preventing damage to the environment.

We have extensive experience in a wide range of industries and understand their processes and requirements. With intelligent sensors, we can deliver exactly what our customers need. In application centers in Europe, Asia and North America, system solutions are tested and optimized in accordance with customer specifications. All this makes us a reliable supplier and development partner.

Comprehensive services complete our offering: SICK LifeTime Services provide support throughout the machine life cycle and ensure safety and productivity.

For us, that is "Sensor Intelligence."

WORLDWIDE PRESENCE:

Contacts and other locations -www.sick.com



Online data sheet

