

PFT-SRB2X5SGDSEAALSSZ



PRESSURE SENSORS

PFT-SRB2X5SGDSEAALSSZ | PFT

PRESSURE SENSORS



Ordering information

| Туре | Part no. |
|-----------------------|----------|
| PFT-SRB2X5SGDSEAALSSZ | 6048583 |

Other models and accessories -> www.sick.com/PFT





Detailed technical data

Features

| Medium Liquid, gaseous Pressure type Gauge pressure | | |
|--|-----------------------------------|--|
| Pressure type Gauge pressure | | |
| | | |
| Pressure unit bar | | |
| Measuring range 0 bar 2.5 bar | | |
| Process temperature -40 °C +125 °C | | |
| Maximum ohmic load R_A 4 mA 20 mA, 2-wire ($R_A \le (L^+ - 10 V) / 0.02 A$ [0hm]) 0 V 5 V, 3-wire ($R_A > 5 k0hm$) 0 V 10 V, 3-wire ($R_A > 10 k0hm$) | | |
| Output signal 4 mA 20 mA, 2-wire | | |
| Specialty Without | | |
| Mechanics/electronics | | |
| Process connection G ½ B according to EN 837 | | |
| Wetted parts Standard memrane: Stainless steel 1.4571, stainless steel 1.4534 for mean 25 bar | asuring ranges > | |
| Internal transmission fluid Synthetic oil (Not available for version with standard membrane for pressure | re ranges > 25 bar) | |
| Pressure port Standard | | |
| Housing material Stainless steel 1.4571 | Stainless steel 1.4571 | |
| Connection type L-connector (DIN EN 175301-803 A) | L-connector (DIN EN 175301-803 A) | |
| Supply voltage 10 V DC 30 V DC | | |
| Electrical safety Overvoltage protection: 36 V DC Short-circuit protection: QA towards M | | |
| Reverse polarity protection: L ⁺ to M Protection class: III | | |
| Dielectric strength 500 V DC, NEC Class 02 power supply (low voltage and low current max. 10 event of a fault) | 00 VA even in the | |
| CE-conformity Pressure equipment directive: 2014/68/EU EMC directive: 2004/108/EC, EN 61326-2-3 | | |
| Weight sensor Approx. 200 g | | |

¹⁾ Enclosure rating IP per IEC 60529. The enclosure rating classes specified only apply when connected with female connectors that provide the corresponding enclosure rating.

PFT-SRB2X5SGDSEAALSSZ | PFT

PRESSURE SENSORS

| Seal | Without seal |
|----------------------|--------------------|
| Enclosure rating | IP65 ¹⁾ |
| Protection class III | \checkmark |
| MTTF | 403 years |

¹⁾ Enclosure rating IP per IEC 60529. The enclosure rating classes specified only apply when connected with female connectors that provide the corresponding enclosure rating.

Performance

| \leq ± 0.2 %, of span (Best Fit Straight Line, BFSL) according to IEC 61298-2 | |
|---|--|
| \leq ± 0.5 % of the span | |
| \leq ± 0.1 % of the span | |
| \leq 1 ms \leq 10 ms at medium temperatures below < –30 °C for pressure ranges up to 25 bar or with flush-mounted membrane | |
| \leq ± 0.2 % of span (at reference conditions) | |
| Mean TC of zero: \leq 0.2 $\%$ of span / 10 K (< 0.4 $\%$ for pressure ranges \leq 0.25 bar) Mean TC of span \leq 0.2 $\%$ of span / 10 K | |
| 0 °C +80 °C | |
| Minimum 10 Mio. load cycles | |
| | |
| -20 °C +80 °C | |
| -40 °C +100 °C, with flush-mounted membrane and cooling element –20 °C +100 °C | |
| 1000 g according to IEC 60068-2-27 (mechanical shock) 400 g according to IEC 60068-2-27 (mechanical shock) for version with integrated cooling ele- ment | |
| 20 g according to IEC 60068-2-6 (vibration under resonance) 10 g according to IEC 60068-2-6 (vibration undercr resonae) for version with integrated cool- ing element | |
| | |

Classifications

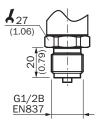
| ECLASS 5.0 | 27200614 |
|----------------|----------|
| | |
| ECLASS 5.1.4 | 27200614 |
| ECLASS 6.0 | 27200614 |
| ECLASS 6.2 | 27200614 |
| ECLASS 7.0 | 27200614 |
| ECLASS 8.0 | 27200614 |
| ECLASS 8.1 | 27200614 |
| ECLASS 9.0 | 27200614 |
| ECLASS 10.0 | 27200614 |
| ECLASS 11.0 | 27200614 |
| ECLASS 12.0 | 27200614 |
| ETIM 5.0 | EC011478 |
| ETIM 6.0 | EC011478 |
| ETIM 7.0 | EC011478 |
| ETIM 8.0 | EC011478 |
| UNSPSC 16.0901 | 41112410 |

PFT-SRB2X5SGDSEAALSSZ | PFT

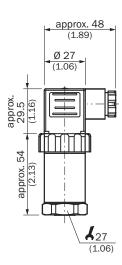
PRESSURE SENSORS

Dimensional drawing (Dimensions in mm (inch))

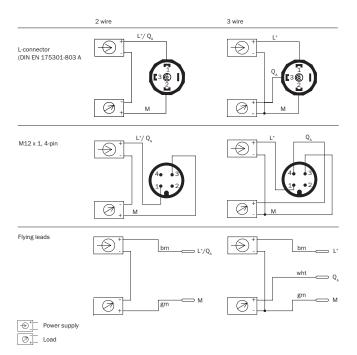
G $^{1\!\!/_2}$ B according to EN 837



Housing with L-connector (DIN EN 175301-803 A)



Connection type



Recommended accessories

Other models and accessories → www.sick.com/PFT

| | Brief description | Туре | Part no. |
|---------------|---|--------------------|----------|
| Mounting brac | ckets and plates | | |
| - Fait | Mounting bracket for simple and stable wall mounting of pressure sensors with 27 mm hexagon, Aluminum | BEF-FL-ALUPBS-HLDR | 5322501 |

SICK AT A GLANCE

SICK is one of the leading manufacturers of intelligent sensors and sensor solutions for industrial applications. A unique range of products and services creates the perfect basis for controlling processes securely and efficiently, protecting individuals from accidents and preventing damage to the environment.

We have extensive experience in a wide range of industries and understand their processes and requirements. With intelligent sensors, we can deliver exactly what our customers need. In application centers in Europe, Asia and North America, system solutions are tested and optimized in accordance with customer specifications. All this makes us a reliable supplier and development partner.

Comprehensive services complete our offering: SICK LifeTime Services provide support throughout the machine life cycle and ensure safety and productivity.

For us, that is "Sensor Intelligence."

WORLDWIDE PRESENCE:

Contacts and other locations -www.sick.com



Online data sheet

