

# RSB1-0300B100100FF4EZZZP0B

Roller Sensor Bar

**MULTITASK PHOTOELECTRIC SENSORS** 



## RSB1-0300B100100FF4EZZZP0B | Roller Sensor Bar

#### MULTITASK PHOTOELECTRIC SENSORS



#### Illustration may differ

### Ordering information

Туре	Part no.
RSB1-0300B100100FF4EZZZP0B	1140169

Included in delivery: BEF-AP-RSBHEX (1)

Other models and accessories → www.sick.com/Roller\_Sensor\_Bar









#### Detailed technical data

#### **Features**

Functional principle Photoelectric proximity sensor  Energetic  Sensing range Sensing range min. Sensing range max. Reference object Recommended sensing range for the best performance Photoelectric proximity sensor  Energetic  2 mm 300 mm Object with 90% remission factor (complies with standard white according to DIN 5033) 2 mm 45 mm
Sensing range  Sensing range min. Sensing range max.  Reference object  Recommended sensing range for the best per-  2 mm  300 mm  Object with 90% remission factor (complies with standard white according to DIN 5033)  2 mm 45 mm
Sensing range min.  Sensing range max.  Sensing range max.  Reference object  Recommended sensing range for the best per-
Sensing range max.  Reference object  Recommended sensing range for the best per-  Response max.  300 mm  Object with 90% remission factor (complies with standard white according to DIN 5033)  2 mm 45 mm
Reference object Object with 90% remission factor (complies with standard white according to DIN 5033)  Recommended sensing range for the best per-
Recommended sensing range for the best per- 2 mm 45 mm
Torrido
Emitted beam
Light source LED
Type of light Infrared light
Shape of light spot Point-shaped
Light spot size (distance) 27 mm x 29 mm (45 mm)
Maximum dispersion of the emitted beam around the standardized transmission axis (squint angle) $< +/-4^{\circ}$ (at Ta = +23 °C)
Key LED figures
LED risk group marking Free group
Wave length 850 nm
Average service life 100,000 h at $T_a = +25$ °C
Number of beams 2
Beam separation 100 mm
Distance from 1st beam to leading edge of housing (including end cap)  100 mm
Smallest detectable object (MDO) typ.
100 mm (Dependent on distance between beams)
Adjustment
None -
Indication
LED green Operating indicator Static on: power on
LED yellow Status of received light beam

	Static on: object present Static off: object not present
Special applications	Detecting flat objects, Detecting perforated objects, Detecting objects with position tolerances, Detecting uneven, shiny objects

#### Electronics

Supply voltage U <sub>B</sub>	LO V DC 30 V DC
Ripple ≤	5 5 V <sub>pp</sub>
	DC-12 (According to EN 60947-5-2) DC-13 (According to EN 60947-5-2)
Current consumption 8	8 mA, without load. At $U_B = 24 \text{ V}$
Protection class	
Digital output	
Number 1	L
Type Pt	PNP
Switching mode Da	Dark switching
Signal voltage PNP HIGH/LOW Ap	Approx. U <sub>B</sub> -2.5 V / 0 V
Output current I <sub>max.</sub> ≤	≤ 100 mA
0	Reverse polarity protected Overcurrent protected Short-circuit protected
Response time $\leq$	1 ms <sup>1)</sup>
Repeatability (response time) 1	L ms
Switching frequency 50	500 Hz <sup>2)</sup>
Pin/Wire assignment	
BN 1 +	- (L+)
WH 2 Q	$\Omega_2$
BU 3 - (	(M)
BK 4 Q	$\Omega_1$
Function of pin 4/black (BK) Di	Digital output, dark switching, object present → output LOW
Function of pin 2/white (WH) Di	Digital output, dark switching, object present → output LOW

 $<sup>^{1)}</sup>$  Signal transit time with resistive load.

#### Mechanics

Dimensions (W x H x D)	300 mm x 20.3 mm x 17 mm <sup>1)</sup>
Connection	Cable with connector M12, 4-pin, with knurled nut <sup>2)</sup>
Connection detail	
Deep-freeze property	Do not bend below 0 °C
Conductor size	0.13 mm <sup>2</sup>
Cable diameter	Ø 3.6 mm
Length of cable (L)	1,000 mm <sup>2)</sup>
Material	

 $<sup>^{1)}</sup>$  W = length of Roller Sensor Bar (in the installed state).

<sup>2)</sup> With light/dark ratio 1:1.

<sup>&</sup>lt;sup>2)</sup> Due to the manufacturing process, the cable can be a little longer.

Housing	Metal, Aluminum (anodised)
Front screen	Plastic, PMMA
Cable	Plastic, PVC
Male connector	Plastic, PVC
Weight	Approx. 109.1 g
Mounting system type	BEF-AP-RSBHEX, Hex adapter bracket

 $<sup>^{1)}</sup>$  W = length of Roller Sensor Bar (in the installed state).

#### Ambient data

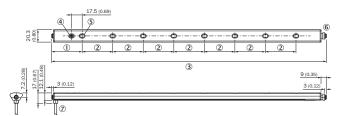
Enclosure rating	IP67 (EN 60529)
Ambient operating temperature	-40 °C +60 °C
Ambient temperature, storage	-40 °C +75 °C
Shock resistance	30 g, 11 ms (3 positive and 3 negative shocks along X, Y, Z axes, 18 total shocks (EN60068-2-27))
Vibration resistance	10 Hz 55 Hz (Amplitude 1 mm, 3 x 30 min (EN60068-2-6))
Air humidity	$15\ \% \dots 95\ \%,$ relative humidity (no condensation), as per IEC 60947-5-2
Electromagnetic compatibility (EMC)	EN 60947-5-2
UL File No.	NRKH.E189383 & NRKH7.E189383

#### Classifications

ECLASS 5.0	27270904
ECLASS 5.1.4	27270904
ECLASS 6.0	27270904
ECLASS 6.2	27270904
ECLASS 7.0	27270904
ECLASS 8.0	27270904
ECLASS 8.1	27270904
ECLASS 9.0	27270904
ECLASS 10.0	27270904
ECLASS 11.0	27270904
ECLASS 12.0	27270903
ETIM 5.0	EC002719
ETIM 6.0	EC002719
ETIM 7.0	EC002719
ETIM 8.0	EC002719
UNSPSC 16.0901	39121528

<sup>&</sup>lt;sup>2)</sup> Due to the manufacturing process, the cable can be a little longer.

#### Dimensional drawing (Dimensions in mm (inch))



- ① Distance from 1st beam to leading edge of housing (including end cap)
- ② Beam separation
- ③ Length of Roller Sensor Bar (in the installed state)
- 4 Display and adjustment elements
- ⑤ First beam (number of beams varies depending on the variant)
- ⑤ Spring loaded end cap (for further information see the installation note)
- 7 Connection

#### Adjustments

Display and adjustment elements



- ① LED green
- ② LED yellow

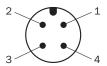
#### Installation note



(a) Range of motion of the spring loaded end cap (up to 5 mm of compression in uninstalled state)

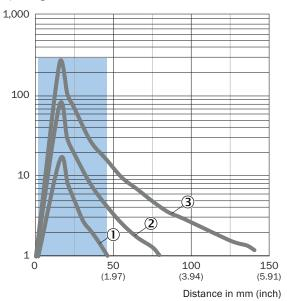
#### Connection type

M12 male connector, 4-pin



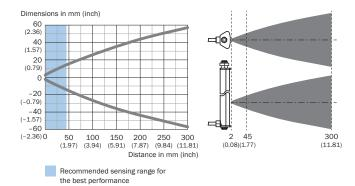
#### Characteristic curve

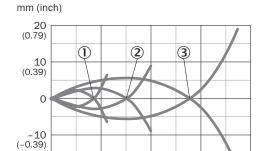




- Recommended sensing range for the best performance
- ① Black object, 6% remission factor
- ② Gray object, 18% remission factor
- 3 White object, 90% remission factor

#### Light spot size





80 (3.15)

Distance in mm (inch)

120 (4.72) 160 (6.30)

① Black object, 6% remission factor

40 (1.57)

-20 (-0.79) 0

- ② Gray object, 18% remission factor
- ③ White object, 90% remission factor

#### Recommended accessories

Other models and accessories → www.sick.com/Roller\_Sensor\_Bar

	Brief description	Туре	Part no.
Mounting brackets and plates			
	8 mm round adapter bracket with adhesive back	BEF-AP-RSBADHA	2127765
00	Adapter bracket with adhesive back	BEF-AP-RSBADHB	2127766
8 8	Adapter bracket to snap between hex sections	BEF-AP-RSBCON	2127768
	Hex adapter bracket	BEF-AP-RSBHEX	2127767
45 45 40 40 40 40 40 40 40 40 40 40 40 40 40	BEF-AP-RSBADHA, BEF-AP-RSBADHB, BEF-AP-RSBCON, BEF-AP-RSBHEX	BEF-AP-RSBKIT	2127759
Others			
	<ul> <li>Connection type head A: Male connector, M12, 4-pin, straight, A-coded</li> <li>Description: Unshielded</li> <li>Connection systems: Screw-type terminals</li> <li>Permitted cross-section: ≤ 0.75 mm²</li> </ul>	STE-1204-G	6009932
No.	<ul> <li>Connection type head A: Female connector, M12, 4-pin, straight, A-coded</li> <li>Connection type head B: Flying leads</li> <li>Signal type: Sensor/actuator cable</li> <li>Cable: 5 m, 4-wire, PVC</li> <li>Description: Sensor/actuator cable, unshielded</li> <li>Application: Zones with chemicals, Uncontaminated zones</li> </ul>	YF2A14- 050VB3XLEAX	2096235

## SICK AT A GLANCE

SICK is one of the leading manufacturers of intelligent sensors and sensor solutions for industrial applications. A unique range of products and services creates the perfect basis for controlling processes securely and efficiently, protecting individuals from accidents and preventing damage to the environment.

We have extensive experience in a wide range of industries and understand their processes and requirements. With intelligent sensors, we can deliver exactly what our customers need. In application centers in Europe, Asia and North America, system solutions are tested and optimized in accordance with customer specifications. All this makes us a reliable supplier and development partner.

Comprehensive services complete our offering: SICK LifeTime Services provide support throughout the machine life cycle and ensure safety and productivity.

For us, that is "Sensor Intelligence."

## **WORLDWIDE PRESENCE:**

Contacts and other locations -www.sick.com

