

RSB1-0350F050050AA4DZZZP0A

Roller Sensor Bar

MULTITASK PHOTOELECTRIC SENSORS





Illustration may differ

Ordering information

Туре	Part no.
RSB1-0350F050050AA4DZZZP0A	1129768

Included in delivery: BEF-AP-RSBADHA (1)

Other models and accessories → www.sick.com/Roller_Sensor_Bar









Detailed technical data

Features

reatures	
Functional principle	Photoelectric proximity sensor
Functional principle detail	Energetic
Sensing range	
Sensing range min.	2 mm
Sensing range max.	300 mm
Reference object	Object with 90% remission factor (complies with standard white according to DIN 5033)
Recommended sensing range for the best per- formance	2 mm 45 mm
Emitted beam	
Light source	LED
Type of light	Infrared light
Shape of light spot	Point-shaped
Light spot size (distance)	27 mm x 29 mm (45 mm)
Maximum dispersion of the emitted beam around the standardized transmission axis (squint angle)	< +/- 4° (at Ta = +23 °C)
Key LED figures	
LED risk group marking	Free group
Wave length	850 nm
Average service life	$100,000 \text{ h at T}_a = +25 \text{ °C}$
Number of beams	6
Beam separation	50 mm
Distance from 1st beam to leading edge of housing (including end cap)	50 mm
Smallest detectable object (MDO) typ.	
	50 mm (Dependent on distance between beams)
Adjustment	
None	-
Indication	
LED green	Operating indicator Static on: power on
LED yellow	Status of received light beam

	Static on: object present Static off: object not present
Special applications	Detecting flat objects, Detecting perforated objects, Detecting objects with position tolerances, Detecting uneven, shiny objects

Electronics

Supply voltage UB $10 \text{ V DC} 30 \text{ V DC}$ Ripple $\leq 5 \text{ V}_{pp}$ Usage categoryDC-12 (According to EN 60947-5-2) DC-13 (According to EN 60947-5-2)Current consumption 25 mA , without load. At $0 \text{ UB} = 24 \text{ V}$ Protection classIIIDigital outputNumber Type2 (Complementary) Push-pull: PNP/NPNSwitching modeLight switchingSignal voltage PNP HIGH/LOW Signal voltage PNP HIGH/LOWApprox. $0 \text{ UB} - 2.5 \text{ V} / 0 \text{ V}$ Approx. $0 \text{ Uput current } 1_{max}$ 1 Substite to mA Circuit protection outputsReverse polarity protected Overcurrent protected Short-circuit protected Short-circuit protected 1 ms Repeatability (response time) 1 ms Switching frequency 1 ms		
Usage category DC-12 (According to EN 60947-5-2) DC-13 (According to EN 60947-5-2) Current consumption 25 mA, without load. At $U_B = 24 \text{ V}$ Protection class Digital output Number Type 2 (Complementary) Push-pull: PNP/NPN Switching mode Light switching Signal voltage PNP HIGH/LOW Approx. $U_B - 2.5 \text{ V} / 0 \text{ V}$ Signal voltage NPN HIGH/LOW Output current I_{max} . $\leq 100 \text{ mA}$ Reverse polarity protected Overcurrent protected Overcurrent protected Short-circuit protected Short-circuit protected Response time Switching frequency $\leq 1 \text{ ms}^{-1}$ Switching frequency	Supply voltage U _B	10 V DC 30 V DC
DC-13 (According to EN 60947-5-2) Current consumption 25 mA, without load. At $U_B = 24 \text{ V}$ Protection class Digital output Number 2 (Complementary) Type Push-pull: PNP/NPN Switching mode Light switching Signal voltage PNP HIGH/LOW Approx. $U_B / 2.5 \text{ V} / 0 \text{ V}$ Approx. $U_B / 2.5 \text{ V} / 0 \text{ V}$ Approx. $U_B / 2.5 \text{ V} / 0 \text{ V}$ Output current I_{max} $\leq 100 \text{ mA}$ Response time $\leq 1 \text{ ms}^{-1}$ Response time $\leq 1 \text{ ms}^{-1}$ Repeatability (response time) 1 ms Switching frequency 500 Hz^{-2}	Ripple	≤ 5 V _{pp}
Protection class Digital output Number Type Push-pull: PNP/NPN Switching mode Light switching Signal voltage PNP HIGH/LOW Approx. U _B -2.5 V / 0 V Signal voltage NPN HIGH/LOW Approx. U _B / 2.5 V Output current I _{max} ≤ 100 mA Circuit protection outputs Reverse polarity protected Overcurrent protected Short-circuit protected Short-circuit protected Switching frequency Switching frequency Switching frequency III Push-pull: PNP/NPN Light switching Approx. U _B / 2.5 V / 0 V Approx. U _B / 2.5 V ≤ 100 mA Reverse polarity protected Overcurrent protected Short-circuit protected Short-circuit protected Short-circuit protected Short-circuit protected Switching frequency Switching frequency	Usage category	
Number 2 (Complementary) Type Push-pull: PNP/NPN Switching mode Light switching Signal voltage PNP HIGH/LOW Approx. U _B ·2.5 V / 0 V Signal voltage NPN HIGH/LOW Approx. U _B / < 2.5 V Output current I _{max.} ≤ 100 mA Circuit protection outputs Reverse polarity protected Overcurrent protected Short-circuit protected Response time ≤ 1 ms ¹) Repeatability (response time) 1 ms Switching frequency 500 Hz ²)	Current consumption	25 mA, without load. At $U_B = 24 \text{ V}$
Number Type Push-pull: PNP/NPN Switching mode Light switching Approx. $U_{B^{-}}2.5 \text{ V} / 0 \text{ V}$ Signal voltage PNP HIGH/LOW Approx. $U_{B^{-}}2.5 \text{ V} / 0 \text{ V}$ Output current I_{max} . Circuit protection outputs Reverse polarity protected Overcurrent protected Short-circuit protected	Protection class	III
Type Switching mode Light switching Signal voltage PNP HIGH/LOW Approx. U_B -2.5 V / 0 V Signal voltage NPN HIGH/LOW Approx. U_B < 2.5 V Output current I_{max} . $\leq 100 \text{ mA}$ Circuit protection outputs Reverse polarity protected Overcurrent protected Short-circuit protected Short-circuit protected Short-circuit protected Switching frequency 1 ms Switching frequency 500 Hz^{2}	Digital output	
Switching mode Signal voltage PNP HIGH/LOW Approx. $U_B \cdot 2.5 \text{ V} / 0 \text{ V}$ Signal voltage NPN HIGH/LOW Approx. $U_B \cdot 2.5 \text{ V}$ Output current $I_{max} \le 100 \text{ mA}$ Circuit protection outputs Reverse polarity protected Overcurrent protected Short-circuit protected Short-circui	Number	2 (Complementary)
Signal voltage PNP HIGH/LOW Approx. $U_B-2.5 \text{ V}/0 \text{ V}$ Signal voltage NPN HIGH/LOW Approx. $U_B/<2.5 \text{ V}$ Output current $I_{max} \le 100 \text{ mA}$ Circuit protection outputs Reverse polarity protected Overcurrent protected Short-circuit protected Response time $\le 1 \text{ ms}^{-1}$ Repeatability (response time) 1 ms Switching frequency 500 Hz^{-2}	Туре	Push-pull: PNP/NPN
Signal voltage NPN HIGH/LOW Approx. $U_B / < 2.5 \text{ V}$ Output current I_{max} . $\leq 100 \text{ mA}$ Circuit protection outputs Reverse polarity protected Overcurrent protected Short-circuit protected $\leq 1 \text{ ms}^{-1}$ Repeatability (response time) 1 ms Switching frequency $\leq 100 \text{ mA}$	Switching mode	Light switching
Output current I_{max} . $\leq 100 \text{ mA}$ Circuit protection outputs Reverse polarity protected Overcurrent protected Short-circuit protected Response time $\leq 1 \text{ ms}^{-1}$ Repeatability (response time) 1 ms Switching frequency 500 Hz^{-2}	Signal voltage PNP HIGH/LOW	Approx. U _B -2.5 V / 0 V
Circuit protection outputs Reverse polarity protected Overcurrent protected Short-circuit protected Short-circuit protected	Signal voltage NPN HIGH/LOW	Approx. $U_B / < 2.5 \text{ V}$
Overcurrent protected Short-circuit protected Response time \$\leq 1 \text{ ms}^{1}\$ Repeatability (response time) Switching frequency \$\leq 000 \text{Hz}^{2}\$	Output current I _{max.}	≤ 100 mA
Repeatability (response time) 1 ms Switching frequency 500 Hz ²⁾	Circuit protection outputs	Overcurrent protected
Switching frequency 500 Hz ²⁾	Response time	≤ 1 ms ¹⁾
300 Hz	Repeatability (response time)	1 ms
	Switching frequency	500 Hz ²⁾
Pin/Wire assignment	Pin/Wire assignment	
BN 1 + (L+)	BN 1	+ (L+)
WH 2 Q ₂	WH 2	Q_2
BU 3 - (M)	BU 3	- (M)
BK 4 Q ₁	ВК 4	Q_1
Function of pin 4/black (BK) Digital output, light switching, object present → output HIGH	Function of pin 4/black (BK)	Digital output, light switching, object present → output HIGH
Function of pin 2/white (WH) Digital output, light switching, object present → output HIGH	Function of pin 2/white (WH)	Digital output, light switching, object present → output HIGH

 $^{^{1)}}$ Signal transit time with resistive load. $^{2)}$ With light/dark ratio 1:1.

Mechanics

Dimensions (W x H x D)	350 mm x 20.3 mm x 17 mm ¹⁾
Connection	Cable with connector M12, 4-pin, with knurled nut ²⁾
Connection detail	
Deep-freeze property	Do not bend below 0 °C
Conductor size	0.13 mm ²
Cable diameter	Ø 3.6 mm
Length of cable (L)	500 mm ²⁾

 $^{^{1)}}$ W = length of Roller Sensor Bar (in the installed state).

²⁾ Due to the manufacturing process, the cable can be a little longer.

Material	
Housing	Metal, Aluminum (anodised)
Front screen	Plastic, PMMA
Cable	Plastic, PVC
Male connector	Plastic, PVC
Weight	Approx. 127.3 g
Mounting system type	BEF-AP-RSBADHA, 8 mm round adapter bracket with adhesive back

 $^{^{1)}}$ W = length of Roller Sensor Bar (in the installed state).

Ambient data

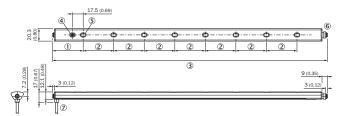
Enclosure rating	IP67 (EN 60529)
Ambient operating temperature	-40 °C +60 °C
Ambient temperature, storage	-40 °C +75 °C
Shock resistance	30 g, 11 ms (3 positive and 3 negative shocks along X, Y, Z axes, 18 total shocks (EN60068-2-27))
Vibration resistance	10 Hz 55 Hz (Amplitude 1 mm, 3 x 30 min (EN60068-2-6))
Air humidity	$15\ \% \dots 95\ \%$, relative humidity (no condensation), as per IEC 60947-5-2
Electromagnetic compatibility (EMC)	EN 60947-5-2
UL File No.	NRKH.E189383 & NRKH7.E189383

Classifications

ECLASS 5.0	27270904
ECLASS 5.1.4	27270904
ECLASS 6.0	27270904
ECLASS 6.2	27270904
ECLASS 7.0	27270904
ECLASS 8.0	27270904
ECLASS 8.1	27270904
ECLASS 9.0	27270904
ECLASS 10.0	27270904
ECLASS 11.0	27270904
ECLASS 12.0	27270903
ETIM 5.0	EC002719
ETIM 6.0	EC002719
ETIM 7.0	EC002719
ETIM 8.0	EC002719
UNSPSC 16.0901	39121528

 $^{^{\}rm 2)}$ Due to the manufacturing process, the cable can be a little longer.

Dimensional drawing (Dimensions in mm (inch))



- ① Distance from 1st beam to leading edge of housing (including end cap)
- ② Beam separation
- ③ Length of Roller Sensor Bar (in the installed state)
- Display and adjustment elements
- ⑤ First beam (number of beams varies depending on the variant)
- ⑤ Spring loaded end cap (for further information see the installation note)
- 7 Connection

Adjustments

Display and adjustment elements



- ① LED green
- ② LED yellow

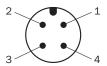
Installation note



(a) Range of motion of the spring loaded end cap (up to 5 mm of compression in uninstalled state)

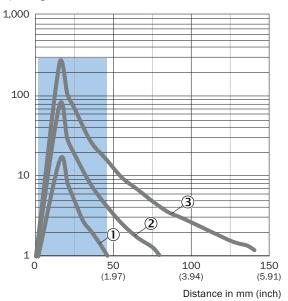
Connection type

M12 male connector, 4-pin



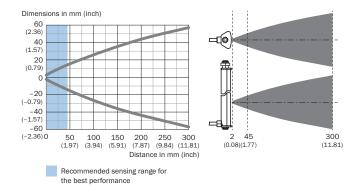
Characteristic curve



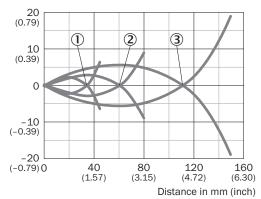


- Recommended sensing range for the best performance
- ① Black object, 6% remission factor
- ② Gray object, 18% remission factor
- 3 White object, 90% remission factor

Light spot size







- ① Black object, 6% remission factor
- ② Gray object, 18% remission factor
- ③ White object, 90% remission factor

Recommended accessories

Other models and accessories → www.sick.com/Roller_Sensor_Bar

	Brief description	Туре	Part no.
Mounting brackets and plates			
	8 mm round adapter bracket with adhesive back	BEF-AP-RSBADHA	2127765
	Adapter bracket with adhesive back	BEF-AP-RSBADHB	2127766
	Adapter bracket to snap between hex sections	BEF-AP-RSBCON	2127768
	Hex adapter bracket	BEF-AP-RSBHEX	2127767
48 48 48 48 48 48 48 48 48 48 48 48 48 4	BEF-AP-RSBADHA, BEF-AP-RSBADHB, BEF-AP-RSBCON, BEF-AP-RSBHEX	BEF-AP-RSBKIT	2127759
Others			
	 Connection type head A: Male connector, M12, 4-pin, straight, A-coded Description: Unshielded Connection systems: Screw-type terminals Permitted cross-section: ≤ 0.75 mm² 	STE-1204-G	6009932
	 Connection type head A: Female connector, M12, 4-pin, straight, A-coded Connection type head B: Flying leads Signal type: Sensor/actuator cable Cable: 5 m, 4-wire, PVC Description: Sensor/actuator cable, unshielded Application: Zones with chemicals, Uncontaminated zones 	YF2A14- 050VB3XLEAX	2096235

SICK AT A GLANCE

SICK is one of the leading manufacturers of intelligent sensors and sensor solutions for industrial applications. A unique range of products and services creates the perfect basis for controlling processes securely and efficiently, protecting individuals from accidents and preventing damage to the environment.

We have extensive experience in a wide range of industries and understand their processes and requirements. With intelligent sensors, we can deliver exactly what our customers need. In application centers in Europe, Asia and North America, system solutions are tested and optimized in accordance with customer specifications. All this makes us a reliable supplier and development partner.

Comprehensive services complete our offering: SICK LifeTime Services provide support throughout the machine life cycle and ensure safety and productivity.

For us, that is "Sensor Intelligence."

WORLDWIDE PRESENCE:

Contacts and other locations -www.sick.com

