

# RSB1-0486C130113KK3FZZZZZZ

Roller Sensor Bar

**MULTITASK PHOTOELECTRIC SENSORS** 






#### Ordering information

Туре	Part no.
RSB1-0486C130113KK3FZZZZZZ	1126316

Other models and accessories → www.sick.com/Roller\_Sensor\_Bar









#### Detailed technical data

#### **Features**

reatures	
Functional principle	Photoelectric proximity sensor
Functional principle detail	Energetic
Sensing range	
Sensing range min.	2 mm
Sensing range max.	300 mm
Reference object	Object with 90% remission factor (complies with standard white according to DIN 5033)
Recommended sensing range for the best per- formance	2 mm 45 mm
Emitted beam	
Light source	LED
Type of light	Infrared light
Shape of light spot	Point-shaped
Light spot size (distance)	27 mm x 29 mm (45 mm)
Maximum dispersion of the emitted beam around the standardized transmission axis (squint angle)	< +/- 4° (at Ta = +23 °C)
Key LED figures	
LED risk group marking	Free group
Wave length	850 nm
Average service life	$100,000 \text{ h at T}_{a} = +25  ^{\circ}\text{C}$
Number of beams	3
Beam separation	130 mm
Distance from 1st beam to leading edge of housing (including end cap)	113 mm
Smallest detectable object (MDO) typ.	
	130 mm (Dependent on distance between beams)
Adjustment	
None	-
Indication	
LED green	Operating indicator Static on: power on
LED yellow	Status of received light beam

	Static on: object present Static off: object not present
Special applications	Detecting flat objects, Detecting perforated objects, Detecting objects with position tolerances, Detecting uneven, shiny objects

#### **Electronics**

Ripple		
Usage category DC-12 (According to EN 60947-5-2) DC-13 (According to EN 60947-5-2) DC-13 (According to EN 60947-5-2)   Current consumption 15 mA, without load. At U <sub>B</sub> = 24 V   Protection class III   Digital output 1   Number 1 Type   Switching mode Dark switching   Signal voltage PNP HIGH/LOW Approx. U <sub>B</sub> -2.5 V / 0 V   Output current I <sub>max</sub> ≤ 100 mA   Circuit protection outputs Reverse polarity protected Overcurrent protected Short-circuit protected Short-circuit protected Short-circuit protected   Repeatability (response time) ≤ 1 ms ¹¹   Switching frequency 500 Hz ²²   Pin/Wire assignment + (L+)   WH 2 Q2   BU 3 -(M)   BK 4 Q1   Function of pin 4/black (BK) Digital output, dark switching, object present → output LOW	Supply voltage U <sub>B</sub>	10 V DC 30 V DC
Current consumption  Protection class  III  Protection class  Number Type PNP: open collector Switching mode Signal voltage PNP HIGH/LOW Output current I <sub>max</sub> 4:00 mA  Circuit protection outputs  Response time Switching frequency Switching frequency PIn/Wire assignment  BN 1	Ripple	≤ 5 V <sub>pp</sub>
Protection class         Digital output         Number Type       PNP: open collector         Switching mode       Dark switching         Signal voltage PNP HIGH/LOW       Approx. Ug-2.5 V / 0 V         Output current I <sub>max.</sub> ≤ 100 mA         Circuit protection outputs       Reverse polarity protected Overcurrent protected Short-circuit protected         Repeatability (response time)       1 ms         Switching frequency       500 Hz ²)         Pin/Wire assignment         BN 1 + (L+)         WH 2       Q2         BU 3 - (M)         BK 4 Q1         Function of pin 4/black (BK)       Digital output, dark switching, object present → output LOW	Usage category	
Number 1 Switching mode Signal voltage PNP HIGH/LOW Output current I <sub>max.</sub> 2 100 mA Circuit protection outputs Response time Switching frequency Switching frequency Switching frequency BN + (L+) WH 2 Q2 BU 3 - (M) White assignment Function of pin 4/black (BK) Signal voltage PNP HIGH/LOW Approx. U <sub>B</sub> ·2.5 V / 0 V Approx.	Current consumption	15 mA, without load. At $U_B = 24 \text{ V}$
Number Type PNP: open collector  Switching mode Signal voltage PNP HIGH/LOW Output current I <sub>max</sub> . ≤ 100 mA  Circuit protection outputs Response time Switching frequency  Pin/Wire assignment  BN 1 + (L+) WH 2 Q2 BU 3 - (M) BW 4 Q1 Function of pin 4/black (BK)  Polark switching, object present → output LOW	Protection class	III
Type Switching mode Signal voltage PNP HIGH/LOW Approx. U <sub>B</sub> -2.5 V / 0 V  Output current I <sub>max.</sub> ≤ 100 mA  Circuit protection outputs Reverse polarity protected Overcurrent protected Short-circuit protected Short-circuit protected  Response time ≤ 1 ms ¹¹  Repeatability (response time) 1 ms  Switching frequency 500 Hz ²¹  Plin/Wire assignment  BN 1 + (L+)  WH 2 Q <sub>2</sub> BU 3 - (M)  BK 4 Q <sub>1</sub> Function of pin 4/black (BK) Digital output, dark switching, object present → output LOW	Digital output	
Switching mode Signal voltage PNP HIGH/LOW Output current I <sub>max.</sub> ≤ 100 mA  Circuit protection outputs Response time ≤ 1 ms <sup>1)</sup> Repeatability (response time) 1 ms Switching frequency Fin/Wire assignment  BN 1 + (L+) WH 2 Q2 BU 3 - (M) BK 4 Q1  Function of pin 4/black (BK)  Digital output, dark switching, object present → output LOW	Number	1
Signal voltage PNP HIGH/LOW Output current I <sub>max.</sub> ≤ 100 mA Circuit protection outputs Response time ≤ 1 ms ¹) 1 ms Switching frequency Switching frequency Pln/Wire assignment  BN 1 + (L+) WH 2 Q2 BU 3 - (M) BK 4 Q1 Function of pin 4/black (BK) Digital output, dark switching, object present → output LOW	Туре	PNP: open collector
Output current I <sub>max.</sub> ≤ 100 mA  Circuit protection outputs Reverse polarity protected Overcurrent protected Short-circuit protected Short-circuit protected  Response time ≤ 1 ms ¹)  1 ms Switching frequency Switching frequency  Pin/Wire assignment  BN 1 + (L+) WH 2 Q2 BU 3 - (M) BK 4 Q1  Function of pin 4/black (BK) Digital output, dark switching, object present → output LOW	Switching mode	Dark switching
Circuit protection outputs  Reverse polarity protected Overcurrent protected Short-circuit protected	Signal voltage PNP HIGH/LOW	Approx. U <sub>B</sub> -2.5 V / 0 V
Overcurrent protected Short-circuit protected  Response time ≤ 1 ms ¹)  Repeatability (response time) 1 ms  Switching frequency 500 Hz ²)  Pin/Wire assignment  BN 1 + (L+)  WH 2 Q2  BU 3 -(M)  BK 4 Q1  Function of pin 4/black (BK) Digital output, dark switching, object present → output LOW	Output current I <sub>max.</sub>	≤ 100 mA
Repeatability (response time) Switching frequency Switching frequency  Fin/Wire assignment  BN 1 + (L+) WH 2 Q2 BU 3 - (M) BK 4 Q1  Function of pin 4/black (BK)  Digital output, dark switching, object present → output LOW	Circuit protection outputs	Overcurrent protected
Switching frequency $500 \text{ Hz}^{2}$ Pin/Wire assignment  BN 1 + (L+)  WH 2 Q <sub>2</sub> BU 3 - (M)  BK 4 Q <sub>1</sub> Function of pin 4/black (BK) Digital output, dark switching, object present $\rightarrow$ output LOW	Response time	$\leq$ 1 ms $^{1)}$
Pin/Wire assignment  BN 1 + (L+)  WH 2 Q2  BU 3 - (M)  BK 4 Q1  Function of pin 4/black (BK) Digital output, dark switching, object present → output LOW	Repeatability (response time)	1 ms
BN 1 $+$ (L+) WH 2 $Q_2$ BU 3 $-$ (M) BK 4 $Q_1$ Function of pin 4/black (BK) Digital output, dark switching, object present $\rightarrow$ output LOW	Switching frequency	500 Hz <sup>2)</sup>
WH 2 ${\rm Q}_2$ BU 3 $$ - (M) BK 4 ${\rm Q}_1$ Function of pin 4/black (BK) Digital output, dark switching, object present $\rightarrow$ output LOW	Pin/Wire assignment	
BU 3 $_{-}$ (M) BK 4 $_{\rm Q_1}$ Function of pin 4/black (BK) Digital output, dark switching, object present $\rightarrow$ output LOW	BN 1	+ (L+)
BK 4 Q <sub>1</sub> Function of pin 4/black (BK) Digital output, dark switching, object present → output LOW	WH 2	$Q_2$
Function of pin 4/black (BK) Digital output, dark switching, object present → output LOW	BU 3	- (M)
	BK 4	$Q_1$
Function of pin 2/white (WH) Digital output, dark existence chiest procent a output LOW	Function of pin 4/black (BK)	Digital output, dark switching, object present → output LOW
Tunicuon or pin 2/ write (wri) Digital output, dank switching, object present - output Low	Function of pin 2/white (WH)	Digital output, dark switching, object present → output LOW

 $<sup>^{1)}</sup>$  Signal transit time with resistive load.

#### Mechanics

Dimensions (W x H x D)	486 mm x 20.3 mm x 17 mm <sup>1)</sup>
Connection	Cable with connector M8, 4-pin, with knurled nut <sup>2)</sup>
Connection detail	
Deep-freeze property	Do not bend below 0 °C
Conductor size	0.13 mm <sup>2</sup>
Cable diameter	Ø 3.6 mm
Length of cable (L)	1,500 mm <sup>2)</sup>
Material	

 $<sup>^{1)}</sup>$  W = length of Roller Sensor Bar (in the installed state).

<sup>2)</sup> With light/dark ratio 1:1.

<sup>&</sup>lt;sup>2)</sup> Due to the manufacturing process, the cable can be a little longer.

Housing	Metal, Aluminum (anodised)
Front screen	Plastic, PMMA
Cable	Plastic, PVC
Male connector	Plastic, PVC
Weight	Approx. 176.5 g
Mounting system type	None

 $<sup>^{1)}</sup>$  W = length of Roller Sensor Bar (in the installed state).

#### Ambient data

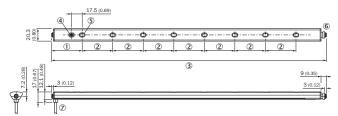
Enclosure rating	IP67 (EN 60529)
Ambient operating temperature	-40 °C +60 °C
Ambient temperature, storage	-40 °C +75 °C
Shock resistance	30 g, 11 ms (3 positive and 3 negative shocks along X, Y, Z axes, 18 total shocks (EN60068-2-27))
Vibration resistance	10 Hz 55 Hz (Amplitude 1 mm, 3 x 30 min (EN60068-2-6))
Air humidity	$15\ \% \dots 95\ \%,$ relative humidity (no condensation), as per IEC 60947-5-2
Electromagnetic compatibility (EMC)	EN 60947-5-2
UL File No.	NRKH.E189383 & NRKH7.E189383

#### Classifications

ECLASS 5.0	27270904
ECLASS 5.1.4	27270904
ECLASS 6.0	27270904
ECLASS 6.2	27270904
ECLASS 7.0	27270904
ECLASS 8.0	27270904
ECLASS 8.1	27270904
ECLASS 9.0	27270904
ECLASS 10.0	27270904
ECLASS 11.0	27270904
ECLASS 12.0	27270903
ETIM 5.0	EC002719
ETIM 6.0	EC002719
ETIM 7.0	EC002719
ETIM 8.0	EC002719
UNSPSC 16.0901	39121528

<sup>&</sup>lt;sup>2)</sup> Due to the manufacturing process, the cable can be a little longer.

#### Dimensional drawing (Dimensions in mm (inch))



- ① Distance from 1st beam to leading edge of housing (including end cap)
- ② Beam separation
- ③ Length of Roller Sensor Bar (in the installed state)
- Display and adjustment elements
- ⑤ First beam (number of beams varies depending on the variant)
- ⑤ Spring loaded end cap (for further information see the installation note)
- 7 Connection

#### Adjustments

Display and adjustment elements



- ① LED green
- ② LED yellow

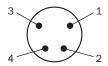
#### Installation note



(a) Range of motion of the spring loaded end cap (up to 5 mm of compression in uninstalled state)

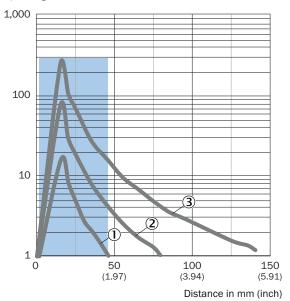
#### Connection type

Male connector M8, 4-pin



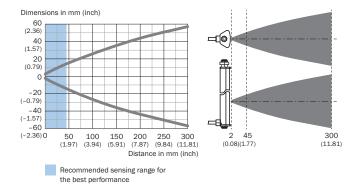
#### Characteristic curve



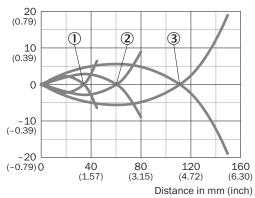


- Recommended sensing range for the best performance
- ① Black object, 6% remission factor
- ② Gray object, 18% remission factor
- 3 White object, 90% remission factor

#### Light spot size







- ① Black object, 6% remission factor
- ② Gray object, 18% remission factor
- ③ White object, 90% remission factor

#### Recommended accessories

Other models and accessories → www.sick.com/Roller\_Sensor\_Bar

	Brief description	Туре	Part no.	
Mounting brad	Mounting brackets and plates			
	8 mm round adapter bracket with adhesive back	BEF-AP-RSBADHA	2127765	
	Adapter bracket with adhesive back	BEF-AP-RSBADHB	2127766	
8 8	Adapter bracket to snap between hex sections	BEF-AP-RSBCON	2127768	
	Hex adapter bracket	BEF-AP-RSBHEX	2127767	
45 45 45 45 45 45 45 45 45 45 45 45 45 4	BEF-AP-RSBADHA, BEF-AP-RSBADHB, BEF-AP-RSBCON, BEF-AP-RSBHEX	BEF-AP-RSBKIT	2127759	
Others				
	<ul> <li>Connection type head A: Male connector, M8, 4-pin, straight, A-coded</li> <li>Description: Unshielded</li> <li>Connection systems: Screw-type terminals</li> <li>Permitted cross-section: 0.14 mm² 0.5 mm²</li> </ul>	STE-0804-G	6037323	
	<ul> <li>Connection type head A: Female connector, M8, 4-pin, straight, A-coded</li> <li>Connection type head B: Flying leads</li> <li>Signal type: Sensor/actuator cable</li> <li>Cable: 5 m, 4-wire, PVC</li> <li>Description: Sensor/actuator cable, unshielded</li> <li>Application: Zones with chemicals, Uncontaminated zones</li> </ul>	YF8U14- 050VA3XLEAX	2095889	

### SICK AT A GLANCE

SICK is one of the leading manufacturers of intelligent sensors and sensor solutions for industrial applications. A unique range of products and services creates the perfect basis for controlling processes securely and efficiently, protecting individuals from accidents and preventing damage to the environment.

We have extensive experience in a wide range of industries and understand their processes and requirements. With intelligent sensors, we can deliver exactly what our customers need. In application centers in Europe, Asia and North America, system solutions are tested and optimized in accordance with customer specifications. All this makes us a reliable supplier and development partner.

Comprehensive services complete our offering: SICK LifeTime Services provide support throughout the machine life cycle and ensure safety and productivity.

For us, that is "Sensor Intelligence."

## **WORLDWIDE PRESENCE:**

Contacts and other locations -www.sick.com

