

RSB1-0550E055165FP4CZZZP0A

Roller Sensor Bar

MULTITASK PHOTOELECTRIC SENSORS



RSB1-0550E055165FP4CZZZP0A | Roller Sensor Bar

MULTITASK PHOTOELECTRIC SENSORS



Illustration may differ

Ordering information

Туре	Part no.
RSB1-0550E055165FP4CZZZP0A	1129423

Included in delivery: BEF-AP-RSBADHA (1)

Other models and accessories → www.sick.com/Roller_Sensor_Bar









Detailed technical data

Features

reatures			
Functional principle	Photoelectric proximity sensor		
Functional principle detail	Energetic		
Sensing range			
Sensing range min.	2 mm		
Sensing range max.	300 mm		
Reference object	Object with 90% remission factor (complies with standard white according to DIN 5033)		
Recommended sensing range for the best per- formance	2 mm 45 mm		
Emitted beam			
Light source	LED		
Type of light	Infrared light		
Shape of light spot	Point-shaped		
Light spot size (distance)	27 mm x 29 mm (45 mm)		
Maximum dispersion of the emitted beam around the standardized transmission axis (squint angle)	< +/- 4° (at Ta = +23 °C)		
Key LED figures			
LED risk group marking	Free group		
Wave length	850 nm		
Average service life	$100,000 \text{ h at T}_{a} = +25 \text{ °C}$		
Number of beams	5		
Beam separation	55 mm		
Distance from 1st beam to leading edge of housing (including end cap)	165 mm		
Smallest detectable object (MDO) typ.			
	165 mm (Dependent on distance between beams)		
Adjustment			
None	-		
Indication			
LED green	Operating indicator Static on: power on		
LED yellow	Status of received light beam		
Wave length Average service life Number of beams Beam separation Distance from 1st beam to leading edge of housing (including end cap) Smallest detectable object (MDO) typ. Adjustment None Indication LED green	850 nm 100,000 h at T _a = +25 °C 5 55 mm 165 mm 165 mm (Dependent on distance between beams) - Operating indicator Static on: power on		

	Static on: object present Static off: object not present
Special applications	Detecting flat objects, Detecting perforated objects, Detecting objects with position tolerances, Detecting uneven, shiny objects

Electronics

Supply voltage U _B	10 V DC 30 V DC
Ripple	≤ 5 V _{pp}
Usage category	DC-12 (According to EN 60947-5-2) DC-13 (According to EN 60947-5-2)
Current consumption	23 mA, without load. At $U_B = 24 \text{ V}$
Protection class	III
Digital output	
Number	1
Туре	PNP
Switching mode	Light/dark switching
Signal voltage PNP HIGH/LOW	Approx. U _B -2.5 V / 0 V
Output current I _{max.}	≤ 100 mA
Circuit protection outputs	Reverse polarity protected Overcurrent protected Short-circuit protected
Response time	\leq 1 ms $^{1)}$
Repeatability (response time)	1 ms
Switching frequency	500 Hz ²⁾
Pin/Wire assignment	
BN 1	+ (L+)
WH 2	Q_2
BU 3	- (M)
BK 4	Q_1
Function of pin 4/black (BK)	Digital output, dark switching, object present → output LOW
Function of pin 2/white (WH)	Digital output, light switching, object present → output HIGH

 $^{^{1)}}$ Signal transit time with resistive load.

Mechanics

Dimensions (W x H x D)	550 mm x 20.3 mm x 17 mm ¹⁾
Connection	Cable with connector M12, 4-pin, with knurled nut ²⁾
Connection detail	
Deep-freeze property	Do not bend below 0 °C
Conductor size	0.13 mm ²
Cable diameter	Ø 3.6 mm
Length of cable (L)	300 mm ²⁾
Material	

 $^{^{1)}}$ W = length of Roller Sensor Bar (in the installed state).

²⁾ With light/dark ratio 1:1.

²⁾ Due to the manufacturing process, the cable can be a little longer.

Housing	Metal, Aluminum (anodised)
Front screen	Plastic, PMMA
Cable	Plastic, PVC
Male connector	Plastic, PVC
Weight	Approx. 199.7 g
Mounting system type	BEF-AP-RSBADHA, 8 mm round adapter bracket with adhesive back

 $^{^{1)}}$ W = length of Roller Sensor Bar (in the installed state).

Ambient data

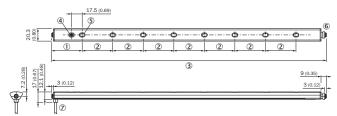
Enclosure rating	IP67 (EN 60529)
Ambient operating temperature	-40 °C +60 °C
Ambient temperature, storage	-40 °C +75 °C
Shock resistance	30 g, 11 ms (3 positive and 3 negative shocks along X, Y, Z axes, 18 total shocks (EN60068-2-27))
Vibration resistance	10 Hz 55 Hz (Amplitude 1 mm, 3 x 30 min (EN60068-2-6))
Air humidity	$15\ \% \dots 95\ \%,$ relative humidity (no condensation), as per IEC 60947-5-2
Electromagnetic compatibility (EMC)	EN 60947-5-2
UL File No.	NRKH.E189383 & NRKH7.E189383

Classifications

ECLASS 5.0	27270904
ECLASS 5.1.4	27270904
ECLASS 6.0	27270904
ECLASS 6.2	27270904
ECLASS 7.0	27270904
ECLASS 8.0	27270904
ECLASS 8.1	27270904
ECLASS 9.0	27270904
ECLASS 10.0	27270904
ECLASS 11.0	27270904
ECLASS 12.0	27270903
ETIM 5.0	EC002719
ETIM 6.0	EC002719
ETIM 7.0	EC002719
ETIM 8.0	EC002719
UNSPSC 16.0901	39121528

²⁾ Due to the manufacturing process, the cable can be a little longer.

Dimensional drawing (Dimensions in mm (inch))



- ① Distance from 1st beam to leading edge of housing (including end cap)
- ② Beam separation
- ③ Length of Roller Sensor Bar (in the installed state)
- 4 Display and adjustment elements
- ⑤ First beam (number of beams varies depending on the variant)
- ⑤ Spring loaded end cap (for further information see the installation note)
- 7 Connection

Adjustments

Display and adjustment elements



- ① LED green
- ② LED yellow

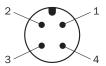
Installation note



® Range of motion of the spring loaded end cap (up to 5 mm of compression in uninstalled state)

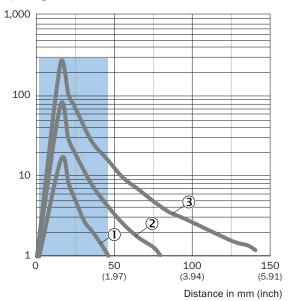
Connection type

M12 male connector, 4-pin



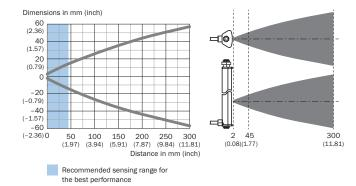
Characteristic curve



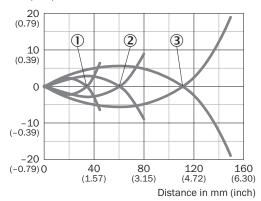


- Recommended sensing range for the best performance
- ① Black object, 6% remission factor
- ② Gray object, 18% remission factor
- 3 White object, 90% remission factor

Light spot size







- ① Black object, 6% remission factor
- ② Gray object, 18% remission factor
- ③ White object, 90% remission factor

Recommended accessories

Other models and accessories → www.sick.com/Roller_Sensor_Bar

	Brief description	Туре	Part no.
Mounting brackets and plates			
	8 mm round adapter bracket with adhesive back	BEF-AP-RSBADHA	2127765
00	Adapter bracket with adhesive back	BEF-AP-RSBADHB	2127766
8 8	Adapter bracket to snap between hex sections	BEF-AP-RSBCON	2127768
	Hex adapter bracket	BEF-AP-RSBHEX	2127767
45 45 45 45 45 45 45 45 45 45 45 45 45 4	BEF-AP-RSBADHA, BEF-AP-RSBADHB, BEF-AP-RSBCON, BEF-AP-RSBHEX	BEF-AP-RSBKIT	2127759
Others			
	 Connection type head A: Male connector, M12, 4-pin, straight, A-coded Description: Unshielded Connection systems: Screw-type terminals Permitted cross-section: ≤ 0.75 mm² 	STE-1204-G	6009932
No.	 Connection type head A: Female connector, M12, 4-pin, straight, A-coded Connection type head B: Flying leads Signal type: Sensor/actuator cable Cable: 5 m, 4-wire, PVC Description: Sensor/actuator cable, unshielded Application: Zones with chemicals, Uncontaminated zones 	YF2A14- 050VB3XLEAX	2096235

SICK AT A GLANCE

SICK is one of the leading manufacturers of intelligent sensors and sensor solutions for industrial applications. A unique range of products and services creates the perfect basis for controlling processes securely and efficiently, protecting individuals from accidents and preventing damage to the environment.

We have extensive experience in a wide range of industries and understand their processes and requirements. With intelligent sensors, we can deliver exactly what our customers need. In application centers in Europe, Asia and North America, system solutions are tested and optimized in accordance with customer specifications. All this makes us a reliable supplier and development partner.

Comprehensive services complete our offering: SICK LifeTime Services provide support throughout the machine life cycle and ensure safety and productivity.

For us, that is "Sensor Intelligence."

WORLDWIDE PRESENCE:

Contacts and other locations -www.sick.com

