

SICK Sensor Intelligence.

MULTITASK PHOTOELECTRIC SENSORS

MULTITASK PHOTOELECTRIC SENSORS



Ordering information

Туре	Part no.
RSB1-0725D145145PNAGS01P0E	1133501

Other models and accessories -> www.sick.com/Roller_Sensor_Bar



Detailed technical data

Features		
Functional principle	Photoelectric proximity sensor	
Functional principle detail	Energetic	
Sensing range		
Sensing range min.	2 mm	
Sensing range max.	300 mm	
Reference object	Object with 90% remission factor (complies with standard white according to DIN 5033)	
Recommended sensing range for the best per- formance	2 mm 45 mm	
Emitted beam		
Light source	LED	
Type of light	Infrared light	
Shape of light spot	Point-shaped	
Light spot size (distance)	27 mm x 29 mm (45 mm)	
Maximum dispersion of the emitted beam around the standardized transmission axis (squint angle)	< +/- 4° (at Ta = +23 °C)	
Key LED figures		
LED risk group marking	Free group	
Wave length	850 nm	
Average service life	100,000 h at T _a = +25 °C	
Number of beams	4	
Beam separation	145 mm	
Distance from 1st beam to leading edge of housing (including end cap)	145 mm	
Smallest detectable object (MDO) typ.		
	145 mm (Dependent on distance between beams)	
Adjustment	_	
Indication		
LED green	Operating indicator Static on: power on Flashing: IO-Link mode	

MULTITASK PHOTOELECTRIC SENSORS

LED yellow	Status of received light beam Static on: object present Static off: object not present		
Special features	Type with T-slot		
Special applications	Detecting flat objects, Detecting perforated objects, Detecting objects with position tolerances Detecting uneven, shiny objects		
Electronics			
Supply voltage U _B	10 V DC 30 V DC		
Ripple	≤ 5 V _{pp}		
Usage category	DC-12 (According to EN 60947-5-2) DC-13 (According to EN 60947-5-2)		
Current consumption	17 mA, without load. At U_B = 24 V		
Protection class	III		
Digital output			
Number	2 (Complementary)		
Туре	PNP		
Switching mode	Light switching		
Signal voltage PNP HIGH/LOW	Approx. U _B -2.5 V / 0 V		
Signal voltage NPN HIGH/LOW	/ Approx. $U_B / < 2.5 V$		
Output current I _{max.}	≤ 100 mA		
Circuit protection outputs	Reverse polarity protected Overcurrent protected Short-circuit protected		
Response time	\leq 1 ms ¹⁾		
Repeatability (response time)	1 ms		
Switching frequency	500 Hz ²⁾		
Pin/Wire assignment			
- 1	Not connected		
BN 2	+ (L+)		
ВК 3	Q1		
WH 4	Q ₂		
BU 5	- (M)		
- 6	Not connected		
Function of pin 4/black (BK)	Digital output, light switching, object present \rightarrow output LOW		
Function of pin 3/black (BK)	Digital output, light switching, object present \rightarrow output HIGH		

 $^{\mbox{1})}$ Signal transit time with resistive load.

²⁾ With light/dark ratio 1:1.

Mechanics

Dimensions (W x H x D)	725 mm x 20.3 mm x 17 mm ¹⁾
Connection	Cable with connector RJ12, 6-pin ²⁾
Connection detail	

 $^{(1)}$ W = length of Roller Sensor Bar (in the installed state).

²⁾ Due to the manufacturing process, the cable can be a little longer.

MULTITASK PHOTOELECTRIC SENSORS

Deep freeze property	Do not bend below 0 °C
Deep-freeze property	
Conductor size	0.13 mm ²
Cable diameter	Ø 3.6 mm
Length of cable (L)	2,000 mm ²⁾
Material	
Housing	Metal, Aluminum (anodised)
Front screen	Plastic, PMMA
Cable	Plastic, PVC
Male connector	Plastic, polycarbonate
Weight	Approx. 263.1 g
Mounting system type	None

 $^{(1)}$ W = length of Roller Sensor Bar (in the installed state).

²⁾ Due to the manufacturing process, the cable can be a little longer.

Ambient data

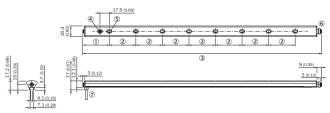
Enclosure rating	IP67 (EN 60529)
Ambient operating temperature	-40 °C +60 °C
Ambient temperature, storage	-40 °C +75 °C
Shock resistance	30 g, 11 ms (3 positive and 3 negative shocks along X, Y, Z axes, 18 total shocks (EN60068-2-27))
Vibration resistance	10 Hz 55 Hz (Amplitude 1 mm, 3 x 30 min (EN60068-2-6))
Air humidity	$15\ \%$ $95\ \%$, relative humidity (no condensation), as per IEC 60947-5-2
Electromagnetic compatibility (EMC)	EN 60947-5-2
UL File No.	NRKH.E189383 & NRKH7.E189383

Classifications

ECLASS 5.0	27270904
ECLASS 5.0	21210304
ECLASS 5.1.4	27270904
ECLASS 6.0	27270904
ECLASS 6.2	27270904
ECLASS 7.0	27270904
ECLASS 8.0	27270904
ECLASS 8.1	27270904
ECLASS 9.0	27270904
ECLASS 10.0	27270904
ECLASS 11.0	27270904
ECLASS 12.0	27270903
ETIM 5.0	EC002719
ETIM 6.0	EC002719
ETIM 7.0	EC002719
ETIM 8.0	EC002719
UNSPSC 16.0901	39121528

MULTITASK PHOTOELECTRIC SENSORS

Dimensional drawing (Dimensions in mm (inch))



- ① Distance from 1st beam to leading edge of housing (including end cap)
- Beam separation
- ③ Length of Roller Sensor Bar (in the installed state)
- ④ Display and adjustment elements
- ⑤ First beam (number of beams varies depending on the variant)
- (6) Spring loaded end cap (for further information see the installation note)

⑦ Connection

Adjustments

Display and adjustment elements



Installation note



(6) Range of motion of the spring loaded end cap (up to 5 mm of compression in uninstalled state)

Connection type

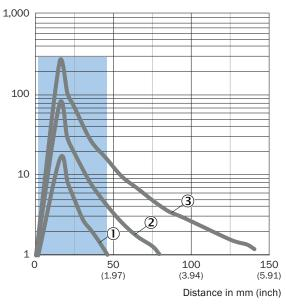
Cable with male connector RJ12



MULTITASK PHOTOELECTRIC SENSORS

Characteristic curve

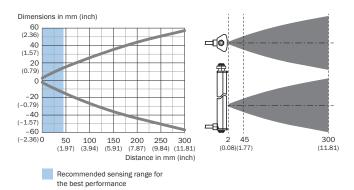
Operating reserve



Recommended sensing range for the best performance

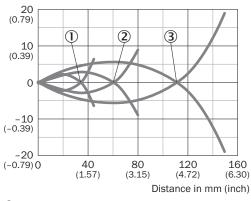
- ① Black object, 6% remission factor
- ② Gray object, 18% remission factor
- ③ White object, 90% remission factor

Light spot size



MULTITASK PHOTOELECTRIC SENSORS





① Black object, 6% remission factor

② Gray object, 18% remission factor

③ White object, 90% remission factor

Recommended accessories

Other models and accessories -> www.sick.com/Roller_Sensor_Bar

	Brief description	Туре	Part no.
Mounting brackets and plates			
0	8 mm round adapter bracket with adhesive back	BEF-AP-RSBADHA	2127765
	Adapter bracket with adhesive back	BEF-AP-RSBADHB	2127766
	Adapter bracket to snap between hex sections	BEF-AP-RSBCON	2127768
SolutionSolutionSolutionSolutionSolutionSolutionSolutionSolutionSolutionSolutionSolutionSolutionSolutionSolutionSolutionSolutionSolutionSolutionSolutionSolutionSolutionSolutionSolutionSolutionSolutionSolutionSolutionSolutionSolutionSolutionSolutionSolutionSolutionSolutionSolutionSolutionSolutionSolutionSolutionSolutionSolutionSolutionSolutionSolutionSolutionSolutionSolutionSolutionSolutionSolutionSolutionSolutionSolutionSolutionSolutionSolutionSolutionSolutionSolutionSolutionSolutionSolutionSolutionSolutionSolutionSolutionSolutionSolutionSolutionSolutionSolutionSolutionSolutionSolutionSolutionSolutionSolutionSolutionSolutionSolutionSolutionSolutionSolutionSolutionSolutionSolutionSolutionSolutionSolutionSolutionSolutionSolutionSolutionSolutionSolutionSolutionSolutionSolutionSolutionSolutionSolutionSolutionSolutionSolutionSolutionSolutionSolutionSolutionSolutionSolutionSolutionSolutionSolutionSolutionSolutionSolutionSolutionSolutionSolutionSolution<l< td=""><td>Hex adapter bracket</td><td>BEF-AP-RSBHEX</td><td>2127767</td></l<>	Hex adapter bracket	BEF-AP-RSBHEX	2127767
	BEF-AP-RSBADHA, BEF-AP-RSBADHB, BEF-AP-RSBCON, BEF-AP-RSBHEX	BEF-AP-RSBKIT	2127759

SICK AT A GLANCE

SICK is one of the leading manufacturers of intelligent sensors and sensor solutions for industrial applications. A unique range of products and services creates the perfect basis for controlling processes securely and efficiently, protecting individuals from accidents and preventing damage to the environment.

We have extensive experience in a wide range of industries and understand their processes and requirements. With intelligent sensors, we can deliver exactly what our customers need. In application centers in Europe, Asia and North America, system solutions are tested and optimized in accordance with customer specifications. All this makes us a reliable supplier and development partner.

Comprehensive services complete our offering: SICK LifeTime Services provide support throughout the machine life cycle and ensure safety and productivity.

For us, that is "Sensor Intelligence."

WORLDWIDE PRESENCE:

Contacts and other locations -www.sick.com



Online data sheet

