

# RSB1-1200G150150PPAGZZZP0B

Roller Sensor Bar

**MULTITASK PHOTOELECTRIC SENSORS** 



# RSB1-1200G150150PPAGZZZP0B | Roller Sensor Bar

MULTITASK PHOTOELECTRIC SENSORS



Illustration may differ

# Ordering information

Туре	Part no.
RSB1-1200G150150PPAGZZZP0B	1133155

Included in delivery: BEF-AP-RSBHEX (1)

Other models and accessories → www.sick.com/Roller\_Sensor\_Bar









# Detailed technical data

#### **Features**

reatures			
Functional principle	Photoelectric proximity sensor		
Functional principle detail	Energetic		
Sensing range			
Sensing range min.	2 mm		
Sensing range max.	300 mm		
Reference object	Object with 90% remission factor (complies with standard white according to DIN 5033)		
Recommended sensing range for the best per- formance	2 mm 45 mm		
Emitted beam			
Light source	LED		
Type of light	Infrared light		
Shape of light spot	Point-shaped		
Light spot size (distance)	27 mm x 29 mm (45 mm)		
Maximum dispersion of the emitted beam around the standardized transmission axis (squint angle)	< +/- 4° (at Ta = +23 °C)		
Key LED figures			
LED risk group marking	Free group		
Wave length	850 nm		
Average service life	100,000 h at T <sub>a</sub> = +25 °C		
Number of beams	7		
Beam separation	150 mm		
Distance from 1st beam to leading edge of housing (including end cap)	150 mm		
Smallest detectable object (MDO) typ.			
	150 mm (Dependent on distance between beams)		
Adjustment			
None	-		
Indication			
LED green	Operating indicator Static on: power on		
LED vellow	Status of received light beam		

	Static on: object present Static off: object not present
Special applications	Detecting flat objects, Detecting perforated objects, Detecting objects with position tolerances, Detecting uneven, shiny objects

# Electronics

Supply voltage $\mathbf{U}_{\mathrm{B}}$	10 V DC 30 V DC	
Ripple	≤ 5 V <sub>pp</sub>	
Usage category	DC-12 (According to EN 60947-5-2) DC-13 (According to EN 60947-5-2)	
Current consumption	32 mA, without load. At $U_B$ = 24 V	
Protection class	III	
Digital output		
Number	1	
Туре	PNP	
Switching mode	Light switching	
Signal voltage PNP HIGH/LOW	Approx. U <sub>B</sub> -2.5 V / 0 V	
Output current I <sub>max.</sub>	≤ 100 mA	
Circuit protection outputs	Reverse polarity protected Overcurrent protected Short-circuit protected	
Response time	≤ 1 ms <sup>1)</sup>	
Repeatability (response time)	1 ms	
Switching frequency	500 Hz <sup>2)</sup>	
Pin/Wire assignment		
-1	Not connected	
BN 2	+ (L+)	
BK 3	$Q_1$	
WH 4	$Q_2$	
BU 5	- (M)	
- 6	Not connected	
Function of pin 4/black (BK)	Digital output, light switching, object present → output HIGH	
Function of pin 3/black (BK)	Digital output, light switching, object present → output HIGH	

<sup>1)</sup> Signal transit time with resistive load.

## Mechanics

Dimensions (W x H x D)	1,200 mm x 20.3 mm x 17 mm <sup>1)</sup>
Connection	Cable with connector RJ12, 6-pin <sup>2)</sup>
Connection detail	
Deep-freeze property	Do not bend below 0 °C
Conductor size	0.13 mm <sup>2</sup>
Cable diameter	Ø 3.6 mm

 $<sup>^{1)}</sup>$  W = length of Roller Sensor Bar (in the installed state).

<sup>2)</sup> With light/dark ratio 1:1.

 $<sup>^{\</sup>rm 2)}$  Due to the manufacturing process, the cable can be a little longer.

Length of cable (L)	2,000 mm <sup>2)</sup>
Material	
Housing	Metal, Aluminum (anodised)
Front screen	Plastic, PMMA
Cable	Plastic, PVC
Male connector	Plastic, polycarbonate
Weight	Approx. 435.2 g
Mounting system type	BEF-AP-RSBHEX, Hex adapter bracket

 $<sup>^{1)}</sup>$  W = length of Roller Sensor Bar (in the installed state).

# Ambient data

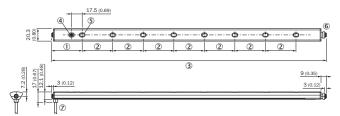
Enclosure rating	IP67 (EN 60529)
Ambient operating temperature	-40 °C +60 °C
Ambient temperature, storage	-40 °C +75 °C
Shock resistance	30 g, 11 ms (3 positive and 3 negative shocks along X, Y, Z axes, 18 total shocks (EN60068-2-27))
Vibration resistance	10 Hz 55 Hz (Amplitude 1 mm, 3 x 30 min (EN60068-2-6))
Air humidity	$15\ \% \dots 95\ \%$ , relative humidity (no condensation), as per IEC 60947-5-2
Electromagnetic compatibility (EMC)	EN 60947-5-2
UL File No.	NRKH.E189383 & NRKH7.E189383

## Classifications

ECLASS 5.0	27270904
ECLASS 5.1.4	27270904
ECLASS 6.0	27270904
ECLASS 6.2	27270904
ECLASS 7.0	27270904
ECLASS 8.0	27270904
ECLASS 8.1	27270904
ECLASS 9.0	27270904
ECLASS 10.0	27270904
ECLASS 11.0	27270904
ECLASS 12.0	27270903
ETIM 5.0	EC002719
ETIM 6.0	EC002719
ETIM 7.0	EC002719
ETIM 8.0	EC002719
UNSPSC 16.0901	39121528

<sup>&</sup>lt;sup>2)</sup> Due to the manufacturing process, the cable can be a little longer.

# Dimensional drawing (Dimensions in mm (inch))



- ① Distance from 1st beam to leading edge of housing (including end cap)
- ② Beam separation
- ③ Length of Roller Sensor Bar (in the installed state)
- 4 Display and adjustment elements
- ⑤ First beam (number of beams varies depending on the variant)
- ⑤ Spring loaded end cap (for further information see the installation note)
- 7 Connection

## Adjustments

Display and adjustment elements



- ① LED green
- ② LED yellow

## Installation note



(a) Range of motion of the spring loaded end cap (up to 5 mm of compression in uninstalled state)

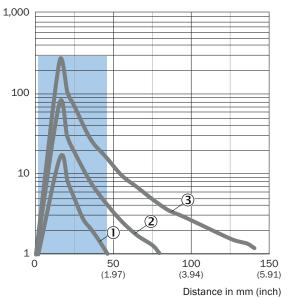
## Connection type

Cable with male connector RJ12



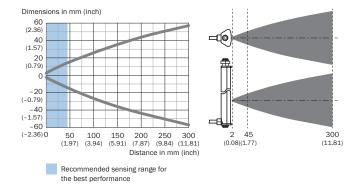
#### Characteristic curve

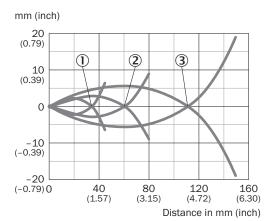




- Recommended sensing range for the best performance
- ① Black object, 6% remission factor
- ② Gray object, 18% remission factor
- 3 White object, 90% remission factor

# Light spot size





- ① Black object, 6% remission factor
- ② Gray object, 18% remission factor
- 3 White object, 90% remission factor

## Recommended accessories

Other models and accessories → www.sick.com/Roller\_Sensor\_Bar

	Brief description	Туре	Part no.
Mounting brackets and plates			
	8 mm round adapter bracket with adhesive back	BEF-AP-RSBADHA	2127765
00	Adapter bracket with adhesive back	BEF-AP-RSBADHB	2127766
8 8	Adapter bracket to snap between hex sections	BEF-AP-RSBCON	2127768
	Hex adapter bracket	BEF-AP-RSBHEX	2127767
	BEF-AP-RSBADHA, BEF-AP-RSBADHB, BEF-AP-RSBCON, BEF-AP-RSBHEX	BEF-AP-RSBKIT	2127759

# SICK AT A GLANCE

SICK is one of the leading manufacturers of intelligent sensors and sensor solutions for industrial applications. A unique range of products and services creates the perfect basis for controlling processes securely and efficiently, protecting individuals from accidents and preventing damage to the environment.

We have extensive experience in a wide range of industries and understand their processes and requirements. With intelligent sensors, we can deliver exactly what our customers need. In application centers in Europe, Asia and North America, system solutions are tested and optimized in accordance with customer specifications. All this makes us a reliable supplier and development partner.

Comprehensive services complete our offering: SICK LifeTime Services provide support throughout the machine life cycle and ensure safety and productivity.

For us, that is "Sensor Intelligence."

# **WORLDWIDE PRESENCE:**

Contacts and other locations -www.sick.com

