

SICK Sensor Intelligence.

**SWITCHING AUTOMATION LIGHT GRIDS** 

SWITCHING AUTOMATION LIGHT GRIDS



#### Ordering information

Туре	Part no.
SGS4-F140P7PS1W00	1045014
30341 1401 1131 000	1043014

Other models and accessories -> www.sick.com/SLG



# CE

#### Detailed technical data

#### Features

Sensor principle	Sender/receiver
Minimum detectable object (MDO)	Parallel beam, 45 mm
Beam separation	40 mm
Optical light exit	Flat
Number of beams	36
Detection height	1,400 mm
Parameterization	None
Cross beam/parallel beam	Parallel beam active
Output 1	Output 1 active, if light beam interrupted
Muting function	Muting function deactivated
Automatic teach	Automatic teach inactive
Alignment aid	Without alignment aid

#### Mechanics/electronics

Light source	Infrared light
Wave length	950 nm
Supply voltage V <sub>s</sub>	DC24 V, ± 20 %
Power consumption receiver	≤ 70 mA
Ripple	< 5 V <sub>pp</sub>
Output current I <sub>max.</sub>	100 mA
Output load, capacitive	100 nF
Output load, Inductive	1H
Initialization time	1s
Switching output	PNP
Inputs	Teach-in input (receiver)

 $^{\mbox{\sc 1})}$  Operating in outdoor condition only with a external protection housing.

SWITCHING AUTOMATION LIGHT GRIDS

	Test input (sender) HIGH = 10 V 30 V / LOW = < 5 V
Dimensions (W x H x D)	25 mm x 1,472.4 mm x 8.2 mm
Connection type	Cable with M8 male connector, 4-pin
Housing material	РММА
Indication	LED
Synchronization	Optical
Enclosure rating	IP65 1)
Circuit protection	U <sub>V</sub> connections, reverse polarity protected Output Q short-circuit protected Interference pulse suppression
Protection class	III
Weight	180 g
Pulse frequency	500 kHz
Aluminum stabilizer	Without stabilizer

 $^{\left( 1\right) }$  Operating in outdoor condition only with a external protection housing.

#### Performance

Maximum range	10 m <sup>1)</sup>
Minimum range	Parallel beam: $\geq$ 0 m <sup>2)</sup>
Operating range	7 m
Response time	Parallel beam, 19 ms

 $^{1)}\,\mathrm{No}$  reserve for environmental issue and deterioration of the diode.

<sup>2)</sup> Aperture  $\pm$  10°.

#### Ambient data

Shock resistance	10 g / DIN EN 60068-2-29 / 16 ms
Vibration resistance	5 g, 10 Hz 55 Hz (IEC 68-2-6)
EMC	EN 60947-5-2
Ambient light immunity	Direct: 100,000 lx <sup>1)</sup> Indirect: 150,000 lx
Ambient operating temperature	-25 °C +55 °C
Ambient temperature, storage	-25 °C +70 °C

<sup>1)</sup> Sunlight.

#### Classifications

ECLASS 5.0	27270910
ECLASS 5.1.4	27270910
ECLASS 6.0	27270910
ECLASS 6.2	27270910
ECLASS 7.0	27270910
ECLASS 8.0	27270910
ECLASS 8.1	27270910
ECLASS 9.0	27270910

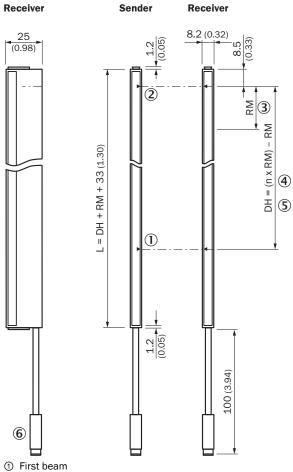
SWITCHING AUTOMATION LIGHT GRIDS

ECLASS 10.0	27270910
ECLASS 11.0	27270910
ECLASS 12.0	27270910
ETIM 5.0	EC002549
ETIM 6.0	EC002549
ETIM 7.0	EC002549
ETIM 8.0	EC002549
UNSPSC 16.0901	39121528

#### Dimensional drawing (Dimensions in mm (inch))

Sxx-Fxxxxxx1xxx

#### Flat, without stabilizer




- ② Last beam
- ③ Beam separation (RM)
- ④ Number of beams (n) ⑤ Detection height (DH)
- 6 Connection

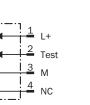
SWITCHING AUTOMATION LIGHT GRIDS

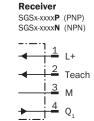
#### Connection type and diagram

Connection type and diagram



Sender





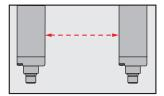




#### Concept of operation

Specific features


#### **Optical synchronization**



The light grid communicates via the light beams. A cable is not necessary for the optical synchronization.

#### **Functional principle**

Slim & Flat



Slim model = light emission on narrow side
 Flat model = light emission on broad side

SWITCHING AUTOMATION LIGHT GRIDS

#### **Recommended accessories**

Other models and accessories → www.sick.com/SLG

	Brief description	Туре	Part no.	
Mounting bra	Mounting brackets and plates			
DÖCC	Mounting bracket for light grids from a detection height of 600 mm (with slot, recom- mended for compensation of material extension caused by temperature), mounting po- sition: front, 2x BEF-SLG1, 2x BEF-SLG2	BEF-SLG-SET1	2055427	
Others				
N.	<ul> <li>Connection type head A: Female connector, M8, 4-pin, straight, A-coded</li> <li>Connection type head B: Flying leads</li> <li>Signal type: Sensor/actuator cable</li> <li>Cable: 2 m, 4-wire, PVC</li> <li>Description: Sensor/actuator cable, unshielded</li> <li>Application: Zones with chemicals</li> </ul>	YF8U14- 020VA3XLEAX	2095888	

# SICK AT A GLANCE

SICK is one of the leading manufacturers of intelligent sensors and sensor solutions for industrial applications. A unique range of products and services creates the perfect basis for controlling processes securely and efficiently, protecting individuals from accidents and preventing damage to the environment.

We have extensive experience in a wide range of industries and understand their processes and requirements. With intelligent sensors, we can deliver exactly what our customers need. In application centers in Europe, Asia and North America, system solutions are tested and optimized in accordance with customer specifications. All this makes us a reliable supplier and development partner.

Comprehensive services complete our offering: SICK LifeTime Services provide support throughout the machine life cycle and ensure safety and productivity.

For us, that is "Sensor Intelligence."

## WORLDWIDE PRESENCE:

Contacts and other locations -www.sick.com



Online data sheet

