

Key features



Innovative

- Piezo technology
- Very low power consumption
- High precision

Versatile

- When combined with pressure sensor and control electronics it can be used as a proportional pressure regulator
- When combined with a flow sensor and control electronics it can be used as a proportional flow control valve

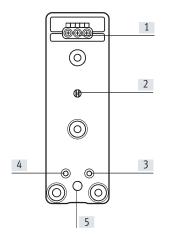
Reliable

- No self-heating
- Long service life
- Easy to mount
- Can be mounted on a terminal strip
- Small installation space
 - Light weight

Key features

Mode of operation

Description



- Electrical connection [1]
- [2] Port for pressure sensor
- [3] Port 1 (pressure supply port)
- Port 3 (exhaust port) [4]
- Port 2 (working port) [5]

The VEMP is a proportional 3/3-way valve in which a split piezo actuator (piezo actuator 1 and 2) is controlled electrically. The valve also has a connection for a pressure sensor.

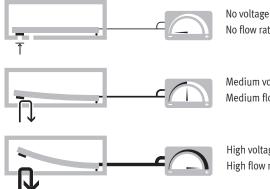
When combined with a pressure sensor and control electronics, the 3/3-way proportional valve can be used as a proportional pressure regulator.

Alternatively, the flow can also be controlled using a closed loop circuit by integrating a flow sensor in the output line (operation as 2/2-way valve).

In the normal position, the valve is closed. The working and pressure sensor ports are connected and always open, regardless of the switching status.

The two piezo actuators can only be actuated separately; if they are activated simultaneously, safe and reliable operation cannot be ensured.

Control response



No flow rate

Medium voltage Medium flow rate



The piezo actuators are actuated using variable voltage to give proportional control.

This allows either the pressure or flow rate to be controlled, depending on the design.

The pressure or flow behaviour is controlled by integrating a sensor in the output line of the closed-loop control circuit.

The piezo valve VEMP exhibits the typical hysteresis behaviour of a proportional valve. Linear behaviour can be achieved by combining control electronics with a flow sensor.

Operation as a proportional 3/3-way valve









Pressurisation, piezo actuator 1

Pressurisation, piezo actuator 2

Pressure build-up

Maintaining pressure

Reducing pressure

The piezo actuators installed in the valve VEMP proportionally regulate both the pressure and flow rate for pressurisation and ensure proportional exhausting.

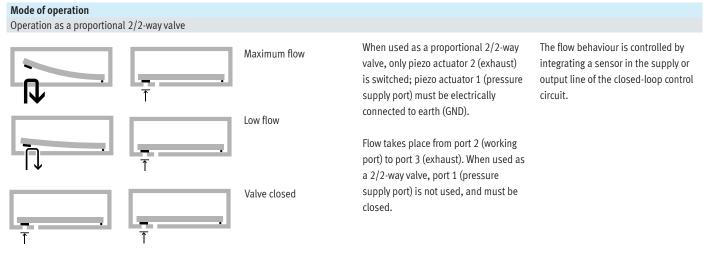
Pressurisation:

During pressurisation, piezo actuator 1 opens, enabling flow from port 1 (pressure supply port) to port 2 (working port). At the same time, piezo actuator 2 closes port 3 (exhaust).

Exhausting:

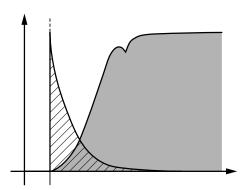
During exhausting, piezo actuator 2 opens, enabling flow from port 2 (working port) to port 3 (exhaust). At the same time, piezo actuator 1 closes port 1 (pressure supply port).

Key features



Exhausting, piezo actuator 2 Exhausting, piezo actuator 1

Low energy consumption

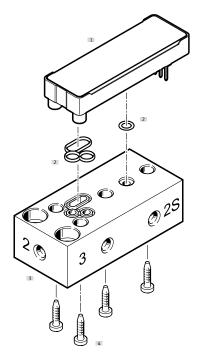


Compared with solenoid valves, proportional valves with piezo technology require virtually no energy to maintain an active state thanks to their capacitive principle. The piezo valve operates like a capacitor: it needs current only at the start in order to charge the piezoceramics.

No further energy is needed to maintain its state. The valves therefore generate no heat. They consume up to 95% less energy than solenoid valves, which permanently require an electrical current

Peripherals overview

Example: VEMP with sub-base



Desig	Designation				
[1]	Piezo valve VEMP	14			
[2]	Assortment of seals	14			
[3]	Sub-base	14			
[4]	Screw set	14			

Product range overview

Function	Description		Nominal width	Flow rate	Operating pressure	Operating vo	ltage
				[l/min]	[bar]	0 310 V	0 250 V
Sub-base valve		3/3-way valve, normally closed, monosta	ble				
		Flange	1.3 mm	19/20	0 1.1	-	
		3/3-way valve, normally closed, monosta	ble				
	N.	Flange	1.3 mm	28/30	0 1.7		-
		3/3-way valve, normally closed, monosta	ble				
		Flange	1.6 mm	18/19	0 0.7		-
		3/3-way valve, normally closed, monosta	ble				
		Flange	1.6 mm	28/27	0 1.1	•	-

Type codes

001	Series
VEMP	Piezo valve
002	Directional control valve type
В	Sub-base valve
003	Design principle
S	Bending actuator
004	Valve function
3	3/3-way valve, normally closed
005	Nominal width [mm]
1.3	1.3
1.6	1.6

006	Pressure range [bar]	
D5	00.5	
D7	01	
D19	01.7	
007	Pneumatic connection	
F	Flange/sub-base	
008	Nominal operating voltage	
22	250 V DC	
22 28	250 V DC 310 V DC	
28	310 V DC	
28	310 V DC Electrical connection	
28 009 T1	310 V DC Electrical connection Pin	

Data sheet

- 🚺 Flow rate 19 ... 29 l/min
- **L** Voltage 0 ... 250 V DC 0 ... 310 V DC
- 📥 -
 - Operating pressure 0 ... 1.7 bar



General technical data

Scherat technicat data					
		VEMP-BS-3-13-D7	VEMP-BS-3-13-D19	VEMP-BS-3-16-D5	VEMP-BS-3-16-D7
Valve function		3/3-way valve, monostable	3/3-way valve or 2/2-way valve, monostable	3/3-way valve, monostable	3/3-way valve, monostable
Normal position		Closed			
Standard nominal flow rate $1 \rightarrow 2$	[l/min]	19	28	18	27
Standard nominal flow rate $2 \rightarrow 3$	[l/min]	20	29	19	28
Dimensions W x L x H	[mm]	17.2 x 52.1 x 7.2			
Nominal width	[mm]	1.3	1.3	1.6	1.6
Grid dimension	[mm]	17.2			
Pneumatic connection 1, 2, 3		Flange			
Actuation type		Electrical			
Type of mounting		On manifold rail			
Mounting position		Any			
Flow direction		$1 \rightarrow 2$ and $2 \rightarrow 3$			
Product weight	[g]	8			
Special characteristics		Oxygen-compatible to DIN EN	1797		

Electrical data

		VEMP-BS-3-13-D7	VEMP-BS-3-13-D19	VEMP-BS-3-16-D5	VEMP-BS-3-16-D7
Nominal operating voltage	[V DC]	250	310	310	310
Operating voltage range	[V DC]	0 250	0 310	0 310	0 310
Max. electrical power consumption	[mW]	1			·
Max. current consumption	[mA]	5	÷		
Max. switching frequency	[Hz]	5	÷		
Degree of protection		Depending on the manifold block			

1) If the charging current of 5 mA is exceeded, there is the risk of an ignition hazard for the piezo actuators both in an oxygen-enriched environment and in air.

Data sheet

Operating and environmental conditions

		VEMP-BS-3-13-D7	VEMP-BS-3-13-D19	VEMP-BS-3-16-D5	VEMP-BS-3-16-D7		
Operating pressure	[bar]	0 1.1	0 1.7	0 0.7	0 1.1		
Nominal operating pressure	[bar]	1	1.7	0.5	1		
Operating medium		Inert gases Air Oxygen (oxygen applications to IEC 60601-1 only on request) Nitrogen					
Note on the operating/pilot medium		Operation with lubricated medium not possible					
Air quality	[µm]	≤ 5					
Ambient temperature	[°C]	-20 70	-20 70				
		0 50 in operation as 2/2-way valve					
Temperature of medium	[°C]	-2060					
		0 50 in operation as 2/	2-way valve				
Corrosion resistance class CRC		21)					

1) More information: www.festo.com/x/topic/kbk

Safety characteristics

CE marking (see declaration of conformity)	To EU Low Voltage Directive ¹⁾		
Shock resistance	Shock test with severity level 2, to EN 60068-2-27		
Vibration resistance	Transport application test with severity level 2, to EN 60068-2-6		

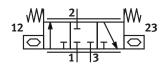
1) More information: www.festo.com/catalogue/... \rightarrow Support/Downloads.

Materials

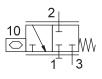
Seals	EPDM
Housing	Reinforced PA
Cover	Reinforced PA
Note on materials	RoHS-compliant

Design

Circuit symbol



• 3/3-way valve, normally closed



• 2/2-way valve, normally closed

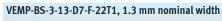
Note on risk assessment when used in medical equipment

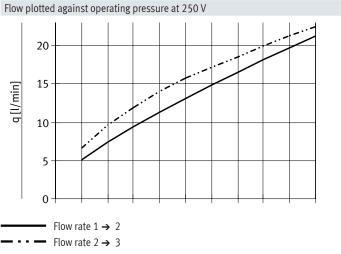
The product has no redundancy and no error detection. Malfunctions must

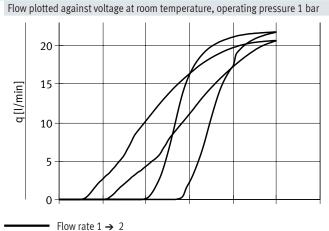
be detected by measures in the customer product if required.

Pin alloca	Pin allocation						
		Pin	Function				
		1	GND				
	2	2	Pressurising				
		3	Exhausting				
3							
	•						

Data sheet

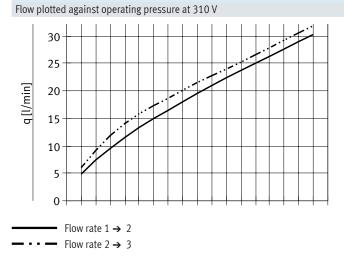




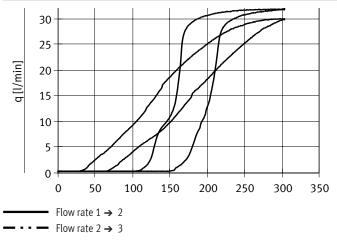


••• Flow rate $2 \rightarrow 3$

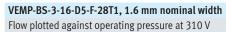
VEMP-BS-3-13-D19-F-28T1, 1.3 mm nominal width

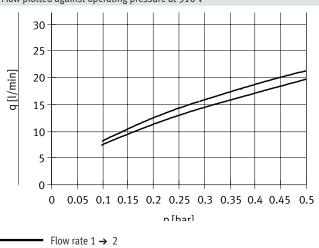


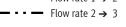
Flow plotted against voltage at room temperature, operating pressure 1.7 bar

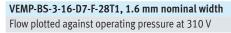


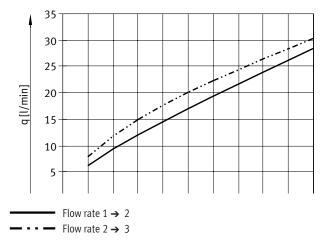
Data sheet

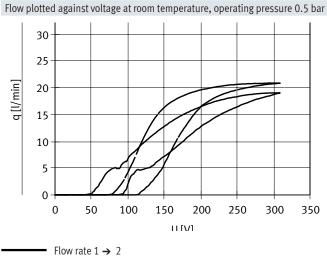


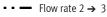




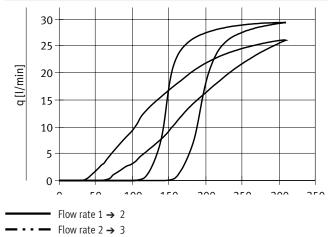




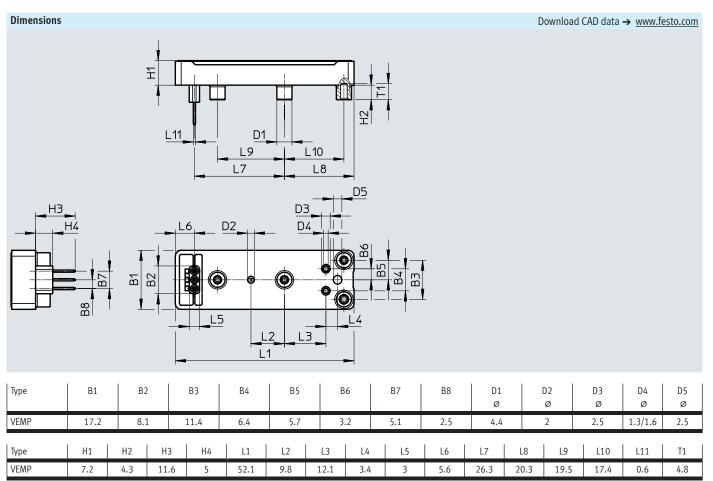




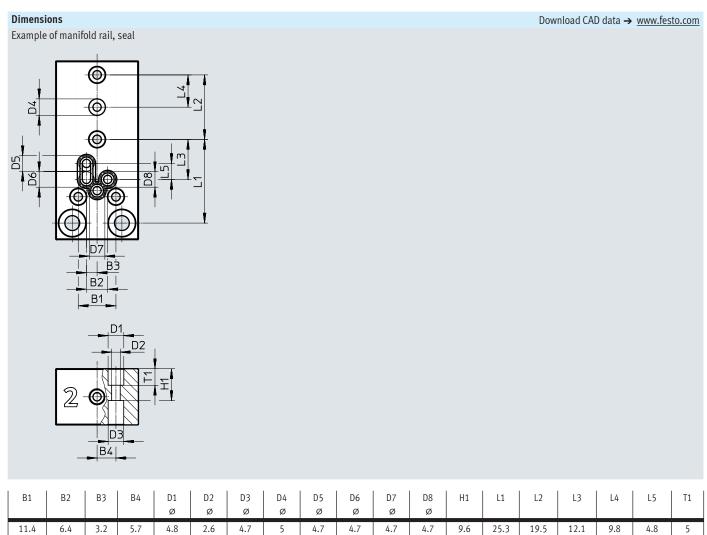




Data sheet



Data sheet



Accessories

Ordering data					
-	Description	Nominal width [mm]	Operating pressure [bar]	Part no.	Туре
Sub-base valve		-		-	
	3/3-way valve (piezo valve), monostable,	1.3	01.1	8064292	VEMP-BS-3-13-D7-F-22T1
	normally closed			8064293	VEMP-BS-3-13-D7-F-22T1-P30
			01.7	8065734	VEMP-BS-3-13-D19-F-28T1
				8065735	VEMP-BS-3-13-D19-F-28T1-P30
al -		1.6	00.7	8065738	VEMP-BS-3-16-D5-F-28T1
				8065739	VEMP-BS-3-16-D5-F-28T1-P30
			01.1	8064294	VEMP-BS-3-16-D7-F-28T1
				8064295	VEMP-BS-3-16-D7-F-28T1-P30
Sub-base				8068637	
	For 3/3-way valve, with 4 pneumatic connections M5 (pressure supply port, exhaust, working port, sensor connection). The sensor connection is connected to the working port.				VABS-P12-S-M5-P3
Assortment of seals					
6°	For 30 valves, comprising seal (30 units) and O	8065525	VABD-P12-S-P30		
Screw set					
One One One One	120 screws for 30 valves (4 screws per valve VEMP)				VAME-P12-MK